COVER SHEET

																												1	8	0	3
	1																1					S	EC	Reg	ist	rati	ion	Nu	mb	er	
В	S	-	С	В	N		C	0	R	P	0	R	A	T	I	0	N														
N	D		S	U	В	S	I	D	I	A	R	I	E	S																	
(Company's Full Name)																															
В	S	-	С	В	N		В	R	0	A	D	С	A	S	Т			С	E	N	Т	E	R								
G	T			E	S	G	U	E	R	R	A		A	V	E			С	0	R	N	E	R								
0			I	G	N	Α	С	I	A		S	Т			D	I	L	I	M	A	N										
U	Е	Z	0	N		С	I	Т	Y																						
Enrique I. Quiason (Control Property Control Property Co																															
)) 	on1	tact	: Pe	rso	nj														(Co	mp	any	7 T (elej	onc 	one .	Nui	nbe	erj
													1	7	-	A															5
nth	!	Do	ay										An	ınu	al R	lepo	ort										Mo	onth	1	D	ay
Fisc	cal Y	/ea	r)										(I	For	m T	ур	e)														
																														ری	
									(Sec	con	dar	v Li	icer	ıse	Tvi	ne.	If A	ppl	ical	ble)										
													<i>,</i> –			- 71	, ,		PP-												
nt. l	Rea	uir	ing	this	s Do	oc.															Am	end	ded	Ar	ticl	es l	Nın	mbe	er/S	Sect	ior
	1		0																										•		
5	,97	5																			P						J1 L	011	UW	mg.	3
al I	Vo.	of S	toc	kho	olde	ers																				1		F	ore	ign	
								 Тс	 be	ac	con	npli	 sh <i>e</i>	 ed h	 v S	EC.	 Per	sor	 mel	l co	nce	 rn <i>e</i>	 ed								
							1 1					Ρ.		, ca 2	,, ,			001													
		File	ı Nı	ıml	her				,					10	ווי																
		1.110	. IN	uiiil	Jei									щ	U																
		Doo	cum	ient	t ID		<u> </u>						(Cas	hier	ſ															
				M F																											
]	N B G G O U U	B S G T O . U E pt. Requestions and the second sec	B S - G T . O . U E Z pt. Require 5,975 tal No. of S	B S - C G T . U E Z O Entropy The property of the second	N D S U B S - C B G T . E O . I G U E Z O N Enrique (Control 2 3 1 onth Day Fiscal Year)	B S - C B N G T . E S O . I G N U E Z O N Enrique I (Contact 2 3 1 onth Day Fiscal Year)	B S - C B N G T . E S G O . I G N A U E Z O N C Enrique I. Q (Contact Personal Section of Stockholders) pt. Requiring this Doc.	N	N	N D S U B S I D I	N	N D S U B S I D I A R	N D S U B S I D I A R I	N	N	N	N	N D S U B S I D I A R I E S	N D S U B S I D I A R I E S	N	N	N	B S - C B N C O R P O R A T I O N	B S - C B N C O R P O R A T I O N	B S - C B N	B S - C B N C O R P O R A T I O N	B S - C B N	B S - C B N	SEC Registration Nu	SEC Registration Numb S	SEC Registration Number SEC Registration

SECURITIES AND EXCHANGE COMMISSION SEC FORM 17-A

ANNUAL REPORT PURSUANT TO SECTION 17 OF THE SECURITIES REGULATION CODE AND SECTION 141 OF THE CORPORATION CODE OF THE PHILIPPINES

1.	For the fiscal year ended: <u>December 31, 2021</u>							
2.	SEC Identification Number: <u>1803</u>	3. BIR Tax Identification No.: <u>000-406-761-000</u>						
4.	Exact name of issuer as specified in its charter:	ABS-CBN CORPORATION AND SUBSIDIARIES						
5.	Philippines Province, Country or other jurisdiction of incorporation or organization	6. (SEC Use Only) Industry Classification Code:						
7.	ABS-CBN Broadcasting Center, Sgt. Esguer Address of principal office	ra Avenue corner Mother Ignacia St. Quezon City 1100						
8.	(632) 8924-41-01 to 22 / (632) 3415-22-72 Issuer's telephone number, including area code							
9.	Not applicable Former name, former address, and former fisca	l year, if changed since last report.						
10.	Securities registered pursuant to Sections 8 and	1 12 of the SRC, or Sec. 4 and 8 of the RSA						
	<u>Title of Each Class</u> <u>N</u>	umber of Shares of Stock Issued						
	Common Stock, P1.00 par value Preferred Stock, P0.20 par value	875,676,529 shares 1,000,000,000 shares						
	Short-term & Long-term debt (current & non-c	eurrent) P20.27 billion						
11.	Are any or all of these securities listed on a Sto Yes [✓] No []	ock Exchange?						
	If yes, state the name of such stock exchange and the classes of securities listed therein:							
	Philippine Stock Exchange Common Shares	902,944,348 shares						
12.	Section 11 of the RSA and RSA Rule 11(a)-1 th	ed by Section 17 of the SRC and SRC Rule 17 thereunder of the nereunder, and Sections 26 and 141 of The Corporation Code (12) months (or for such shorter period that the registrant was						

ABS-CBN CORPORATION ANNUAL REPORT

PART I - BUSINESS AND GENERAL INFORMATION	4
1. Business Overview	4
1.1. Historical Background	4
1.2. Lines of Business	5
1.3. Significant Philippine Associates and Affiliates	10
1.4. Competition	10
1.5. Patents, Trademarks, Licenses, Franchises, Concessions and Royalty	12
1.6. Corporate Social Responsibility (CSR)	15
1.7. Principal Competitive Strengths of the Company	17
1.8. Key Strategies and Objectives	18
1.9. Transactions with Related Parties	18
1.10. Risks Relating to the Company	18
2. Properties	19
3. Legal Proceedings	19
PART II - SECURITIES OF THE REGISTRANT	21
1. Market Information	21
2. Holders	21
3. Dividends	23
4. Recent Sale of Unregistered or Exempt Securities	24
PART III - FINANCIAL INFORMATION	25
1. Management's Discussion and Analysis of Financial Condition and Results of Operation	ons 25
2. Financial Statements	26
3. Changes in and Disagreements with Accountants on Accounting and Financial Disclos	ure 26
PART IV - MANAGEMENT AND CERTAIN SECURITY HOLDERS	26
1. Directors and Executive Officers	26
	34
	36
4. Certain Relationships and Related Transactions	39
1.3. Significant Philippine Associates and Affiliates 1.4. Competition 1.5. Patents, Trademarks, Licenses, Franchises, Concessions and Royalty 1.6. Corporate Social Responsibility (CSR) 1.7. Principal Competitive Strengths of the Company 1.8. Key Strategies and Objectives 1.9. Transactions with Related Parties 1.10. Risks Relating to the Company 2. Properties 3. Legal Proceedings PART II - SECURITIES OF THE REGISTRANT 1. Market Information 2. Holders 3. Dividends 4. Recent Sale of Unregistered or Exempt Securities PART III - FINANCIAL INFORMATION 1. Management's Discussion and Analysis of Financial Condition and Results of Operations 2. Financial Statements 3. Changes in and Disagreements with Accountants on Accounting and Financial Disclosure PART IV - MANAGEMENT AND CERTAIN SECURITY HOLDERS 1. Directors and Executive Officers 2. Executive Compensation 3. Security Ownership of Certain Beneficial Owners and Management 4. Certain Relationships and Related Transactions PART V - CORPORATE GOVERNANCE PART VI - EXHIBITS AND SCHEDULES SIGNATURES	39
PART VI - EXHIBITS AND SCHEDULES	53
SIGNATURES	54
ANNEX A - MANAGEMENT'S DISCUSSION & ANALYSIS OF FINANCIAL	56
ANNEX B - FINANCIAL STATEMENTS & SUPPLEMENTARY SCHEDULES	68



PART I - BUSINESS AND GENERAL INFORMATION

1. Business Overview

1.1. Historical Background

ABS-CBN Corporation ("ABS-CBN" or the "Company") traces its roots to Bolinao Electronics Corporation (BEC), established in 1946 as an assembler of radio transmitting equipment. In 1952, BEC adopted the business name Alto Broadcasting System (ABS) and began setting up the country's first television broadcast in 1953. On September 24, 1956, Chronicle Broadcasting Network (CBN), owned by Don Eugenio Lopez Sr. of the Lopez family, was organized primarily for radio broadcasting. In 1957, Don Eugenio Lopez Sr. acquired ABS and on February 1, 1967, the operations of ABS and CBN were integrated and BEC changed its corporate name to ABS-CBN Broadcasting Corporation. On August 16, 2010, the Philippine Securities and Exchange Commission (SEC) approved the change of Company's corporate name to ABS-CBN Corporation. This change was meant to reflect the Company's diverse businesses interests.

ABS-CBN achieved many firsts since it started the television industry in the country in 1953. However, with the imposition of martial law in September 1972, ABS-CBN ceased operations as the government forcibly took control of the Company. ABS-CBN resumed commercial operations in 1986 after the People Power or EDSA revolution.

Recovery after fourteen (14) years of absence was difficult as resources were scarce. Nevertheless, through relentless effort, ABS-CBN recaptured leadership in the Philippine television and radio industries by 1988. During the 1990s and the early part of the new millennium, the Company expanded and ventured into complementary businesses in cable and satellite TV, international syndication, music, feature films, artist management, sports and the online space as well as mobile services, consumer products, theme parks, events and concerts and magazine publishing.

On 05 May 2020, the National Telecommunications Commission ("NTC") issued an Order which directed ABS-CBN to cease operating all its radio and television stations throughout the Philippines (the "CDO"), and on 30 June 2020, the NTC likewise issued an *Alias* Cease and Desist Order which directed the shutdown of ABS-CBN's Digital Terrestrial Television DTT) network (the "*Alias* CDO").

On July 10, 2020, the House Committee on Legislative Franchises passed and approved the Resolution which denied the franchise application of ABS-CBN to construct, install, establish, operate, and maintain radio and television broadcasting stations in the Philippines (the "Resolution").

Under the Resolution, the House Committee on Legislative Franchises adopted the findings and recommendations of a Technical Working Group (TWG), which recommended that the committee deny the broadcast franchise application of ABS-CBN. The Resolution likewise stated that, pursuant to Section 49 of the 18th Congress' Rules of the House of Representatives, all of the House Bills and House Resolutions relative to the grant or renewal of the franchise application of ABS-CBN are "laid on the table", or effectively "killed". Consequently, ABS-CBN was no longer authorized to operate as a broadcast company.

Through a decision dated 9 September 2020, the NTC recalled all the frequencies assigned to the Company. The NTC also cancelled all provisional authorities granted to the Company.

The Company has continued to produce world-class content and distribute its programs on different platforms such as Cable and Satellite TV (domestic and international), domestic free TV through various partnerships with local broadcasters and, 3rd party digital platforms, ABS-CBN's own streaming service iWantTFC, and through co-production and syndication agreements with international streaming platforms.

1.2. Lines of Business

ABS-CBN is one of the Philippines' leading media and entertainment companies. The Company presents its operations into the following reportable segments:

- A. Content Production and Distribution
- B. Cable, Satellite and Broadband

© CONTENT PRODUCTION AND DISTRIBUTION

Content Production and Distribution refers to content exhibited on terrestrial free television (TV), cable and satellite channels and on-line streaming and TVOD/SVOD platforms; international syndication and distribution of content and linear channels; feature films; music; digital and on-line publications; as well as live events and concerts.

The content exhibition segment includes ABS-CBN produced, co-produced or acquired entertainment and news and current affairs programs that are exhibited through block time, licensing and other industry practice arrangements on free TV, pay TV channel, and online or digital streaming platforms. Filipinos are able to watch ABS-CBN entertainment and news on free analog and digital terrestrial TV via A2Z Channel 11 and TV5's Metro Manila and regional channels as well as various DTT and cable/satellite providers. ABS-CBN also programs various cable/satellite, IPTV and online linear channels including Kapamilya Channel, Cinemo, Jeepney TV, CinemaOne, Metro Channel, MYX, and Knowledge Channel. ABS-CBN's news channels include TeleRadyo and the ABS-CBN News Channel (ANC). Online, ABS-CBN content is available across multiple third party platforms like Youtube and Facebook, through TVOD portals such as Amazon and iTunes, as well as via ABS-CBN's own iWantTFC and KTX. Various movies and series are also available on international streaming platforms including Netflix, Viu, WeTV, and iQIYI. Our music and podcasts are now available on Spotify and various audio streaming platforms.

<u>Global Operations</u>. Global pioneered the international marketing and distribution of ABS-CBN content and media products in the United States in 1994 through ABS-CBN International, with the main goal of bringing global Filipinos back to their roots through programs and products that reflect their needs, dreams, and aspirations.

Global's flagship product, The Filipino Channel (TFC), is a 24-hour programming service consisting primarily of general entertainment, news and feature programs in Tagalog and/or Tagalog-English language, distributed via cable, direct-to-home (DTH) satellite, online (iWantTFC), internet protocol television (IPTV), mobile applications and over-the-top media streaming services, to suit the needs and preferences of over 10 million Filipinos overseas. TFC distributes content in over 200 countries worldwide with on-ground presence in the United States, Canada, Middle East, Europe, Australia and Asia, through ABS-CBN's international subsidiaries and/or third-party distributors and carriage partners. Global's portfolio of products and services also includes advertising sales, transactional video-on-demand (pay per view), theatrical film distribution, digital and on-ground events, including concerts and music tours, retail, online radio and audio streaming, and philanthropic support for Filipinos and the communities they now call home.

The **Feature Films** segment of the Company is ABS-CBN Film Productions, Inc. (AFPI) or more popularly known as Star Cinema. AFPI is made up of different film brands, that include Star Cinema, Black Sheep, Cinebro, and Cinema One Originals. Movies which may be acquired, or co-produced with other local or international producers, are distributed by AFPI through its own Cinexpress, a consolidated circuit which includes theatrical distribution, , TVOD via iWantTFC, KTX and 3rd party international platforms, satellite Pay-per-View (PPV) via Cignal, cable PPV via Sky Cable, and IPTV via TFC Global. KTX, as mentioned above, is a ticketing and live event streaming platform directly managed by AFPI. Lastly, AFPI runs the Rise Artists Studio that trains and manages future movie stars.

The Music segment of the Company handles production, promotion, servicing and distribution, and licensing of music. Its main business is the production and promotion of Original Sound Recordings (OSRs), the administration of any and all copyright on songs, lyrics and musical compositions, and the development of singers and songwriters. The music division has various music labels such as Star Music, Tarsier, Starpop, and DNA Records. In addition, there are also other business units which produce audio and video content like MOR Entertainment, Myx, and OneMusicPH. Revenues mainly come from audio and video streaming and downloads from various Digital Service Providers (DSPs) such as Spotify, Apple Music, Amazon, and YouTube. Complementary to this business is the management of artists and the creation and mounting of events. The Company also produces commissioned recordings for television shows and commercial advertisements. The Company also controls a valuable music publishing and sound recording catalogue of iconic Filipino hit songs which covers half a century. These are licensed to third parties for various uses, including theme songs in TV shows and films, commercial advertisements, and communication to the public.

The **Digital** segment manages and operates the online assets and businesses of the company. These assets include some of the top domains and accounts in the world. Abs-cbn.com is among the top websites and publishers in the world. Our Youtube and Facebook accounts rank among the top accounts in the world. DASH is ABS-CBN's self-service advertising portal that caters to small and medium advertisers across the world. The company's online assets span the content that it represents. News.abs-cbn.com ranks among the top 10 publishers online and is the top draw of the company's website. As part of its evolution, the company is expanding into podcasts, as well as new social media and messaging platforms in its desire to reach as wide an audience as possible.

iWantTFC is ABS-CBN's owned and operated OTT platform which is available across the world. Now the home of Filipino stories, iWantTFC is making available the Company's full content library with over 60 years' worth of movies, series, documentaries and originals. To cater to different markets, iWantTFC is experimenting with a hybrid business model – a mix of advertising and subscription based on various geographies.

CABLE, SATELLITE AND BROADBAND

Sky Cable Corporation pioneered innovative and superior cable services in the Philippines more than 30 years ago. It offers value for money Home Internet, Pay TV and bundled subscription plans through the latest DOCSIS 3.0 technology coupled with reliable fiber connectivity, as well as its introduction of modern in-premise customer equipment ranging from 2-way digiboxes via the new SKY EVO box to high-speed modems and wifi mesh for seamless connectivity at home.

Its roster of products includes SKYCable, the leading cable TV brand in the county that is known for its topnotch programming with an extensive lineup of HD channels and Pay per view offerings, as well as SKY Fiber, a fiber-to the curb (FTTC) powered broadband service with plans of up to 200Mbps. It recently introduced SKY Fiber Edge, which utilizes its fiber to the home (FTTH) backbone as well as competitive Ultra High-Speed plans of up to 1Gbps, available only in select condominiums and villages in Mega Manila.

SKY is also a promising player in the SME and Enterprise market catering to commercial businesses through SKYbiz, which offers content services and customized broadband connectivity. SKYbiz is the first provider to create relevant content for the hospitality industry, making it the preferred cable TV provider of premier establishments in the country.

Subsidiaries

The following is a list of the Company's active subsidiaries, which ABS-CBN has economic rights as of December 31, 2021 and 2020:

Company	Incorporation	Principal Activities	Currency	2021	2020
Content Production and Distribution					
Global: ABS-CBN Global Ltd. (ABS-CBN Global)(a) (i)	Cayman Islands	Holding company	United States dollar (USD)	100.0	100.0
ABS-CBN Europe Ltd. (ABS-CBN Europe)(b)(c) (i)	United Kingdom	Cable and satellite programming services	Great Britain pound (GBP)	100.0	100.0
ABS-CBN Japan, Inc. (ABS- CBN Japan) ^(d) ⊕ €	Japan	Cable and satellite programming services	Japanese yen (JPY)	100.0	100.0
ABS-CBN Middle East FZ-LLC (ABS-CBN Middle East) ^(b) ^(j)	Dubai, UAE	Cable and satellite programming services	United Arab Emirates dirham (AED)	100.0	100.0
ABS-CBN Global Hungary Kft. (ABS-CBN Hungary) (j)	Budapest, Hungary	Holding company	USD	100.0	100.0
Makati Kft. (i)	Budapest, Hungary	Holding company	USD	100.0	100.0
ABS-CBN International, Inc. (ABS-CBN International) ^{(i) (n)}	California, USA	Cable and satellite programming services	USD	100.0	100.0
ABS-CBN Australia Pty. Ltd. (ABS-CBN Australia) ^{(j) (k)}	Victoria, Australia	Cable and satellite programming services	Australian dollar (AUD)	100.0	100.0
ABS-CBN Canada, ULC (ABS-CBN Canada) ^(f) (k)	Canada	Cable and satellite programming services	Canadian dollar (CAD)	100.0	100.0
ABS-CBN Telecom North America, Inc. ^(j) (k)	California, USA	Telecommunications	USD	100.0	100.0
Films and Music: ABS-CBN Film Productions, Inc. (ABS-CBN Films)	Philippines	Movie production	Philippine peso	100.0	100.0
Cinescreen, Inc. (Cinescreen) (f)	Philippines	Theater operator	Philippine peso	100.0	100.0
Narrowcast Creative Programs, Inc. (CPI) (v)	Philippines	Content development, publishing and programming services	Philippine peso	100.0	100.0
Others: ABS-CBN Europe Remittance Inc. (d) (i)	United Kingdom	Services - money remittance	GBP	100.0	100.0
E-Money Plus, Inc. ^(b)	Philippines	Services - money remittance	Philippine peso	100.0	100.0
ABS-CBN Global Remittance Inc. ^(j) (k) (y)	California, USA	Services - money remittance	USD	100.0	100.0
ABS-CBN Canada Remittance Inc.(j) (n) (y)	Canada	Services - money remittance	CAD	100.0	100.0
ABS-CBN Center for Communication Arts, Inc. ^(e)	Philippines	Educational/training	Philippine peso	100.0	100.0
ABS-CBN Global Cargo Corporation ^(t)	Philippines	Non-vessel operations common carrier	Philippine peso	100.0	100.0
ABS-CBN Integrated and Strategic Property Holdings, Inc.	Philippines	Real estate	Philippine peso	100.0	100.0
ABS-CBN Shared Service Center PTE. Ltd.(j) (m)	0.1	Services - support	Singapore dollar (SGD)	100.0	100.0
Professional Services for Television & Radio, Inc.	Philippines	Services - production	Philippine peso	100.0	100.0

(Forward)

				-	
Company	Incorporation	Principal Activities	Currency	2021	2020
Grassfed Corporation	Philippines	Services - livestock	Philippine peso	100.0	100.0
Probabilistic Insights, Inc. (aa)	* *		Philippine peso	100.0	100.0
Č .	Philippines	Services - support			
Rosetta Holdings Corporation (RHC)	Philippines	Holding company	Philippine peso	100.0	100.0
Callirrhoe, Inc.	Philippines	Holding company	Philippine peso	100.0	100.0
Eukelade Holding Corporation	Philippines	Holding company	Philippine peso	100.0	100.0
~ ·					
Sarimanok News Network, Inc.	Philippines	and programming	Philippine peso	100.0	100.0
The Big Dipper Digital Content & Design, Inc. (Big Dipper)	Philippines	services Digital film archiving and central library, content licensing and	Philippine peso	100.0	100.0
The Chosen Bun, Inc. (Chosen Bun) $^{(z)}$	Philippines	transmission Services - restaurant and food	Philippine peso	100.0	100.0
TV Food Chefs, Inc. (bb)	Philippines	Services - restaurant and food	Philippine peso	100.0	100.0
iConnect Convergence, Inc.	Philippines	Service - call center	Philippine peso	100.0	100.0
ABS-CBN Studios, Inc.	Philippines	Production facility	Philippine peso	100.0	100.0
			* * *		
Medianow Strategies, Inc. (Medianow)	Philippines	Marketing, sales and advertising	Philippine peso	79.7	79.7
Sapientis Holdings Corporation (Sapientis)	Philippines	Holding company	Philippine peso	100.0	100.0
Columbus Technologies, Inc. (CTI)(q)	Philippines	Holding company	Philippine peso	70.0	70.0
ABS-CBN Convergence, Inc, (ABS-C) ^(q)	Philippines	Telecommunication	Philippine peso	69.3	69.3
ABS-CBN Theme Parks and Resorts Holdings, Inc. (ABS-CBN Theme Parks)	Philippines	Holding company	Philippine peso	100.0	100.0
ABS-CBN Themed Experiences, Inc. (ABS-CBN Themed Experiences)	Philippines	Management of locations	Philippine peso	100.0	100.0
Play Innovations, Inc. (PII)(g) (bb)	Philippines	Theme park	Philippine peso	73.0	73.0
Play Innovations Hungary Kft.	Budapest,	Theme park	USD	73.0	73.0
(Play Innovations) ^(j) (g)	Hungary	Theme park	COD	70.0	75.0
Cable and Broadband					
Sky Vision Corporation (Sky Vision) (w (see Note 4)	Philippines	Holding Company	Philippine peso	75.0	75.0
Sky Cable Corporation (Sky Cable) (w) (see Note 4)	Philippines	Cable television services	Philippine peso	59.4	59.4
Bisaya Cable Television Network, Inc. ^(h) (i) (w)	Philippines	Cable television services	Philippine peso	59.4	59.4
Bright Moon Cable Networks, Inc.(h) (w)	Philippines	Cable television services	Philippine peso	59.4	59.4
Cavite Cable Corporation(h) (w)	Philippines	Cable television services	* * *	59.4	59.4
Cepsil Consultancy and Management		Cable television services	11 1	59.4	59.4
Corporation ^(h) (w)					
Davao Cableworld Network, Inc.(h) (o)	Philippines	Cable television services	Philippine peso	59.4	59.4
HM Cable Networks, Inc.(h)(w)	Philippines	Cable television services	Philippine peso	59.4	59.4
HM CATV, Inc. ^(h) (w)	Philippines	Cable television services	Philippine peso	59.4	59.4
Hotel Interactive Systems, Inc.(h) (w)	Philippines	Cable television services	Philippine peso	59.4	59.4
Isla Cable TV, Inc.(h)(w)	Philippines	Cable television services	* *	59.4	59.4
Moonsat Cable Television, Inc.(h) (o) (w)				59.4	59.4
	Philippines	Cable television services			
Pilipino Cable Corporation (PCC) ^(h) (w)	* *	Cable television services		59.4	59.4
Satellite Cable TV, Inc. ^(h) (w) Sun Cable Holdings,	Philippines Philippines	Cable television services Holding company	Philippine peso Philippine peso	59.4 59.4	59.4 59.4
Incorporated (SCHI)(h) (w)		~ <i>* *</i>			
Sun Cable Systems Davao, Inc.(h) (i) (w)	Philippines	Cable television services	Philippine peso	59.4	59.4
Sunvision Cable, Inc.(h)(w)	Philippines	Cable television services	11 1	59.4	59.4
Tarlac Cable Television Network, Inc.(h) (w)	Philippines	Cable television services		59.4	59.4
Telemondial Holdings, Inc.(h) (i) (w)	Philippines	Holding company	Philippine peso	59.4	59.4
JMY Advantage Corporation(h) (w)	Philippines	Cable television services	Philippine peso	56.4	56.4
Cebu Cable Television, Inc.(h) (o) (p) (w)	Philippines	Cable television services	Philippine peso	57.4	57.4
Suburban Cable Network, Inc. (h) (w)	Philippines	Cable television services	* * *	54.9	54.9
Pacific CATV, Inc. (Pacific) ^(h) (o) (w)	Philippines	Cable television services	* *	58.0	58.0
First Ilocandia CATV, Inc.(h) (o) (w)	Philippines	Cable television services		54.9	54.9
Mactan CATV Network, Inc.(h) (o) (p) (w)	Philippines	Cable television services		56.6	56.6
Discovery Mactan Cable, Inc.(h) (s) (w)	Philippines	Cable television services	Philippine peso	41.6	41.6
Home-Lipa Cable, Inc.(h) (s) (w)	Philippines	Cable television services	Philippine peso	35.6	35.6
nome-Lipa Cable, Inc. (4) (4)	типррикез		Timppine peso	00.0	

- (a) With branches in the Philippines and Taiwan
- (b) Through ABS-CBN Global
- (c) With branches in Italy and Spain
- (d) Subsidiary of ABS-CBN Europe
- (e) Nonstock ownership interest
- (f) On June 5, 2017, the SEC approved the incorporation of Cinescreen. Cinescreen was established primarily to own, acquire, establish, lease, maintain, operate, manage, control, promote, advertise, undertake and carry on the business of theatres, movie houses and places of public amusement and entertainment.
- (g) Through ABS-CBN Theme Parks
- (h) Through Sky Cable
- (i) Subsidiary of SCHI
- (j) Considered as foreign subsidiary
- (k) Subsidiary of ABS-CBN International
- (l) With a branch in Luxembourg
- (m) With a regional operating headquarters in the Philippines
- (n) Through ABS-CBN Hungary
- (o) Subsidiary of PCC
- (p) Through Pacific
- ^(q) Through Sapientis
- (r) With branch in Korea
- (s) A subsidiary of Sky Cable where Sky Cable effectively owns more than 50% interest
- (t) In liquidation
- (u) On July 7, 2017, the SEC approved the incorporation of ABS-CBN Themed Experiences. ABS-CBN Themed Experiences was established primarily to design, build, develop, manage, operate and maintain theme and amusement parks, hotels, restaurants, coffee shops, refreshment parlors and other attractions and facilities.
- (v) On September 18, 2018, the SEC approved the merger of CPI and ABS-CBN Publishing with the former being the surviving entity.
- (w) In 2012, ABS-CBN acquired additional interest in Sky Vision increasing its economic interest to 24.8%. On the same year, Lopez, Inc. also executed a proxy in favor of ABS-CBN assigning its voting rights in Sky Vision. As a result, ABS-CBN has a voting interest of 75% in Sky Vision since 2012. Sky Vision is the holding company of Sky Cable, where ABS-CBN has an economic interest of 57.4% in 2014. In 2015, ABS-CBN purchased additional shares in Sky Vision increasing its economic interest on Sky Vision and Sky Cable to 75% and 59.4%, respectively.
- (x) In 2014, CPI and Sky Cable entered into an agreement to form a joint venture company. Medianow, which was incorporated on August 22, 2014, is 78.7% effectively owned by the Company in 2014. As a result of the acquisition of additional interest in Sky Vision, economic interest on Medianow increased to 79.7% in 2015.
- (y) On June 30, 2018, ABS-CBN Europe Remittance Inc., ABS-CBN Global Remittance Inc. and ABS-CBN Canada Remittance Inc. ceased operations.
- (2) On March 12, 2019, the SEC approved the incorporation of Chosen Bun. Chose Bun was established primarily to raise, process, manufacture and package all kinds of food products; to establish, operate, manage and maintain restaurants, coffee shops, and refreshments parlors; to serve and cater foods, drinks, refreshments and other food or commodities.
- (aa) On June 18, 2019, the SEC approved the incorporation of Probabilistic Insights, Inc. Probabilistic Insights, Inc. was established primarily to provide software products and data science services including but not limited to management consulting, marketing services such as direct marketing, database marketing, workshop facilitation and marketing training.
- (bb) The Company decided to wind-down its food and beverage and experience operations in July 2020.

1.3. Significant Philippine Associates and Affiliates

g FF		Date of	
Company	Principal Activity	Incorporation	Relationship
Lopez, Inc.	Holding Company	11 August 1967	Parent of ABS-CBN
Lopez Holdings	Holding Company	08 June 1993	Under common control of
Corporation*			Lopez Inc.
ABS-CBN Holdings		30 March 1999	Under common control of
Corporation			Lopez Inc.
A CJ O Shopping	Home shopping	13 August 2013	50% owned by
Corporation**			ABS-CBN
ALA Sports Promotions	Boxing promotions	4 December 2013	44% owned by
International, Inc.			ABS-CBN
Daum Kakao	Services	16 February 2015	50% owned by ABS-CBN
Corporation***			
The Flagship, Inc.	Services	20 October 2015	40% owned by ABS-CBN

^{*}Formerly Benpres Holdings Corporation

1.4. Competition

MEDIA NETWORK AND STUDIO ENTERTAINMENT

Content Production and Distribution

ABS-CBN continues to be a major supplier of Filipino entertainment and news and current affairs programs for free TV, cable and satellite channels and on-line streaming platforms both in the Philippines and, increasingly, throughout the world. In-house produced content has been and is still currently aired in numerous countries around the world, particularly in Southeast Asia, Africa, and Latin America.

The Company faces competition for program distribution from other producers of Filipino programming. ABS-CBN also competes with other programming providers for channel space and compensation for carriage from cable television operators and other multi-channel distributors. For such program services, distributors select programming based on various considerations, including the price charged for the programming and the quality, quantity and variety of programming.

ABS-CBN's content library of in-house produced drama series, movies, reality shows, variety shows, documentaries, and the like, runs in the hundreds of thousands of hours combined. Moreover, the Company also has exclusive exhibition licenses for numerous popular local and foreign-acquired programs and movies.

Competition in acquiring foreign-produced programming and films has also been greater than in the previous years. The Company competes with other Philippine broadcast entities, pan-regional cable programming producers and OTT platforms in acquiring rights to popular foreign shows and films.

^{**} On June 25, 2020, the stockholders and BOD of the A CJ O Shopping Corporation approved a plan of liquidation and cessation of operations effective December 31, 2020. In November 2020, the Company discontinued its operations to prevent further losses.

^{***} On January 31, 2019, the Philippine SEC has approved Daum Kakao's decrease in its capital stock from ₱900 million to ₱86 millionAs of June 3, 2021, Daum Kakao has returned capital of ₱364 million to the joint venturers. Refer to Note 14 of the Company's 2021 audited consolidated financial statements.

Global

Global distributes TFC and other media content in the US, Canada, Middle East, Europe, Australia and Asia Pacific on owned and operated platforms and through various multichannel video programming distributors (MVPDs), as well as over-the-top streaming media services.

TFC competes for audience attention not only with Filipino content providers in the regions where it is distributed, but also with mainstream media content providers on satellite television and cable systems, national broadcast networks, regional and local broadcast stations, as well as on-demand, streaming media services.

Films and Music

<u>Feature Film Production and Distribution:</u> AFPI competes for the services of a limited pool of recognized and bankable creative talents, both artists and production staff, and for film rights and scripts, which are essential to the success of a feature film. The Company likewise competes with other feature film producers, including established Filipino studios, an increasing number of smaller independent producers, and major foreign studios such as Disney, Dreamworks, and Warner Brothers.

The number of films released by the Company's competitors in any given period may create an oversupply of product in the market, which may reduce the Company's share of gross box office admissions. Star Cinema also competes with other forms of entertainment and leisure time activities such as streaming, travel, and dining. Piracy also takes a considerable chunk of the Company's earnings potential.

<u>Music Production and Promotion:</u> The Music Group's main business is the production and promotion of Original Sound Recordings (OSRs), and administration of any and all copyright on songs, lyrics and musical compositions, and the development of singers and songwriters. Revenues come mainly from audio and video streaming and downloads from various Digital Service Providers (DSPs) like Spotify, Apple Music, Amazon, and YouTube. Complementary to this business is the management of artists and the creation and mounting of events.

<u>Music Servicing and Distribution:</u> The Company also produces commissioned recordings for television shows and commercial advertisements and distributes recordings for various music and movie producers.

<u>Music Publishing and Licensing:</u> The Company controls a valuable music publishing and sound recording catalogue of iconic Filipino hit songs which spans more than a half a century. These are licensed to third parties for various usages, including theme songs in commercials, TV shows and films.

© CABLE, SATELLITE AND BROADBAND

SKY Cable is one of the major providers of cable and broadband services in the Philippines. SKY Cable competes with both Cable and DTH operators in certain cities it operates in, but no other wired cable operator has the same scale and coverage as SKY Cable.

SKYcable directly competes for viewer attention and subscriptions with other providers of entertainment, news and information, including other cable television systems, broadcast television stations and OTT service providers.

. Important competitive factors include coverage and subscriber base, quality and variety of the program offerings, fees charged for basic and premium services, and the effectiveness of marketing efforts.

The broadband business where Sky Cable operates in, has several direct competitors. These competitors range from large telecommunications companies to smaller and dedicated cable broadband service providers catering to individuals and businesses alike. Key competitive factors aside from price include fiber facilities, speed and reliability of service.

DIGITAL

Digital Media: In February 2021, ABS-CBN Entertainment You Tube channel became the most subscribed and most viewed YouTube channel in all of Southeast Asia, after racking up **38.2 million subscribers** and **over 89.2 billion lifetime views**, as ABS-CBN strengthens its digital presence to make its content more accessible to audiences in as many platforms. Other ABS-CBN YouTube channels that rank among the most subscribed and most viewed in the Philippines are ABS-CBN News (13.6 million subscribers and 9.1 billion views), Star Music (7.5 million subscribers and 3.2 billion views), "Pinoy Big Brother" (5 million subscribers and 2.8 billion views), Star Cinema (5.8 million subscribers and 1.8 billion views), "The Voice Kids Philippines" (2.9 million subscribers and 1.6 billion views), and Jeepney TV (1.6 million subscribers and 530 million views) as of December 2021.

<u>OTT Platform:</u> ABS-CBN's Over-The-Top platform – iWantTFC, compete with international OTT providers. Over the past year, a number of OTT players have entered the country. Key factors in this segment include new technologies that support the platform, easy access to online content, and quality and quantity of content offered to address changing viewership habits of the market.

1.5. Patents, Trademarks, Licenses, Franchises, Concessions and Royalty

ABS-CBN produces programs, recordings, music and provides programming services, over which ABS-CBN, directly or indirectly, owns and holds intellectual property rights. ABS-CBN owns various trademarks and copyright over most programs it produces. It has also acquired the rights over content of a number of third-party production entities and rights over content which it has co-produced.

Third Party-owned Foreign and Local Film and Programs aired through the ABS-CBN Channels or Third Party Platforms

ABS-CBN and its subsidiaries have licenses from foreign and local program and feature film owners to distribute the same through its channels and other programming services. The licenses to distribute the foreign programs and foreign and local feature films grant ABS-CBN and its subsidiaries the right to distribute said programs and films on, cable, and satellite in the Philippines and in territories wherein TFC is distributed. These licenses for TV rights have an average term of 2 to 3 years.

AFPI has a license to distribute local and foreign feature films in the Philippines for theatrical, TV, and video distribution, with limited ancillary rights. The licenses for foreign films have an average term of 10 to 15 years.

In some instances where ABS-CBN is granted sub-license or assignment rights, programs, films or events produced by third parties are aired under blocktime, license, distribution and other industry standard arrangements with third party platform owners and/or operators.

Music Licenses

ABS-CBN and its subsidiaries secure synchronization licenses for music used in films and TV programs for both musical compositions and sound recordings. Fees for public performance rights of TFC are paid to the relevant collecting societies in the territories where the channels are being operated.

Government Regulations on Principal Products or Services

The 1987 Philippine Constitution provides that "ownership and management of mass media shall be limited to citizens of the Philippines, or to corporations, cooperatives or associations wholly-owned and managed by such citizens" (Section 11, Article XVI). As a result, the Company is subject to a nationality restriction, which it has continuously and fully complied with.

The government departments and agencies that administer the laws governing the exhibition and distribution of content are the Department of Information and Communications Technology (DICT), the Movie and Television Review and Classification Board (MTRCB), the Optical Media Board (OMB), and the Department of Labor and Employment (DOLE).

The NTC primarily regulates the broadcasting industry. Its mandate extends to the regulation and supervision of radio and television broadcast stations, cable television (CATV) and pay television (Executive Order No. 546 and Executive Order No. 205). Its functions include the granting of certificates of public convenience and necessity/provisional authority to install, operate and maintain telecommunications, broadcast and CATV services; granting licenses to install, operate and maintain radio stations; allocate/sub-allocate and assign the use of radio frequencies; type-approving/type-accepting all radio communications, broadcast and customer premises equipment; conduct radio communications examination and issue radio operations certificate; prepare, plan and conduct studies for policy and regulatory purposes; monitor the operation of all telecommunications and broadcast activities; enforce applicable domestic and international laws, rules and regulations, prosecute violation thereof, and impose appropriate penalties/sanctions; issue licenses to operate land, maritime, aeronautical and safety devices; and perform such other telecommunications/broadcast-related activities as may be necessary in the interest of public service.

The DICT is the primary policy, planning, coordinating, implementing and administrative entity of the Executive Branch of the government that will plan, promote and develop the national ICT agenda. Although the NTC is attached to the DICT for policy and program coordination, the DICT does not have the power to review the acts and resolutions of the NTC.

The MTRCB is responsible for rating television and film for the Philippines. It classifies television programs based on their content. It is also the regulatory body that initiates plans and fosters cooperation in the industry to improve, upgrade and make viable the industry as one source of fueling the national economy.

The OMB was created, pursuant to the policy of the state to institute means to regulate the manufacture, mastering, replication, importation and exportation of optical media. To this end, the OMB has been empowered to formulate policies and programs necessary to accomplish the purposes of the Optical Media Act of 2003. It has also been granted the power to supervise, regulate, grant or renew licenses. Its power also encompasses inspections, obtaining search warrants, and acting as complainant in criminal prosecutions for violators of the Act. It can hear and resolve administrative cases against violators of the Act and impose sanctions, confiscate optical media, suspend, cancel or deny renewal of licenses.

In addition to the restrictions imposed by the government agencies, a mass media company must also follow rules and industry standards promulgated by the *Kapisanan ng mga Brodkaster sa Pilipinas* (KBP), of which the Company is a member. The KBP is a self-regulating trade organization consisting of television and radio operators. It formulates policies and guidelines for the operations of its members and enforces programming and advertising rules.

Costs and Effect of Compliance with Environmental Laws

Development projects that are classified by law as environmentally critical or projects within statutorily defined environmentally critical areas are required to obtain an Environmental Compliance Certificate (ECC) prior to commencement. Through its regional offices or through the Environmental Management Bureau (EMB), the Department of Environment and Natural Resources (DENR) determines whether a project is environmentally critical or located in an environmentally critical area.

The ECC is a government certification that (i) the proposed project or undertaking will not cause a significant negative environmental impact; (ii) that the proponent has complied with all the requirements of the Environmental Impact System (EIS) system and; (iii) that the proponent is committed to implement its approved environmental management plan in the EIS or, if an IEE was required, that it will comply with the mitigation measures suggested therein. The ECC contains specific measures and conditions that the project proponent must undertake before and during the operation of a project, and in some cases, during the abandonment phase of the project to mitigate identified environmental impact.

ABS-CBN is not engaged in any project or activity that may require compliance with these requirements. For the past three years, there were no costs related to the effect of compliance with environmental laws.

However, if and when applicable, the Company shall apply for and secures proper permits, clearances or exemptions from the DENR, Department of Health, Civil Aviation Authority of the Philippines, and other regulatory agencies, for the installation and operation of proposed broadcast stations nationwide.

Employees and agreements of labor contracts, including duration

ABS-CBN and Subsidiaries had 3,899 regular employees, 207 project employees, 656 program-based employees, and 1,108 independent contractors as of December 31, 2021.

The Philippine Labor Code and other statutory enactments provide the minimum benefits that employers must grant to their employees, which include certain social security benefits, such as benefits mandated by the Social Security Act of 1997 (R.A. No. 8282), the National Health Insurance Act of 1995 (R.A. No. 7875), as amended, and the Home Development Fund Law of 2009 (R.A. No. 9679).

Under the Social Security Act of 1997, social security coverage is compulsory for all employees under 60 years of age. An employer is obligated to deduct and withhold from each employee's monthly salary, wage, compensation or earnings, the employee's contribution, and the employer, for its part, makes a counterpart contribution for the employee, and remits both amounts to the Social Security System (SSS). This enables the employees to claim their pension, death benefits, permanent disability benefits, funeral benefits, sickness benefits and maternity-leave benefits. The Social Security Act of 1997 imposes penal sanctions if an employer fails to remit the contributions to the SSS. For corporate employers, the penalty is imposed on its president and members of the board of directors.

The National Health Insurance Act, created the National Health Insurance Program (NHIP) to provide health insurance coverage and ensure affordable and accessible health care services to all Filipino citizens. Under the law, all members of the SSS are automatically members of the NHIP. The Philippine Health Insurance Corporation (PhilHealth) administers the NHIP, and an employer is required to deduct and withhold the contributions from the employee's salary, wage or earnings, make a counterpart contribution for the employee, and remit both amounts to PhilHealth. The NHIP will then subsidize personal health services required by the employee subject to certain terms and conditions under the law. The National Health Insurance Act likewise imposes penal sanctions if an employer does not remit the contributions to PhilHealth. For corporate employers, the penalty is imposed on its president and members of the board of directors.

The Home Development Fund Law (R.A. No. 9679) or the Pag-IBIG Fund Law, created the Home Development Mutual Fund (HDMF), a national savings program as well as a fund to provide for affordable shelter financing to Filipino workers. Coverage under the HDMF is compulsory for all SSS members and their employers. Under the law, an employer must deduct and withhold 2% of the employee's monthly compensation, up to a maximum of $\pm 5,000$ and likewise make a counterpart contribution of 2% of the employee's monthly compensation, and remit the contributions to the HDMF. The Pag-IBIG Fund Law also imposes penal sanctions if the employer does not remit the contributions to the HDMF.

The Philippine Labor Code provides that, in the absence of a retirement plan provided by their employers, private-sector employees who have reached 60 years of age or more, but not beyond 65 years of age, the compulsory retirement age for private-sector employees without a retirement plan, and who have rendered at least 5 years of service in an establishment, may retire and receive a minimum retirement pay equivalent to one-half month's salary for every year of service, with a fraction of at least 6 months being considered as one whole year. For the purpose of computing the retirement pay, "one-half month's salary" shall include all of the following: 15 days salary based on the latest salary rate; in addition, one-twelfth of the 13th month pay and the cash equivalent of 5 days of service incentive leave pay. Other benefits may be included in the computation of the retirement pay upon agreement of the employer and the employee or if provided in a collective bargaining agreement (CBA).

ABS-CBN has complied with all these labor regulations and laws.

ABS-CBN's management recognizes two labor unions, one for the supervisory employees and another for the rank and file employees. The Supervisory Union represents approximately 4% of the total regular employees of ABS-CBN, while 10% of belong to the Rank & File Union.

For the last three (3) years, there were neither labor strikes nor any disputes with the labor unions. CBA negotiations with the Rank and File and Supervisory unions were concluded without any major issues and were ratified by the majority of the union members.

1.6. Corporate Social Responsibility (CSR)

ABS-CBN Lingkod Kapamilya Foundation, Inc. (formerly ABS-CBN Foundation, Inc.)

ABS-CBN Lingkod Kapamilya Foundation, Inc. (ALKFI), a non-stock, non-profit organization, was incorporated in 1989 to address the plight of the disadvantaged and to ensure that solicited help are properly allotted and utilized.

In 2021, the Foundation continued to hurdle significant challenges brought on by two main factors: the persistence of the pandemic, brought on by the surge of cases from different COVID-19 variants; and the non-renewal of its parent company ABS-CBN Corporation's broadcasting franchise.

The prolonged pandemic situation has understandably weakened the economic position of many partners and donors, including the Foundation's largest donor, ABS-CBN. ABS-CBN's substantial contribution served as seed fund for each program to implement plans of action quickly. During disasters, ABS-CBN is always first to pour donations and conduct public service activities alongside the Foundation. Likewise, without the support of free TV, it was difficult for the Foundation to reach a wider audience, to disseminate important information, especially during calamities that affect a considerable population and communities.

Through these challenges, the Foundation remained true to its core of being in the service of the Filipino. The Foundation continued to provide timely and relevant aid to Filipinos most in need, wherever they may be in the country. The Foundation's four pillar programs—on child welfare, environmental stewardship, disaster relief and rehabilitation, and education pivoted to deliver its services online, wherever applicable, spreading its message of hope through social media and other digital platforms

Bantay Bata 163. Founded in 1997, Bantay Bata 163 began as a rescue hotline for children at risk. Through the years, its services have evolved to including helping indigent children through medical assistance and scholarships. It has broadened its scope to include the community to help advance its advocacies, empowering the family through education and information campaigns. The Children's Village serves as a halfway home to abused and at-risk children. With the advent of the COVID-19 pandemic, Bantay Bata has urgently included basic mental health service in Hotline 163. It has also expanded to include digital platforms to provide services especially in counselling and in the prevention of online sexual abuse and exploitation. In 2021, Bantay Bata 163 operated:

- Hotline 163 The Bantay Bata Hotline 163 took calls concerning child abuse, challenges and
 problems. Individuals inquiring on how to send help and also for families in need of help also
 used the same hotline. Hotline partner Globe Telecom, continued to give aid and support by
 providing Globe Toll Free #163 for all Globe subscribers. During the prolonged pandemic
 situation, the Hotline 163 became a support in mental health issues.
- Children's Village The Village is a safe haven and a temporary home protecting children from the variants of coronavirus. Staffed by trained social workers and house parents, most of the children in the Village were re-integrated back to their families with the help of LGUs in 2021.

Bantay Edukasyon – In 2021 "Beduk" provided educational assistance to a total of 296 children: 47 in elementary, 101 in Junior High, 50 in Senior High, 96 College and 2 Post Graduate students. Most of them came from being rescued from the hotline, while some were accepted into the scholarship because of their economic status.

Although the COVID-19 pandemic prevented holding community-based outreach programs, Bantay Bata operations team were able to help kids cope in their online classes. They seeded training for mental resiliency, and help guide junior and senior high in their career path by closely monitoring them via Zoom meetings and providing online seminars. Parents were also given special seminars in order to empower them to have a small business during this pandemic.

Bantay Kalikasan. Launched in 1998, Bantay Kalikasan (BK), the Foundation's environment advocacy arm, has propelled massive changes towards the protection and sustainability of the environment and the country's natural resources.

All of Bantay Kalikasan's projects revolve around the following pillars:

- Environmental Advocacy and Stewardship This pillar awakens the "steward" in every Filipino to encourage them to take steps, even small, for the environment.
- Food Security and Sustainable Livelihood This pillar provides the necessary inventory/ equipment/infrastructure, and even operating capital needed to start up the social enterprise.
- Empowered Communities and Building Networks and Ecosystems This pillar trains the community on managing their own social enterprise in the areas of financial literacy, marketing, operations, and other sustainable business practices. It also includes values transformation of individuals enabling them to make sound decisions based on integrity, truth, and the common good. This pillar also assists the communities to form a recognized organization capable of governing themselves and implementing policies to achieve their common goals. It also equips the communities to become independent organizations capable of tapping government agencies, the academe, and trade associations to launch, manage and sustain their projects.

For two decades, it has initiated different projects such as watershed rehabilitation and management, recovery and recycling of Used Lead Acid Batteries (ULABs) and used oil, advocacy building through Information and Education Campaigns (IEC) and community empowerment. BK's projects include:

- La Mesa Watershed and Ecopark Management is involved in the protection and enrichment of the La Mesa Watershed and the operation of La Mesa Ecopark. La Mesa is the only remaining forest of its size in Metro Manila.
- Bantay Baterya and Langis involves the collection and proper recycling of Used Lead Acid Batteries, used oil and other recyclable wastes of partner companies. The proceeds from the recycling are used to fund BK projects and activities.
- SEA Verde Island Passage (SEA VIP) Project Science, Education and Advocacy of the Verde
 Island Passage. The Verde Island Passage, is the "center of the center of marine shore fish
 biodiversity in the world." Apart from regular education activities pertaining to the
 conservation and enrichment of the VIP, SEA is also heavily involved in developing citizen
 scientists among the community to help in reef monitoring.

Sagip Kapamilya (SK) provides relief assistance to victims of calamities and natural disasters. It is likewise engaged in the rehabilitation of typhoon-damaged infrastructure and several disaster risk-reduction projects all over the country. Sagip Kapamilya conducts on-ground operations for major campaigns such as "Tulong -Tulong sa Pag-ahon" for Typhoon Odette. SK leads in delivery of relief in evacuation centers in partnership with the local government units, social workers and volunteer groups. Even as a greater number of the population were being vaccinated, the pandemic continued to disrupt normal activities. During the Christmas season, the Foundation's "Pasko Para sa Pilipino"

campaign sought to get food and hot meals to families greatly affected by the pandemic. Sagip Kapamilya also distributed Noche Buena packages to frontliners and families in extreme poverty to bring them light and joy to celebrate Christmas 2021.

Programa Genio (PG) was launched in 2012 to focus on helping every Filipino child discover and develop the inherent "genio" or genius in them. Named in honor of ABS-CBN Founder and Chairman Eugenio Lopez Jr., Programa Genio's goal is to help empower the marginalized and disadvantaged children and youth through quality educational soft programs for them to become skilled and productive citizens of the country. In 2021, Programa Genio focused on assisting marginalized schools cope with the transition to distance learning by providing equipment to schools and learning kits to students. PG also used the digital space to continue to provide training support for teachers and career counselling for senior high school students, most especially those students affected by Typhoon Odette.

Integrated Area Development (IAD) branched out from Bantay Kalikasan to focus on handling 68 People's Organizations, Coops, with at least 5,000 family beneficiaries. In 2021, IAD is present in 11 Regions, 19 Provinces, 35 Municipalities/Cities, and 52 barangays.

- Climate-smart Agriculture, Urban Farming, and Building Environmental Advocacy. Under its BUY-anihan project, IAD also helped farmers from its partner communities move more than 120 tons of rice and vegetables during the community quarantine, allowing the farmers to have revenues of about PhP 5.3 M.
- Panganiban Mangrove Gubat Eco-tourism Project: Sorsogon, a province in the Bicol Region needed assistance in building the Mangrove in Gubat, a town located in the east-coast which consists of 42 barangays, 13 of which are coastal barangay and 29 are found in the lowlands and mountainous area. We were able to help them by partnering with companies that can provide their urgent need most especially during this pandemic.

On our Sustainability Report, please refer to the following links for the full report:

https://www.abs-cbn.com/sustainability https://www.abs-cbn.com/sustainability/sustainability-report-2021/id-15e0b088-f01f-4113-a855-8bb398894580

1.7. Principal Competitive Strengths of the Company

Diversified businesses

ABS-CBN is considered one of the country's leading media and entertainment company, with service offerings across the different platforms, geographies, customers and audience segments. . As a result of this, the company delivers a diversified mix of revenues that include advertising, subscriptions, box-office and transactional revenues as well as syndication, licensing and distribution revenues.

The Company delivers television programming outside of the Philippines to over 3 million viewers in North America, the Middle East, Europe, Japan, Australia, Canada, and other countries in Asia, through the internet and the Company's global distribution platform, TFC, using DTH satellite service, cable television channels, IPTV, mobile applications and video streaming services.

The Company's product offering is further complemented by subsidiaries focused on other services such as film production, music, linear channels, online assets, live events, and artist management.

Extensive experience of management team

ABS-CBN's management is composed of highly experienced professionals with significant track records in the media and entertainment sector. Key senior officers have been working within the industry for at least 10 years.

Growth strategy

The Company continues to focus its efforts on expanding the reach available for its content both domestically and overseas through partnerships, collaborations and ventures. With an emphasis on generating maximum value for its content and products, the Company continues to monitor shifts in technology, audience behavior and industry demand as it expands its digital and international businesses while continuing to invest in content and story generation capabilities.

1.8. Key Strategies and Objectives

As an organization, ABS-CBN affirms its mission of being in the service of the Filipino and all of its stakeholders worldwide. The Company is driven to pioneer, innovate and adapt as it continues to provide information, news and entertainment that connects Filipinos with one another and with their community - wherever they may be. ABS-CBN is firmly committed to pursuing excellence. The key elements to its business strategy are:

Building on our core strength in content creation. While the technology, the production process, and the medium used to access content evolve, ABS-CBN's core ability to create quality content that touches, inspires and empowers its viewers must remain constant. The Company will continue building on its core strength in content creation and talent development

Anytime, anywhere, in any device or medium. As ABS-CBN's audience expands throughout the world and demand greater control over how and when they will consume content, the Company will provide access to its content across the widest array of platforms possible. Audiences will be able to access ABS-CBN anytime at any place in any medium.

Maintain a strong fiscal position and bring value to our stakeholders. The Company will optimize synergies across its businesses. In addition, the Company will consciously operate more efficiently and cost-effectively, as it delivers greater value to its customers, clients, partners, and shareholders.

1.9. Transactions with Related Parties

For a detailed discussion of ABS-CBN's related party transactions, refer to Note 23 of the Company's 2021 audited consolidated financial statements.

Except for related party transactions discussed in the accompanying notes to the Company's 2021 audited consolidated financial statements, there had been no material transactions during the past two (2) years, nor is any material transaction presently proposed, to which the Company was or is to be a party in which any director, executive officer of the Company, or security holder of more than 10% of the Company's voting securities, any relative or spouse of any such director or executive officer or owner of more than 10% of the Company's voting securities had or is to have direct or indirect material interest.

Furthermore, there had been no material transactions during the past two (2) years, nor is any material transaction presently proposed, between the Company and parties that fall outside the definition of "related parties" under PAS 24 *Related Party Disclosure – Key Management Personnel*, but with whom the registrants or its related parties have a relationship (e.g., former senior management of the Company or other parties who have some other former or current relationship with the Company) that enables the parties to negotiate terms of material transactions that may not be availed from other, more clearly independent parties on an arm's length basis.

1.10. Risks Relating to the Company

The Company's results of operations may be negatively affected by the continued effects of COVID-19 domestically and internationally, and the adverse economic conditions in the Philippines and abroad since its operations depend on its ability to sell airtime for advertising, to sell various goods and services to consumers,

and to collect subscription fees from its subscribers. Historically, the advertising industry, relative to other industries, has been particularly sensitive to the general condition of the economy. Also, the ability of consumers to pay for the Company's services or goods depends on their disposable income at any given time as well as access to retail outlets. Consequently, the Company's business may be affected by the economic condition of the country and of the territories where it conducts its business.

ABS-CBN's Board of Directors and management are mindful of the potential impact of various risks to the Company's ability to operate a viable business. Strategy formulation and decision-making always take into account these potential risks and the Company ensures that it takes all the steps necessary to minimize, if not eliminate, such risks. ABS-CBN ensures that it has the proper control systems in place, and to the extent possible, adopted global best practices, to identify, assess, analyze and mitigate market, operating, financial, regulatory, community, reputational, and other risks.

The Risk Management Committee formed in March 2010 assumes the responsibility of oversight for Enterprise Risk Management (ERM), taking over from the Audit Committee

2. Properties

The properties of the Company consist of production, distribution, playout and office facilities, majority of which are owned by the Company. Playout and studio operations are principally conducted in the 44,000 square meters ABS-CBN Center located at Sgt. Esguerra Avenue corner Mother Ignacia St. Quezon City.

The center is comprised of several buildings, one of which is a fifteen (15)-story building known as the Eugenio Lopez Jr. Communications Center (ELJCC). The ELJCC houses the corporate offices of the Company and its subsidiaries engaged in related businesses. Aside from the corporate offices, the main building also has television studios, sound recording studios and other television production facilities. The building has a gross floor area of approximately 108,000 square meters and total office space of approximately 58,000 square meters. The ground floor is leased to various businesses including banks and clinics. The broadcast center also houses the Company's other buildings and properties.

The main building, which currently houses the Company's TV Production, and News and Current Affairs. The Company's Technical Operations Center and several studios and soundstages are also located in the main building, which was completed in 1968.

In 2020, the Company entered into an agreement with its existing lenders to provide for the creation of a mortgage and security interest over real properties and equipment located in Mega Manila.

ABS-CBN also owns real estate properties in various parts of the country.

3. Legal Proceedings

For the past (five) 5 years, the Company has not been a party in any legal proceedings which involved a claim for damages in an amount, exclusive of interest and cost, exceeding 10% of the current assets of ABS-CBN.

A. Non-Material Legal Proceedings

While not deemed material, legal proceedings based on the amount of the claims involved, the following legal proceedings involving ABS-CBN were the subject of news reports, and therefore generated public interest, but management is nevertheless of the opinion that should there be any adverse judgment based on these claims, these will not materially affect ABS-CBN's financial position and results of operations:

"GMA Network, Inc. vs. ABS-CBN Broadcasting Corporation, et al"

The Company has a pending civil case for libel against it filed by GMA Network, Inc. in connection with the same events covered by the case against AGB Nielsen. The case was filed on 03 January 2008 and docketed as Q-08-61735, is pending before the Regional Trial Court of Quezon City, Branch 76. GMA's

total claim against the Company is Fifteen Million Pesos (P15,000,000). On 6 February 2020, the trial court rendered a Decision dismissing the complaint filed by GMA and the Company's counterclaims. The Company filed a motion for partial reconsideration on the dismissal of its compulsory counterclaims which was denied by the trial court. Thus, the Company filed a Notice of Appeal with the Court of Appeals. GMA also filed a Notice of Appeal with the Court of Appeals. In an Order dated 9 November 2020, the trial court directed the forwarding of the entire record of the case to the Court of Appeals. In an Order dated 23 February 2021, the Court of Appeals directed the trial court to transmit records of the case.

"Wilfredo Revillame vs. ABS-CBN Broadcasting Corporation"

This is a civil action for rescission of contract and damages filed by Wilfredo Revillame against the Company in connection with the former's talent contract with the Company. The Company filed a counterclaim for breach of contract, injunction, and damages. The case was docketed as Civil Case No. Q-10-67770 and was originally raffled to Regional Trial Court, Branch 84. Upon the inhibition of the presiding judge of Branch 84, the case was re-raffled to and is now pending with Branch 217. Revillame's total claim against the Company is Eleven Million Five Hundred Thousand Pesos (P11,500,000.00). Revillame filed a Motion to Dismiss on the ground that the Company is guilty of forum-shopping which was granted by the trial court. The Company filed a Motion for Reconsideration which was also denied. The Company filed an appeal which was granted. Thus, ABS-CBN's counterclaims were reinstated. Revillame filed a Motion for Reconsideration which was denied. Revillame filed a petition for review on certiorari with Supreme Court. On 25 March 2019, the Company filed its *Comment/Opposition [Re Petition for Review on Certiorari dated 19 January 2018]* of even date. In a *Resolution* dated 12 February 2020, the Supreme Court noted ABS-CBN's *Comment*.

In a Resolution dated 19 February 2020, the Supreme Court consolidated the instant case with G.R. No. 221781 entitled "ABS-CBN Corporation vs. Willie Revillame", which was filed in relation to the examination of Revillame's AIPC Bond. In a Resolution dated 22 June 2020, the Supreme Court also consolidated G.R. No. 225095 (Petition assailing the ruling, which deferred the examination by ABS-CBN of the AIPC Bond until finality of Amended Order dated 22 August 2011) with G.R. No. 236167 and G.R. No. 221781.

<u>"ABS-CBN Corporation vs. Wilfredo Revillame aka Willie Revillame, Wilproductions, Inc., ABC Development Corporation and Ray Espinosa in his capacity as President of ABC"</u>

This is a complaint for copyright infringement filed by the Company against Revillame, Wilproductions, ABC Development Corporation and Ray Espinosa, for the production and airing of "Willing Willie", in violation of the Company's copyright over the show "Wowowee", which it created, produced and broadcast. The case was docketed as Civil Case No. 10-1155 and is pending with the Regional Trial Court, Makati, Branch 66. The Company is asking for One Hundred Two Million Four Hundred Thousand Pesos (P102,400,000) as actual and compensatory damages and other consequential damages.

When the Court denied defendants' Motion to Defer Proceedings, they filed a petition for Certiorari before the Court of Appeals, entitled "ABC Development Corporation and Ray Espinosa vs. Villarosa and ABS-CBN Corporation," docketed as CA-GR Sp. No. 117063. The Court of Appeals granted the petition and dismissed the copyright infringement case on the ground of forum-shopping. The Company filed a Motion for Reconsideration which was denied. The Company filed a petition for review with the Supreme Court. In a Resolution dated 16 October 2019, the Supreme Court dismissed the Company's petition for review and ruled that the Company committed forum-shopping and ordered it to pay the costs of suit. The Company filed a motion for reconsideration on 5 December 2019 and said motion for reconsideration remains pending.

ABS-CBN Corporation vs. Willie Revillame, Atty. Romeo Monfort, Reynaldo Fong and other John and/or Jane Does

This is a suit for use of a falsified document in a judicial proceeding and falsification of AIPC Bond No. G (16)-09314/NSMKT2 which Revillame submitted in the trial court. This case was filed with the Office of the City Prosecutor of Quezon City and was docketed as XV-03-INV-11I-07-532. The suit was dismissed. The Company's appeal with the Department of Justice was denied. The Company filed a motion for reconsideration. Respondents Fong and Revillame have filed their respective comment/opposition. The Company's motion for reconsideration remains pending.

PART II - SECURITIES OF THE REGISTRANT

1. Market Information for Issuer's Common Equity and Related Stockholder Matters

The Company's common shares have been listed on the PSE since 1992. The Philippine Depositary Receipts (PDRs) were listed in 1999. Common shares may be exchanged for PDRs. The common shares (PSE: ABS) closed at Php12.60 while the PDRs (PSE: ABSP) closed at PHP11.92 on December 31, 2021.

High and Low Share Prices

			ABS		ABSP
		High	Low	High	Low
2021	First Quarter	15.00	10.80	14.50	10.00
	Second Quarter	13.40	10.70	13.08	10.10
	Third Quarter	14.60	10.82	13.96	10.36
	Fourth Quarter	16.48	12.40	15.50	11.70
2020	First Quarter	24.85	14.8	20.2	13.30
	Second Quarter	18.38	13.9	17.9	13.02
	Third Quarter	16.14	6.66	15.4	6.37
	Fourth Quarter	16.86	6.98	14.58	6.80
2212	T. 0			22.22	1001
2019	First Quarter	25.30	20.00	22.00	18.24
	Second Quarter	20.85	16.80	19.56	16.34
	Third Quarter	22.00	17.06	20.00	16.72
	Fourth Quarter	19.56	14.80	18.78	13.52
2018	Finat Quantan	29.40	28.70	27.85	27.50
2010	First Quarter				24.20
	Second Quarter Third Quarter	25.50 21.30	24.90 20.90	25.00 19.50	19.20
	Fourth Quarter		19.92	18.80	18.70
	rourui Quartei	20.15	19.92	16.60	16.70
2017					
	First Quarter	48.95	43.80	48.80	44.00
	Second Quarter	46.60	42.2	47.00	41.00
	Third Quarter	43.90	40.30	44.50	39.90
	Fourth Quarter	40.70	34.5	40.50	34.10

2. Holders

The number of shareholders of record as of December 31, 2021 was 5,975. Common shares issued as of December 31, 2021 were 875,422,529. Preferred Shares outstanding as of December 31, 2021 were 1,000,000,000.

As of December 31, 2021, the foreign equity ownership of ABS-CBN is at 0%.

Top 20 Common Shares Stockholders

As of December 31, 2021, the Top 20 stockholders of ABS-CBN own an aggregate of 861,573,100 or 98.42% of issued common shares.

RANK	NAME	CITIZENSHIP	RECORD/ BENEFICIAL	NO. OF SHARES	%		
1	LOPEZ, INC.	PH	Record	480,933,747	54.94%		
2	PCD NOMINEE CORP	PH	Record	373,952,086	42.72%		
3	JOSE MARI LIM CHAN	PH	Record	1,257,130	0.14%		
4	CHING TIONG KENG	PH	Record	1,111,500	0.13%		
5	ABS-CBN FOUNDATION, INC.	PH	Record	780,995	0.09%		
6	CREME INVESTMENT CORPORATION	РН	Record	417,486	0.05%		
7	FG HOLDINGS	PH	Record	386,270	0.04%		
8	CHARLOTTE C. CHENG	PH	Record	340,000	0.04%		
9	CYNTHIA D. CHING	PH	Record	337,500	0.04%		
10	MANUEL M. LOPEZ	PH	Record	246,186	0.03%		
11	MA. SOCORRO VALENZUELA VIDANES	PH	Record	239,500	0.03%		
12	CARLO LOPEZ KATIGBAK	PH	Record	237,500	0.03%		
13	LA SUERTE CIGAR & CIGARETTE FACTORY	РН	Record	205,000	0.02%		
14	LAURENTI MILLEZA DYOGI	PH	Record	186,500	0.02%		
15	ROLANDO P. VALDUEZA	PH	Record	178,800	0.02%		
16	ALBERTO G. MENDOZA &/OR JEANIE MENDOZA	РН	Record	168,250	0.02%		
17	MIMI CHUA	PH	Record	162,390	0.02%		
18	MAJOGRAJO DEV. CORPORATION	PH	Record	140,700	0.02%		
19	OLIVIA M. LAMASAN	PH	Record	140,060	0.02%		
20	RAYMUND MARTIN TEOTICO MIRANDA	РН	Record	129,500	0.02%		
	SUBTOTAL TOP 20 STOCKHOLDE	RS		861,551,100	98.42%		
	OTHERS			13,871,429	1.58%		
	TOTAL	TOTAL					

Top 20 Preferred Shares Stockholders

As of December 31, 2021, the Top 20 stockholders of ABS-CBN's preferred stock are as follows:

Rank	Name	Citizenship	Record / Beneficial	No. of Shares	%
1	Lopez, Inc.	Filipino	Record	987,130,246	98.71%
2	Tower Securities Incorporated	Filipino	Record	4,431,583	0.44%
3	Citibank NA FAO Maybank ATR King Eng Capital Partners Inc. Trust Dept	Filipino	Record	2,244,787	0.22%
4	Manuel M. Lopez and/or Ma. Teresa Lopez	Filipino	Record	1,643,032	0.16%
5	Abacus Securities Corporation	Filipino	Record	727,085	0.07%
6	Abacus Securities Corporation	Filipino	Record	699,091	0.07%
7	Value Quest Securities Corporation	Filipino	Record	662,020	0.07%

Rank	Name	Citizenship	Record / Beneficial	No. of Shares	%
8	Globalinks Securities & Stocks, Inc.	Filipino	Record	297,081	0.03%
9	Manuel M. Lopez	Filipino	Record	187,518	0.02%
10	Maybank ATR Kim Eng Securities	Filipino	Record	182,083	0.02%
11	Belson Securities , Inc.	Filipino	Record	128,905	0.01%
12	Asiasec Equities, Inc.	Filipino	Record	120,000	0.01%
13	PCCI Securities Brokers Corporation	Filipino	Record	112,022	0.01%
14	Ricky See Eng Huy	Filipino	Record	103,901	0.01%
15	Noli de Castro	Filipino	Record	93,372	0.01%
16	Meridian Securities, Inc.	Filipino	Record	93,133	0.01%
17	Edmond T. Aguilar	Filipino	Record	71,961	0.01%
18	Leonardo P. Katigbak	Filipino	Record	66,702	0.01%
19	Kris Aquino	Filipino	Record	64,136	0.01%
20	Imperial, De Guzman, Abalos & Co., Inc.	Filipino	Record	56,641	0.01%
	Subtotal of Top 20 Stockholders			999,115,299	99.91%
	Others			884,701	0.09%
	Total No. of Shares			1,000,000,000	100.00 %

3. Dividends

The declaration and payment of dividends are subject to certain conditions under the Company's existing long-term loan agreements with various banks.

Stock Dividend (Per Share)

No stock dividend declared since July 2, 1996.

Cash Dividend (Per Share)

Amount	Share	Declaration Date	Record Date	Payment Date	
₽0.60	Common	March 28, 2001	April 25, 2001	May 25, 2001	
P 0.64	Common	July 21, 2004	July 24, 2004	August 10, 2004	
₽0.45	Common	March28, 2007	April 20, 2007	May 15, 2007	
₽0.83	Common	March 26, 2008	April 30, 2008	May 27, 2008	
P 0.90	Common	March 25, 2009	May 5, 2009	May 29, 2009	
₽1.11	Common	March 11, 2010	March 31, 2010	April 29, 2010	
₽ 2.10	Common	March 4, 2011	March 25, 2011	April 19, 2011	
P 0.80	Common	March 30, 2012	April 25, 2012	May 22, 2012	
₽0.40	Common	April 23, 2013	May 10, 2013	June 6, 2013	
P 0.004	Preferred	January 30, 2014	February 14,	February 28,	
			2014	2014	
P 0.60	Common	March 27, 2014	April 16, 2014	May 7, 2014	
₽0.60	Common	March 5, 2015	March 20, 2015	April 30, 2015	
₽0.004	Preferred	April 24, 2015	May 11, 2015	May 18, 2015	
P 0.75	Common	March 18, 2016	April 11, 2016	April 29, 2016	
₽0.004	Preferred	May 05, 2016	May 20, 2016	June 7, 2016	
P 1.04	Common	February 22, 2017	March 8, 2017	March 22, 2017	
₽0.004	Preferred	February 22, 2017	March 8, 2017	March 22, 2017	
₽0.92	Common	February 22, 2018	March 8, 2018	March 22, 2018	
P 0.004	Preferred	February 22, 2018	March 8, 2018	March 22, 2018	
₽0.55	Common	February 28, 2019	March 14, 2019	March 26, 2019	
₽0.004	Preferred	February 28, 2019	March 14, 2019	March 26, 2019	

There were no cash dividends declared in 2020 and 2021.

4. Recent Sales of Unregistered or Exempt Securities, Including Recent Issuance of Securities Constituting an Exempt Transaction

On February 28, 2013, the Company issued One Billion Preferred Shares at an issue price of \$\frac{P}{0.20}\$ per share through a rights offering solely to its stockholders. No underwriters were involved in the offer and no commission or remuneration was paid in connection with the offer. The offer and issuance of the Preferred Shares is an exempt transaction under Section 10.1 (e) of the Securities Regulation Code since the said securities were offered and sold to the Company's stockholders exclusively and no commission or remuneration was paid in connection with the offer and sale of the securities.

On June 5, 2013, the Company issued 57,836,900 Common Shares to ABS-CBN Holdings Corporation at an issue price of \$\frac{P}{4}3.125\$ per share. The offer and issuance of the said Common Shares is an exempt transaction under Section 10.1 (k) of the Securities Regulation Code since the securities was sold to fewer than twenty (20) persons in the Philippines during any twelve-month period. On June 25, 2013, Lopez, Inc. subscribed to 34,702,140 Common Shares at a subscription price of \$\frac{P}{4}3.225\$ per share. The offer and issuance of the said Common Shares is an exempt transaction under Section 10.1 (k) of the Securities Regulation Code since the securities was sold to fewer than twenty (20) persons in the Philippines during any twelve-month period.

The Registration Statement for the issuance of the additional Common Shares has been approved by the SEC.

On February 22, 2017, the Board of Directors approved an Employee Stock Purchase Plan and an Executive Stock Purchase Plan. The ABS-CBN Employee Stock Purchase Plan was offered to rank and file employees, technical specialists and Internal Job Market members with at least one (1) year tenure, in January 2018. The maximum number of ABS-CBN common shares that was subscribed by a participant under this plan is 2,000 shares. The subscription price was at PHP29.50, which was a 15% discount on the closing price as of the offer date. The subscription price will be paid in five (5) years. The Executive Stock Purchase Plan was offered to managers and artists and members of the Board of Directors with at least one (1) year tenure. Managers and artists can subscribe up to a maximum of shares equivalent to 2.5 months of their monthly salary or income. Members of the Board of Directors can subscribe up to 100,000 shares. The subscription price for the first 2,000 shares was at PHP29.50, which was a 15% discount on the closing price as of the offer date. There was no discount on the subscription price for the shares subscribed in excess of 2,000 shares. The subscription price will be paid in 5 years. The stockholders unanimously approved the Employee Stock Purchase Plan and Executive Stock Purchase Plan on April 6, 2017, and the Securities and Exchange Commission (SEC) resolved that the issuance of said shares is exempt from the registration requirement, pursuant to Section 10.2 of the Securities and Regulation Code, on September 28, 2017. From January 22, 2018 to February 9, 2018, the Parent Company offered shares to qualified employees and executives under the ESPP and the Executive Stock Purchase Plan and as of February 22, 2018, the Company accepted a total subscription from participants of 11,391,500 common shares.

On December 18, 2020, the Board of Directors approved the ABS-CBN Stock Purchase Plans and Stock Grant Plans. The ABS-CBN Stock Purchase Plan 1 will apply to all employees who agreed to a pay reduction from September 2020 until February 2021. The ABS-CBN Stock Purchase Plan 2 will apply to all employees who agreed to a pay reduction from March to December 2021. The subscription price is based on the 45-day preceding volume weighted average price as of May 31, 2021. The ABS-CBN Stock Grant Plans will be given to employees who were promoted anytime between September 2020 to December 2021, and who did not receive any salary adjustment for the said period. There will be a holding period of six (6) months from award date. The shares may only be sold encumbered or disposed after the holding period. The stockholders unanimously approved the Employee Stock Purchase Plan and Executive Stock Purchase Plan on February 2, 2021, and the Securities and Exchange Commission (SEC) resolved that the issuance of said shares is exempt from the registration requirement, pursuant to Section 10.2 of the Securities and Regulation Code, on December 9, 2021. The shares under these Plans are subject for listing with the Philippines Stock Exchange.

PART III. FINANCIAL INFORMATION

1. Management's Discussion and Analysis of Financial Condition and Results of Operations

The Management's Discussion and Analysis of Financial Condition and the Results of Operation for the past three fiscal years are attached hereto as **Annex A.**

Key Performance Indicators

Ratios	2021	2020	2019	Formula
Current Ratio	0.94	0.66	2.61	Current Assets/Current Liabilities
Net Debt-to-Equity Ratio	1.46	0.88	0.45	Interest-bearing loans and
				borrowings less Cash and Cash
				equivalent/ Total Stockholders'
				Equity
Asset-to-equity ratio	4.35	3.43	2.55	Total Assets/ Total Stockholders'
				Equity
Interest rate coverage ratio	(3.54)	(10.57)	0.44	EBIT/ Interest Expense
Return on Equity	(46.9%)	(78.7%)	(8.5%)	Net Income/ Total Stockholders'
				Equity
Return on Assets	(10.8%)	(23.0%)	(3.3%)	Net Income/Total Asset
Profitability Ratios:				
Gross Profit Margin	15.4%	7.9%	38.6%	Gross Profit/ Net Revenue
Net Income Margin	(31.8%)	(63.2%)	(6.2%)	Net Profit/ Net Revenue

Information on Independent Accountant and other Related Matters

The principal accountants and external auditors of the Company is the accounting firm of SyCip, Gorres, Velayo & Company (SGV & Co.). The accounting firm of SGV & Co. has been the Company's Independent Public Accountants for the last five (5) years. There was no event in the past five (5) years where SGV & Co. and the Company had any disagreement with regard to any matter relating to accounting principles or practices, financial statement disclosure or auditing scope or procedure.

The Company has engaged SGV & Co., with Djole S. Garcia as the engagement partner, for the audit of the Company's books in 2021. The Company has complied with the revised SRC Rule 68, paragraph 3(b) (iv) re: rotation requirements for the external auditor.

SGV & Co. was re-elected at the scheduled Annual Stockholders' Meeting last July 29, 2021

Representatives of SGV & Co. for the current year and for the most recently completed fiscal year are expected to be present at the Annual Stockholders' Meeting. They will have the opportunity to make a statement if they desire to do so and are expected to be available to respond to appropriate questions.

The aggregate fees billed to ABS-CBN and its subsidiaries for each of the last two (2) fiscal years for professional services rendered by the external auditor are as follows:

	2021	2020
Audit Fees	Php 13,304,420	Php 13,589,420
Non-Audit Fees	Php 12,853,422	Php 25,962,697

The Audit Committee's Approval Policies and Procedures for the above services from SGV & Co., the external auditors are discussed in Section IV of the Company's Manual of Corporate Governance filed with the

Commission on May 26, 2017. The Audit Committee pre-approves all audit and non-audit services as these are proposed or endorsed before these services are performed by our independent auditor.

2. Financial Statements

The Company's Statement of Management's Responsibility and Audited Financial Statements as of December 31, 2021 is in **Annex B**. Financial Statements are prepared in accordance with SRC Rule 68, as amended and Rule 68.1.

The Schedule for Determination of Retained Earnings available for Dividend Declaration prepared in accordance with SEC Memorandum Circular No. 11 is also included in **Annex B**.

3. Changes in and Disagreements with Accountants on Accounting and Financial Disclosure

There are no changes in and disagreements with accountants on accounting and financial disclosure during the two (2) most recent fiscal years or subsequent interim period.

PART IV - MANAGEMENT AND SECURITY HOLDERS

1. Directors and Executive Officers

Board of Directors

The following are the members of the Board of Directors for 2021:

Martin L. Lopez
Augusto Almeda-Lopez
Mario L. Bautista
Randolf S. David (Independent Director)
Emmanuel S. de Dios (Independent Director)
Federico M. Garcia
Carlo L. Katigbak
Federico R. Lopez
Oscar M. Lopez
Honorio G. Poblador IV (Independent Director)
Salvador G. Tirona

Martin L. Lopez, Filipino, age 49 Chairman

Mr. Martin Lopez was appointed as a Director on April 6, 2017. He was elected as Chairman of the Board on April 19, 2018. He is responsible for setting the Company's strategic direction. Prior to joining the Company, he was Vice President and Chief Information Officer of Meralco. He was also the President of e-Meralco Ventures, Inc. (eMVI), a wholly owned subsidiary of Meralco. He is a graduate of Menlo College in California with a degree in Business Administration. He completed the Executive MBA Program from the Asian Institute of Management.

Augusto Almeda-Lopez, Filipino, age 93 Vice-Chairman

Mr. Augusto Almeda Lopez became a Director on April 27, 1988 and has served as Vice Chairman since 1989. He also serves as Director of the First Philippine Holdings Corporation (FPHC), First Philippine Industrial Corporation (FPIC), and ADTEL Inc. He is the Board Chairman of his family's company, ACRIS Corporation. He is an Alumnus of De La Salle College, Ateneo de Manila, and the University of the Philippines College of Law Class 1952. He has attended several Business Seminars including the Advance Management Program at Harvard Business School in 1969.

Carlo L. Katigbak, Filipino, age 52 President and Chief Executive Officer

Mr. Carlo L. Katigbak was appointed President and Chief Executive Officer of the Company effective January 1, 2016. Mr. Katigbak became a Director on May 5, 2016. He has almost 30 years of experience in business, spanning financial management, business operations, corporate planning and general management. He began his career as a financial analyst with First Pacific Capital Corporation in 1992. Joining SKY Cable in 1994 as a Corporate Finance Manager, he eventually held various positions in Corporate Planning, Provincial Operations and Finance. In 1998, he served as the first Managing Director of Pilipino Cable Corporation. He was appointed Managing Director of ABS-CBN Interactive the following year, and led the Company's pioneering efforts in various digital services such as mobile downloads, interactive television, online advertising and online video-on-demand. In 2005, he returned to SKY Cable as Managing Director. In 2015, he was appointed as Chief Operating Officer of the Company. Mr. Katigbak holds a degree in Bachelor of Science in Management Engineering from the Ateneo De Manila University, and has completed the Advanced Management Program at Harvard Business School in 2009.

Emmanuel S. de Dios, Filipino, age 68 Board Member, Independent Director

Mr. Emmanuel S. de Dios was appointed as independent director on April 23, 2013. Mr. de Dios has been a Professor of Economics at the University of the Philippines School of Economics since 1989. He is also the President of Human Development Network (Philippines) since July 2012. He was the Dean of the University of the Philippines School of Economics from 2007 to 2010. He was a member of the Board of Advisers to the Board of Directors of the Company from 2011 until his election as an Independent Director in 2013. He became chair of the Board of Trustees of Pulse Asia Research, Inc. as of 2016. He received his AB Economics degree from the Ateneo de Manila University (cum laude) in 1978 and his Ph.D. in Economics from the University of the Philippines in 1987. He pursued post-doctoral studies at the Universität Konstanz in Germany from 1987 to 1988 and is the author or editor of various books, monographs, articles and reviewers in economics.

Federico M. Garcia, Filipino, age 77 Board Member

Mr. Garcia has been a Director of ABS-CBN, since his appointment on September 2, 1992. He was also a consultant for radio and television broadcasting from January 2006 to present. Mr. Garcia is currently the Chairman of Programming Committee and a member of Compensation Committee for the Chairman and CEO and Risk Management Committee. Mr. Garcia was the President of ABS-CBN from 1997 to 2003. Prior to his appointment as President, Mr. Garcia was Executive Vice President and General Manager of ABS-CBN from 1987 to 1998. He also worked as a TV Sales Executive with ABS-CBN in 1966 until Martial Law. Before rejoining the Company in 1987, he was Executive Vice President of GMA Network, managing its marketing and programming activities. He attended the College of Business Administration at the University of the Philippines. Mr. Garcia is a recipient of various Philippine broadcasting industry awards.

Federico R. Lopez, Filipino, age 60 Board Member

Mr. Federico Lopez has served as Director of the Company since August 25, 1999. Mr. Lopez is Chairman and Chief Executive Officer of First Philippine Holdings Corporation (FPH), First Gen Corporation (First Gen) and Energy Development Corporation (EDC). First Gen and EDC are publicly listed power generation companies that are into clean and indigenous energy and are part of the FPH portfolio. He is currently the Vice Chairman of Rockwell Land Corporation. An advocate of the environment, Mr. Lopez is the Chairman of the Oscar M. Lopez Center for Climate Change Adaptation and Disaster Risk Management Foundation (The OML Center) and the Sikat Solar Challenge Foundation, Inc. The OML Center is the result of the advocacy of the Lopez family for environmental protection and public service. He is also a member of the Board of Trustees of World Wildlife Fund Philippines, Philippine Disaster Recovery Foundation and the Forest Foundation Philippines. Mr. Lopez is a member of the World Presidents Organization, Asia Business Council, ASEAN Business Club, New York Philharmonic International Advisory Board, Management Association of the Philippines, Philippine Chamber of Commerce and Industry, European Chamber of Commerce of the Philippines and Makati Business Club. Mr. Lopez graduated with a Bachelor of Arts degree, major in Economics and International Relations (cum laude) from the University of Pennsylvania, U.S.A. in 1983.

Oscar M. Lopez, Filipino, age 92 Board Member

Mr. Oscar M. Lopez has served as a Director of ABS-CBN since July 1966. He also serves as Chairman Emeritus to First Philippine Holdings Corp., Lopez Holdings Corporation, First Gen Corporation, Energy Development Corp., Rockwell Land Corp., First Philippine Industrial Park, among others. He was Management Association of the Philippines' Management Man of the Year 2000. He was the first Filipino businessman to be awarded the most prestigious Officer's Cross of the Order of Merit of the Federal Republic of Germany in 2005. He was a recipient of The Outstanding Filipino (TOFIL) Award in the field of Business for the year 2009. Mr. Lopez has a Master's Degree in Public Administration from the Littauer School of Public Administration at the Harvard University (1955), where he also earned his Bachelor of Arts degree, cum laude, in 1951.

Mario L. Bautista, Filipino, age 68 Board Member and General Counsel

Mr. Bautista has been appointed as a Director of ABS-CBN effective September 2020. He is also the General Counsel of ABS-CBN, and was a member of the Board of Advisors of the Company from 2011 to 2020. He is also a Board Adviser of First Philippine Holdings Corporation. He is a Founding Partner of the Poblador Bautista and Reyes Law Office and has been its Managing Partner since 1999. He sits in the board of directors and acts as corporate secretary in several companies. Mr. Bautista graduated with a Bachelor of Arts Degree in Communication Arts from the Ateneo de Manila University in 1975. He obtained his Bachelor of Laws Degree from the University of the Philippines in 1979 and ranked sixth in the Bar Examinations of that year. He was a Professor of Criminal Law at the Ateneo de Manila School of Law.

Salvador G. Tirona, Filipino, age 67 Board Member

Mr. Salvador G. Tirona has served as a Director of the Company since July 28, 2010. He is the President and Chief Operating Officer and concurrently, Chief Finance Officer of Lopez Holdings Corporation. He initially joined Lopez Holdings Corporation as its Chief Finance Officer in September 2005 and held this position until his appointment to his current position in 2010. He was formerly a Director and the Chief Finance Officer of Bayan Telecommunications, Inc. He joined the Lopez Group in 2003 as the Chief Finance Officer of Maynilad Water Services, Inc. He holds a Bachelor's degree in Economics from the Ateneo de Manila University and a Master's degree in Business Administration from the same university.

Randolf S. David, Filipino, age, 76 Board Member, Independent Director

Mr. Randolf S. David is professor emeritus of sociology at the University of the Philippines in Quezon City, where he retired as Full Professor in 2010. He was educated at the University of the Philippines and the University of Manchester. He has published five books and has lectured extensively in various universities in the Philippines and abroad. He was visiting scholar at the Ryukoku Buddhist University in Kyoto in 1991 and visiting lecturer at the National Autonomous University of Mexico in 1996. In the wake of the 1986 EDSA people power revolution, he started a second career in media, hosting a multi-awarded public affairs TV talk show in the Filipino language from 1986 to 2003. His column, "Public Lives," has appeared in the Philippine Daily Inquirer since 1995. Recognized as one of the country's leading public intellectuals, he has been honored for his work in the mass media, the social sciences, and education. He is the recipient of an honorary doctorate in humanities from the Ateneo de Naga University, the Ozanam Award from the Ateneo de Manila University, and, in 2019, the Grand Prize from the Fukuoka Asian Prize of Japan. He was a member of the Board of Advisors to the Board of Directors of the Company from 2011 to July 2021. He was elected as an Independent Board of Director of the Company on July 29, 2021.

Honorio G. Poblador IV, Filipino, age,52 Board Member, Independent Director

Mr. Honorio Poblador IV has deep experience in investment banking and private equity from Credit Suisse First Boston, Morgan Stanley Private Equity, Iron Capital Management, and Rothschild. He is the Founder and

Managing Partner of The Navegar Fund. He is a Director for entities under The Bistro Group and Bo's Coffee. He is also a Director of Camp Resources and Asia Digital Holdings. He holds a Bachelor's degree in Management Economics 24 from the Ateneo de Manila University and a Master's degree in Business Administration from Columbia University. He was a member of the Board of Advisors to the Board of Directors of the Company from 2014 to July 2021. He was elected as an Independent Board of Director of the Company on July 29, 2021.

Independent Directors of the Board

The Independent Directors, Mr. David, Mr. Poblador and Mr. de Dios, are independent of management and free from any business or other relationship, which could, or could reasonably be perceived to, materially interfere with their exercise of independent judgment in carrying out their responsibilities as directors of the Company.

Specifically, Mr. David, Mr. Poblador and Mr. de Dios: (i) are not directors or officers or substantial stockholders of the Company or its related companies or any of its substantial shareholders (other than as independent directors of any of the foregoing); (ii) are not relatives of any director, officer or substantial shareholder of the Company, or any of its related companies or any of its substantial shareholders; (iii) are not acting as nominees or representatives of a substantial shareholder of the Company, or any of its related companies or any of its substantial shareholders; (iv) have not been employed in any executive capacity by the Company, or any of its related companies or by any of its substantial shareholders within the last two (2) years; (v) are not retained as professional advisers by the Company, any of its related companies or any of its substantial shareholders within the last two (2) years, either personally or through their firms; (vi) have not engaged and do not engage in any transaction with the Company or with any of its related companies or with any of its substantial shareholders, whether by themselves or with other persons or through a firm of which they are partners or companies of which they are directors or substantial shareholders, other than transactions which are conducted at arm's length and are immaterial; (vii) do not own more than two percent of the shares of the Company and/or its related companies or any of its substantial shareholders; (viii) are not affiliated with any non-profit organization that receives significant funding from the Company or any of its related companies or substantial shareholders; and (ix) are not employed as executive officers of another company where any of the Company's executives serve as directors. Mr. David, Mr. Poblador and Mr. de Dios do not possess any of the disqualifications enumerated under the Code of Corporate Governance and SEC Memorandum Circular No. 19, Series of 2016.

Executive Officers

The following are the officers of the Corporation for FY2021

Maria Luisa S. Alcaneses, Filipino, age 51 Data Privacy Officer

Ms. Alcaneses has more than 25 years of IT auditing and operations experience. Prior to being appointed as Data Privacy Officer, she was the Head of ABS-CBN's IT and Technical Audit, where she was responsible for managing all application systems and IT general controls review and technical process reviews covering ABS-CBN and its Subsidiaries, ABS-CBN Foundation, and Sky Cable. Prior to joining ABS-CBN in 2009, she was with an external audit firm, PricewaterhouseCoopers (PWC) in Dublin, Ireland as Systems Process Assurance Manager where she was the lead manager for the TICE (Technology, Information, Communication and Entertainment) industry. She graduated from University of Santo Tomas with a degree of B.S. Mathematics major in Computer Science. Among her global certifications include: Certified Data Privacy Solutions Engineer (CDPSE), Certified Ethical Hacker (CEH), Certified Information Systems Auditor (CISA), and Certified in Risk and Information Systems Control (CRISC). She is also a member of the Advisory Council of PNP's Anti-Cybercrime Group.

Roberto V. Barreiro, Filipino, age 60 Chief Partnership Officer

As Chief Partnership Officer, Mr. Barreiro leads the efforts in establishing and managing key parterships with entities that can benefit ABS-CBN. Mr. Barreiro brings with him years of experience in the broadcasting and entertainment industry, having served among others, as Chief Operating Officer of TV5 Network, Inc., Head of Television Group of GMA Network, Inc., President of GMA Marketing and Productions, Inc. and President of

Audiovisual Communicators, Inc. (Monster Radio RX 93.1). He currently sits as a member of the Board Trustees of the Kapisanan ng mga Broadkaster sa Pilipinas. Mr. Barreiro attended college at the University of the Philippines and De La Salle University. He also was a 2001 Ten Outstanding Young Men (TOYM) Awardee for Public Service in Broadcast Media

Ma. Rosario S. Bartolome, Filipino, age 51

Head, Integrated Marketing and Customer Experience

Ms. Bartolome is the Head of Integrated Marketing and Customer Experience. Prior to this, she held the positions of President & CEO of Play Innovations, Inc. (PII) and ABS-CBN Themed Experiences Inc., and Head of ABS-CBN Integrated Marketing. Ms. Bartolome brings with her more than 21 years of experience in integrated communications planning and media marketing. She is recognized locally and internationally for her innovative and cutting edge media solutions that have shaped the Philippine media landscape. Prior to joining ABS-CBN, she was the Managing Director of Carat Philippines and was Vice President of Universal McCann Philippines. Ms. Bartolome graduated from the Ateneo de Manila University with a degree in Communication Arts. In 2016, she completed the IAAPA Attraction Managers Program and Harvard Business School's Advanced Management Program.

Ernilda L. Bayani, Filipino, age 53

Head, Human Resources and Organization Development

Ms. Bayani is the Company's Head for Human Resources and Organization Development since 2019. As Head, Ms. Bayani drives the strategic initiatives of the division to ensure alignment with corporate strategies. Ms. Bayani has over 24 years of experience in Human Resources management handling various leadership roles in the Company and others. Her expertise in HR systems, compensation and benefits facilitated the establishment, review, and upgrading of various enterprise-wide HR Systems in the Company. Ms. Bayani graduated from University of the Philippines with a Bachelor's Degree in Psychology. She also graduated from University of the Philippines with a Master's Degree in Labor and Industrial Relations in 2003.

Aldrin M. Cerrado, Filipino, age 52 Head, Global

Mr. Cerrado was appointed Head, Global on February 1, 2021. Prior to this appointment, he was the corporation's compliance officer while concurrently serving as the Chief Financial Officer of ABS-CBN Corporation since 2013. Prior to joining ABS CBN in July 1, 2012, Mr. Cerrado was a Partner in SyCip Gorres Velayo & Co. He is a certified public accountant with close to 25 years of experience in providing independent assurance on financial and non-financial information on companies in various industries, including media and entertainment. His previous roles include transaction advisory partner focused on providing transaction support services, which included financial and commercial due diligence work and merger and acquisitions advisory work. Mr. Cerrado completed his Bachelor's degree in Business Administration from the University of Santo Tomas in 1991. He obtained his Master in Business Management degree, with distinction, from the Asian Institute of Management in 1998.

Kane Errol C. Choa, Filipino, age 49

Head, Integrated Corporate Communications

Mr. Choa is currently the head of the Integrated Corporate Communications of ABS-CBN. He is a communication leader with extensive experience in media and public relations. He also serves as the recognition director of the International Association of Business Communicators (IABC) Asia Pacific, as an adviser to the International Association of Business Communicators (IABC) Philippines, vice president of Anak TV, a trustee of the Quezon City Tourism Council, and a member of the Standards Authority of the Kapisanan ng mga Brodkaster ng Pilipinas. He writes a column for The Philippine Star and teaches part-time at the University of Santo Tomas. He obtained his Master of Science degree in Media and Communications with Merit from The London School of Economics and Political Science in 2005 as a British Chevening scholar.

Carmela Grace C. Del Mundo, Filipino, age 50 Head. Internal Audit

Carmela Grace Del Mundo is currently the head of the Internal Audit Division of ABS-CBN. She has over 25 years of experience in internal audit, finance operations and risk management. Prior to her role as the Head of Internal Audit, she was the Head of Financial and Operations Audit, where she was responsible for overseeing and managing financial and operations review of ABS-CBN and its subsidiaries, Sky Cable and ABS

CBN Lingkod Kapamilya Foundation. Prior to joining ABS-CBN, she was with Bayan Telecommunications Inc. as Audit Manager, was a Finance Officer at Asea Brown Boveri Inc. and a Technical Staff Consultant at Sycip Gorres and Velayo and Co. She graduated from De La Salle University with degrees of Bachelor of Arts in Asian Studies and Bachelor of Science in Accountancy. She also completed the Advanced Management Program in the Asian Institute of Management. Carmela is a Certified Public Accountant, Certified Internal Auditor, Certified Fraud Examiner and Certified Forensic Accountant.

Roberto G. Labayen, Filipino, age 61

Head, Integrated Creative Communication Management

Mr. Labayen spent 21 years in advertising prior to joining ABS-CBN in 2004. He started as a copywriter and rose to the rank of Managing Partner and Executive Creative Director. He also served the advertising industry as President of the Creative Guild of the Philippines. Today, his Division articulates the ABS-CBN vision of service to the Filipino through their work in promoting ABS-CBN's image and its entertainment, news, sports and advocacy programs. In 2014, the 4A's-P and the Creative Guild gave him the Lifetime Achievement Award. Mr. Labayen obtained his degree of Bachelor of Arts in Sociology from Bicol University. He took Masters in Mass Communication at the University of the Philippines.

Olivia M. Lamasan, Filipino, age 58

Managing Director, ABS-CBN Film Productions, Inc. (Star Cinema)

Ms. Lamasan was appointed Managing Director of ABS-CBN Films effective January 15, 2018. After a stint doing Line Production for Regal Films and Vision Films, she joined ABS-CBN in 1987 as Supervising Producer for Going Bananas, and Executive Producer for the Sharon Cuneta Show. Ms. Lamasan was the co-creator of "Maalala Mo Kaya," becoming its Supervising Producer, Creative Head, and eventually Writer/Director. As Head of Star Cinema Creative Department and its premier director, Ms. Lamasan drives the creative development and supervision of all Star Cinema movies, and its Training Department. As Creative Head/Consultant of Star Creatives TV, she was the creative force that helped shape ABS-CBN drama programs. Ms. Lamasan graduated from Miriam College, with a Bachelor of Arts degree in Communication Arts.

Dennis Marco A. Liquigan, Filipino, age 52 Head, ABS-CBN Music

Mr. Liquigan was appointed as Head of ABS-CBN Music (formerly Star Music) in 2013. Prior to becoming Head of ABS-CBN Music, he held various positions in ABS-CBN, starting as a Researcher, then as a Segment Producer for Showbiz Lingo, an Executive Producer for The Buzz, and rising up the rank as Promo Director for Star Cinema. He graduated from the University of Santo Tomas with a Bachelor of Arts degree in Communication Arts.

Eugenio Lopez IV, Filipino, age 42 Head, Digital

Mr. Lopez is the Head of Digital of ABS-CBN Corporation. Prior to this appointment, Mr. Lopez has spent the past 4 years in Sky Cable in various capacities: Customer Engineering, Project Management Office, and Program Owner for Business Transformation. Prior to this, he spent 4 years with Energy Development Corporation in the Information Technology Group as its IT Integration Manager where he led the management of EDC's Central IT Group. He graduated with a degree in Bachelor of Arts (BA) in Psychology and completed Master's in Business Administration (MBA) in Notre Dame de Namur University.

Raymund Martin T. Miranda, Filipino, age 59

Chief Strategy Officer, Chief Risk Management Officer, Compliance Officer

Mr. Miranda has been an Asia-Pacific media executive and strategist throughout most of his professional career.. Mr. Miranda has served as Chief Strategy Officer of ABS-CBN Corporation since August 2012. He was appointed Chief Risk Management Officer in a concurrent capacity on November 2012. Prior to his appointment with ABS-CBN, he was a consultant for the company for various projects. Mr. Miranda served as the Managing Director, Global Networks Asia-Pacific of NBCUniversal from 2007 to 2011, heading the entertainment channels division of NBCUniversal across 33 countries. Before that, he spent a year in Manila as the President/CEO of Nation Broadcasting Corporation (92.3xFM) and Head of Strategy and Content for Mediaquest Holdings, Inc. From 1998 to 2006, he was with The Walt Disney Company in Singapore and Manila as Managing Director South East Asia for Walt Disney International, Managing Director for South East

Asia/Korea for Walt Disney Television International and the Head of Radio Disney Asia. He started his career in FM radio before joining the GMA Network group in 1987. He was named Vice-President, Creative Services of GMA Network, Inc. in 1992. Mr. Miranda took up degrees in Bachelor of Science in Biology and Bachelor of Arts in Communication at the University of the Philippines.

Ma. Regina E. Reyes, Filipino, age 59 Head, Integrated News and Current Affairs

Ms. Reyes is responsible for all newsgathering, content and strategic direction of the News and Current Affairs Division of ABS-CBN. She has over 30 years of solid experience as a broadcast journalist. She joined ABS-CBN in 1986 as a Production Assistant, rose from the ranks to become Executive Producer and Head Writer of the award-winning "The World Tonight" and other special events, and eventually, Director for News Production. Prior to her appointment as Head of News and Current Affairs, Ms. Reyes was ABS-CBN'S North America News Bureau Chief from 2002 to 2010. In 2007, she was named by the Filipina Women's Network as one of the 100 Most Influential Filipino Women in the U.S. Ms. Reyes received her Bachelor of Arts in Broadcast Communication from the University of the Philippines. Under her leadership for the past decade, ABS-CBN News pivoted to a digital-first organization, pursued data analytics-driven reporting and produced award-winning documentaries. She continues to provide editorial oversight on TV Patrol and other programs, and leads the operations of cable news channels Teleradyo and ANC.

Ricardo B. Tan, Jr., Filipino, age 57 Group Chief Financial Officer

Mr. Tan was appointed as Group Chief Financial Officer in April 2020. He joined ABS-CBN in 2013 as the Head of Corporate Treasury and Investor Relations. Before joining ABS-CBN Corporation, he was the Chief Financial Officer of Vista Land & Lifescapes Inc. where he was employed for over five (5) years. He has also worked for the Philippine government (International Finance Group of the Department of Finance), Philippine Airlines (finance division), Philippine Long Distance Telephone Company (in various divisions as Vice President regulatory management, investor relations, and strategic planning), and as a consultant for the Asian Development Bank. Mr. Tan obtained his BSc. degree in Monetary Economics from the London School of Economics in 1986, and MBA degree (Finance and International Business) from the University of Chicago Booth School of Business in 1991.

Rossana H. Trinidad, Filipino, age 59 Head, Integrated Sales

Ms. Trinidad was appointed as Head, Integrated Sales in January 2020. She joined ABS-CBN Corporation in 2008 as the Head of Sales Strategic Planning. At this time, she was tasked to drive strategic revenue planning/maximization through utilizing different platforms. Thereafter, from 2012 to 2019 she held the position of Head of Channel 2 & Strategic Planning. For this role, she established strategic partnerships with agencies and client advertisers. Ms. Trinidad graduated from De La Salle University with a Bachelor of Science Degree in Applied Math in 1984.

Ms. Trinidad has several years of experience in the media and advertising industry. She was previously President & CEO of ZenithOptimedia Philippines, Media Planning Director for Stracom Mediavest, and Media Director for Strategic planning in Jimenez d'Arcy.

Antonio S. Ventosa, Filipino, age 59

President and Chief Operating Officer, Sky Cable

Mr. Ventosa joined the Company in 2006 as Head of Corporate Marketing. In November 2015, he was appointed COO of Sky Cable Corporation and in June 2017 was appointed President. In his over 15 years with ABS-CBN, immediately prior to his appointment to Sky, Mr. Ventosa was the OIC of Access Group and concurrent Head of ABS-CBN's Narrowcast group consisting of ABS-CBN Sports, ABS-CBN Publishing, and Creative Programs, Inc. He was involved with the launch of ABS-CBN TV+, the group's DTT service and managed over 20 TV channels, magazines and digital brands.

Prior to ABS-CBN, he was managing director of Leo Burnett Manila, president of ARC Worldwide & Blackpencil Advertising and regional account director with Leo Burnett Asia. He also took on roles with industry organizations as chairman and president of the Association of Accredited Advertising Agencies of the Philippines, a board director of AdBoard, chairman of the Standards of Trade Practices Committee of the AdBoard, executive vice president of the Kapisanan ng mga Broadkaster ng Pilipinas, and the founding

chairman of the Araw Values Awards. He is currently a member of the Advisory Board of UA&P Tambuli Awards and a board director of Knowledge Channel. Mr. Ventosa obtained his degree of Bachelor of Science in Marketing from De La Salle University

Ma. Socorro V. Vidanes, Filipino, age 59 Chief Operating Officer, Broadcast

Ms. Vidanes was appointed as Chief Operating Officer, Broadcast on February 1, 2016. In November 2020, she was also appointed as concurrent Head of Creative Programs, Inc. Prior to this, Ms. Vidanes was Head of Free TV, Head of Channel 2 Mega Manila, and Managing Director for ABS-CBN TV Production. She has been with ABS-CBN since 1986, starting as an Associate Producer and has since then been involved in the production of all types of programs – talk shows, variety, reality, game, comedy and drama. Ms. Vidanes obtained her degree of Bachelor of Arts in Communication Arts from the Ateneo de Manila University. She has also completed the Advance Management Program at Harvard Business School in 2014.

Other Corporate Officers

The following are the other corporate (non-executive) officers of the Company:

Enrique I. Quiason, Filipino, age 61 Corporate Secretary

Mr. Enrique I. Quiason was appointed as Corporate Secretary in 2015. He has been the Assistant Corporate Secretary of the Company since 1993. He received a Bachelor of Science degree in Business Economics and a Bachelor of Laws degree from the University of the Philippines, and a Master of Laws degree in Securities Regulation from Georgetown University. He is a senior partner of the Quiason Makalintal Barot Torres Ibarra Sison & Damaso Law Office. He is the corporate secretary of FPHC, LHC, Lopez, Inc., Rockwell Land Corporation, ABS-CBN Holdings, Inc., and Sky Cable Corporation.

Marifel G. Gaerlan-Cruz, Filipino, age 55 Assistant Corporate Secretary

Ms. Gaerlan-Cruz was appointed as Assistant Corporate Secretary in 2015. She was the Head for Contracts and Corporate Services since 2006, and the Head of the Legal Services Department of the Company and its subsidiaries until August 2020. She received her Bachelor of Arts in History (cum laude) from the University of the Philippines, and her Juris Doctor degree (second honors) from the Ateneo de Manila School of Law.

Family Relationships

Mr. Oscar M. Lopez is the brother of the late Mrs. Presentacion L. Psinakis and Manuel M. Lopez. He is the uncle of Mr. Eugenio L. Lopez III and the father of Mr. Federico R. Lopez. Mr. Eugenio L. Lopez III and Mr. Federico R. Lopez are first cousins.

Mr. Rafael L. Lopez is the brother of Eugenio L. Lopez III. Mr. Martin L. Lopez is the cousin of Eugenio L. Lopez III and the son of Mr. Manuel M. Lopez. Mr. Carlo L. Katigbak is a cousin of Mr. Martin L. Lopez. Eugenio Lopez IV is the son of Eugenio Lopez III.

Significant Employees

The Company considers its entire workforce as significant employees. Everyone is expected to work together as a team to achieve the company's goals and objectives.

Changes in Control

There have not been any arrangements that have resulted in a change in control of the Company during the period covered by this report. The Company is not aware of the existence of any voting trust arrangement among the shareholders.

Involvement of Directors and Officers in Certain Legal Proceedings

For the past five (5) years up to May 15, 2022 the Company is not aware of any bankruptcy proceedings filed by or against any business of which a director, person nominated to become a director, executive officer, or control person of the Company is a party or of which any of their property is subject.

For the past five (5) years up to May 15, 2022, the Company is not aware of any conviction by final judgment in a criminal proceeding, domestic or foreign, or being subject to a pending criminal proceeding, domestic or foreign, of any of its director, person nominated to become a director, executive officer, or control person, except for People of the Philippines v. Tulfo et. al., a libel case filed and still pending against Eugenio Lopez III, in his former capacity as President and CEO of the Company.

For the past five (5) years up to May 15, 2022, the Company is not aware of any order, judgment, or decree not subsequently reversed, superseded, or vacated, by any court of competent jurisdiction, domestic or foreign, permanently or temporarily enjoining, barring, suspending, or otherwise limiting the involvement of a director, person nominated to become a director, executive officer, or control person of the Company in any type of business, securities, commodities, or banking activities.

For the past five (5) years up to May 15, 2022, the Company is not aware of any findings by a domestic or foreign court of competent jurisdiction (in a civil action), the Commission or comparable foreign body, or a domestic or foreign exchange or electronic marketplace or self-regulatory organization, that any of its director, person nominated to become a director, executive officer, or control person has violated a securities or commodities law.

2. Executive Compensation

Information as to the aggregate compensation paid or accrued during the last three (3) fiscal years and to be paid in the ensuing fiscal year to the Company's chief executive and four (4) other most highly compensated executive officers as follows:

	SUMMARY COMPENSATION TABLE						
Annual Compensation - 2019 to 2021 Actual and 2022 Estimated Chief Executive and most highly compensated executive officers							
	2019	2020	2021	2022E			
Salaries (Guaranteed)	252,351,834 ¹	175,791,602 ²	147,471,967 ³	190,514,158 4			
Bonuses	-	-	-	-			
Others: Employee Stock Plan (compensation for voluntary paycuts over last 16 months)				85,166,457			
	252,351,834	175,791,602	147,471,967	275,680,615			
	Dyogi, Laurenti M Endrinal, Roldeo Katigbak, Carlo L Lamasan, Olivia M Valdueza, Rolando P Vidanes, Ma. Socorro	Cerrado, Aldrin Dyogi, Laurenti Endrinal, Roldeo Katigbak, Carlo L Vidanes, Ma. Socorro	Katigbak, Carlo L Lopez, Martin Miranda, Raymund Ventosa, Antonio Vidanes, Ma. Socorro				

	Managers and Up*							
2019 2020 2021s 2022s								
Salaries (Guaranteed)	2,348,446,660 1	1,179,176,253 ²	1,172,747,186 ³	1,166,231,664				
Bonuses	-	-	-	-				
Others:(Employee Stock Plan - compensation for voluntary paycuts over last 16 months, Commissions, other cash ben)		27,672,919	28,383,454 ⁵	148,433,857				
	2,348,446,660	1,206,849,171	1,201,130,640	1,314,665,521				

Notes to the tables:

- 12019 Salaries (Guaranteed) includes 13th and 14th month pay amounting to P59,082,175
- 2 **2020** Salaries (Guaranteed) (a) reflects voluntary paycuts (b) includes 13th and 14th month pay amounting to P28,214,396 and taxable allowance of P9,200,752
- ³**2021** Salaries (Guaranteed) reflects voluntary paycuts
- ⁴**2022E** Salaries (Guaranteed), paycuts are no longer implemented; There has been no salary increase across the company since 2019. The figures for 2022E include the Employee Stock Plan that allowed employees to own shares of the company as compensation for voluntary pay cuts that they took to help the company.
- ⁵ Includes per diem of Directors

Compensation of Directors

Each Board Director receives a set *per diem* amount of P40,000 per board meeting and P20,000 per committee meeting attended. In terms of profit sharing and bonuses, the total yearly compensation of directors shall not exceed 10% of the net income before income tax of the Company during the preceding year. For 2021, the Board of Directors' fees and other compensation are included in the Summary Compensation table of Part IV Item 2.

3. Security Ownership of Certain Beneficial Owners and Management

Security Ownership of Certain Records and Beneficial Owners as of December 31, 2021

Title Of class	Name and Address of Record Owner	Name of Beneficial Owner and Relationship with Record Owner	Citizenship	No. of Shares Held	% of Class	% of Outstanding
Common	Lopez, Inc. 5/F Benpres Bldg, Exchange Road cor Meralco Ave., Pasig City	Lopez, Inc.	Filipino	480,933,747	56.31%	25.64%

^{*}Managers and up - including all other Officers and Directors

Title Of class	Name and Address of Record Owner	Name of Beneficial Owner and Relationship with Record Owner	Citizenship	No. of Shares Held	% of Class	% of Outstanding
Common	PCD Nominee	ABS-CBN	Filipino	271,328,630	31.77%	14.47%
	Corporation*	Holdings				
	G/F Makati Stock	Corporation				
	Exchange Bldg., Ayala Ave.,					
	Makati City					
Preferred	Lopez, Inc.	Lopez, Inc.	Filipino	987,130,246	98.71%	52.64%
	5/F Benpres Bldg,					
	Exchange Road cor					
	Meralco Ave., Pasig City					

^{*}PCD Nominee Corporation is not related to the Company

The preferred shares are voting and every holder of preferred shares shall be entitled to one vote for each share of preferred stock held as of the established record date.

Lopez, Inc. is the holding company of the Lopez family. It is owned by the respective holding companies of the families of the late Eugenio Lopez, Jr., Oscar M. Lopez, the late Presentacion L. Psinakis and Manuel M. Lopez. It has issued Philippine deposit receipts covering the shares in the Company registered and beneficially owned by it in favor of Lopez Holdings Corporation (formerly: Benpres Holdings Corporation).

In connection with the 2021Annual Stockholders' Meeting, Martin L. Lopez, was named and appointed to exercise the voting power of Lopez Inc.'s shares in ABS-CBN Corporation.

The 271,328,630 common shares under the name of PCD Nominees Corporation are held for ABS-CBN Holdings Corporation (ABS-CBN Holdings) and represent the underlying shares covered by Philippine Deposit Receipts (PDRs) issued by ABS-CBN Holdings. ABS-CBN Holdings is owned 59.75% by Lopez, Inc. and 40.25% by Oscar M. Lopez, Manuel M. Lopez, Salvador G. Tirona, Emmanuel S. De Dios, Benjamin R. Lopez, Jose C. Vitug and Eugenio Lopez III. The shares in the Company registered and beneficially owned by it are covered by Philippine Depositary Receipts (PDRs) which gives the holder thereof the right to delivery or sale of the underlying share. The PDRs are listed with the PSE.

In connection with the 2021 Annual Stockholders' Meeting, Martin L. Lopez was named and appointed to exercise the voting power of ABS-CBN Holdings' shares in ABS-CBN Corporation.

Other than the stockholders identified above, as of December 31, 2021 there are no other stockholders other than participants under PCD account who own more than 5% of the voting securities.

There are no foreign shareholders.

Security Ownership of Management as of December 31, 2021:

As of December 31, 2021, the Company's directors and senior officers owned an aggregate of 1,767,500 shares of the Company, equivalent to 0.21% of the Company's total issued and outstanding capital stock.

Title of Class	Stockholder Name and Position	Nature of Beneficial Ownership	Citizenship	Number of Shares Held	Percent Held
Common	Martin L. Lopez Chairman	Direct	Filipino	89,659	0.01%

Title of Class	Stockholder Name and Position	Nature of Beneficial Ownership	Citizenship	Number of Shares Held	Percent Held
Common	Augusto Almeda-Lopez Vice-Chairman	Direct/Indirect	Filipino	253,888	0.03%
Common	Oscar M. Lopez Director	Direct	Filipino	63,605	0.01%
Common	Carlo L. Katigbak Director, President and Chief Executive Officer	Direct	Filipino	249,500	0.03%
Common	Federico R. Lopez Director	Direct	Filipino	1	0.00%
Common	Randolf S. David Independent Director	Direct	Filipino	1	0.00%
Common	Salvador G. Tirona Director	Direct	Filipino	22,002	0.00%
Common	Federico M. Garcia Director	Direct	Filipino	13,898	0.00%
Common	Honorio G. Poblador IV Independent Director	Direct	Filipino	16,000	0.00%
Common	Emmanuel S. De Dios Independent Director	Direct	Filipino	1	0.00%
Common	Mario L. Bautista Director and General Counsel	Direct	Filipino	29,000	0.00%
Common	Roberto V. Barreiro Head, Corporate Partnerships	Direct	Filipino	0	0.00%
Common	Ma. Rosario S. Bartolome Head, Integrated Marketing and Customer Experience	Direct	Filipino	80,000	0.01%
Common	Ernilda L. Bayani Head, Human Resources and Organizational Development	Direct	Filipino	39,000	0.00%
Common	Aldrin M. Cerrado Head, Global	Direct	Filipino	25,000	0.00%
Common	Kane Errol C. Choa Head, Integrated Corporate Communications	Direct	Filipino	2,000	0.00%
Common	Maria Luisa S. Alcaneses Data Privacy Officer	Direct	Filipino	1,054	0.00%
Common	Carmela Grace C. Del Mundo Head, Internal Audit	Direct	Filipino	6,000	0.00%
Common	Roberto G. Labayen	Direct	Filipino	71,000	0.01%

Title of Class	Stockholder Name and Position	Nature of Beneficial Ownership	Citizenship	Number of Shares Held	Percent Held
	Head, Creative Communication Management				
Common	Olivia M. Lamasan Managing Director, ABS- CBN Film Productions, Inc.	Direct	Filipino	140,040	0.02%
Common	Dennis Marco A. Liquigan Head, Star Music	Direct	Filipino	65,788	0.01%
Common	Eugenio Lopez IV Head, Digital	Direct	Filipino	27,500	0.00%
Common	Raymund Martin T. Miranda Chief Strategy Officer, Chief Risk Management Officer and Compliance Officer	Direct	Filipino	139,900	0.02%
Common	Ma. Regina E. Reyes Head, Integrated News and Current Affairs	Direct	Filipino	35,048	0.00%
Common	Ricardo B. Tan, Jr. Group Chief Financial Officer	Direct	Filipino	91,500	0.01%
Common	Rossana H. Trinidad Head, Integrated Sales	Direct	Filipino	10,000	0.00%
Common	Antonio S. Ventosa Chief Operating Officer, Sky Cable, and Concurrent Head, Narrowcast	Direct	Filipino	45,000	0.01%
Common	Ma. Socorro V. Vidanes Chief Operating Officer, Broadcast	Direct	Filipino	239,500	0.03%
Common	Enrique I. Quiason Corporate Secretary	Direct	Filipino	9,615	0.00%
Common	Marifel Gaerlan-Cruz Assistant Corporate Secretary	Direct	Filipino	2,000	0.00%
	Total Security Ownership of Directors and Management			1,767,500,	0.21%

None of the members of the Company's directors and management owns 2% or more of the outstanding capital stock of the Company.

- (a) The Company knows of no person holding more than 5% of common shares under a voting trust or similar agreement.
- (b) No change of control in the Company has occurred since the beginning of its last fiscal year.

4. Certain Relationships and Related Transactions

Relationships and Related Transactions / Agreements with Affiliates

For a detailed discussion of ABS-CBN's related party transactions, see Note 23 of the Company's audited consolidated financial statements, which also refers to Transactions with Related Parties of the said report.

Relationships and Related Transactions

For a detailed discussion of ABS-CBN's related party transactions, see the accompanying notes to the Company's audited consolidated financial statements.

Except for transactions discussed in the accompanying notes to the Company's audited consolidated financial statements, there had been no material transactions during the past two (2) years, nor is any material transaction presently proposed, to which the Company was or is to be a party in which any director, executive officer of the Company, or security holder of more than 10% of the Company's voting securities, any relative or spouse of any such director or executive officer or owner of more than 10% of the Company's voting securities had or is to have direct or indirect material interest.

Furthermore, there had been no material transactions during the past two (2) years, nor is any material transaction presently proposed, between the Company and parties that fall outside the definition of "related parties" under Philippine Accounting Standards (PAS) No. 24, but with whom the registrants or its related parties have a relationship (e.g., former senior management of the Company or other parties who have some other former or current relationship with the Company) that enables the parties to negotiate terms of material transactions that may not be availed from other, more clearly independent parties on an arm's length basis.

Parent Company

Lopez, Inc. is the registered owner of 63.06% of the voting stock of the Company as of December 31, 2021. Lopez, Inc. is the holding company of the Lopez family. It is owned by the respective holding companies of the families of the late Eugenio Lopez Jr., Oscar M. Lopez, the late Presentacion L. Psinakis and Manuel M. Lopez. It has issued convertible notes covering the shares in the Company registered and beneficially owned by it in favor of Lopez Holdings Corporation.

Resignation of Directors Because of Disagreement with Policies

No director has resigned or declined to stand for re-election to the Board of Directors since the date of the last annual meeting of stockholders of the Company because of a disagreement with the Company on matters relating to the Company's operations, policies and practices.

PART V - CORPORATE GOVERNANCE

ABS-CBN recognizes the importance of corporate governance in enhancing the stakeholders' interests in the Company. Its Board of Directors commits itself to the principles of good corporate governance.

The Company's principles of corporate governance are contained in its Articles of Incorporation, By-Laws, Manual of Corporate Governance, and Annual Corporate Governance Report.

As an organization, ABS-CBN reaffirms its mission of being in the service of the Filipino people, and espouses that there is no dichotomy between doing good business and practicing the right values.

Through values cascading throughout the organization, the Company has identified the core values necessary to guide its leaders and employees in formulating and making business decisions, which in the end must always remain consistent with this mission and goal of service.

In May 2017, the Company revised its Manual on Corporate Governance, to comply with SEC Memorandum Circular No. 19, Series of 2016, the Code of Corporate Governance for Publicly-Listed Companies. This Manual was further revised in September 2018 to comply with Integrated Annual Corporate Governance recommendations.

Pursuant to SEC Memorandum Circular No. 10, Series of 2019, the Company, through its Board of Directors, adopted its Related Party Transactions Policy in October 2019.

In 2018 and 2019, the Institute of Corporate Directors (ICD) recognized ABS-CBN among the top Philippine Publicly-Listed Companies in terms of corporate governance efforts in the ASEAN Corporate Governance Scorecard (ACGS) Golden Arrow Awards. The award is an assessment tool used to measure if a company is managed well and is compliant with government regulations in 6 participating Association of Southeast Asian Nations (ASEAN) countries, namely the Philippines, Indonesia, Malaysia, Singapore, Thailand and Vietnam.

THE BOARD OF DIRECTORS

The ABS-CBN Board of Directors (the "Board") represents the stakeholders' interest in pursuing a successful business, including the optimization of financial returns. The Board's mission is to determine that the Company is managed in such a way as to ensure this result while adhering to the laws and rules of the jurisdictions in which it operates, observing the highest standards of corporate governance, and observing high ethical norms. The Board establishes the overall goals, strategies, and policies of the Company. It strives to regularly monitor the effectiveness of management's decisions and the execution of strategies. In addition to fulfilling its obligations for increased stockholder value, the Board has responsibility to the Company's customers, employees, suppliers, and the community.

In accordance with the Company's Articles of Incorporation, By-Laws, and Corporate Governance Manual, the Board is comprised of eleven (11) members elected by the shareholders during the Annual Stockholders' Meeting. The Company has eleven (11) directors, three (3) of whom are independent.

All nominations for the election of Directors by the stockholders are required to be submitted in writing to the Board of Directors at least thirty (30) business days before the scheduled date of the annual stockholders' meeting. The Nomination and Election Committee reviews and evaluates the qualifications of all persons nominated to the Board and other appointments that require Board approval, and assesses the effectiveness of the Board's processes and procedures in the election or replacement of directors.

There is a mix of executive, non-executive, and independent directors on the Board. Senior management executives other than the Chief Executive Officer attend Board meetings on a regular basis even if they are not members of the Board. On matters of corporate governance, while the Board assumes that decisions will be made by the impartial (previous word used is "independent") directors, inputs to any policy formulation and discussions from directors who are employees of the Company are welcome and expected, unless the issue involves an actual conflict of interest with such directors.

For the year 2021, these directors are Martin L. Lopez, Chairman, Augusto Almeda-Lopez, Carlo L. Katigbak, Oscar M. Lopez, Federico R. Lopez, Federico M. Garcia, Salvador G. Tirona, Honorio G. Poblador IV, Mario L. Bautista, Randolf S. David, and Emmanuel S. De Dios.

On November 25, 2021, the Board adopted the Board's Code of Conduct and Ethics to set forth the professional and personal ethical standards to be observed by the members of the Board the Directors in the interests of the Company and its stakeholders.

Independent Directors

Three (3) independent directors – Mr. Poblador, Mr. David and Mr. de Dios — are presently elected. These directors are independent of management, and are free of any relationship that may interfere with their

judgment. In addition, Mr. Poblador, Mr. David and Mr. de Dios do not possess any of the disqualifications enumerated under SEC Memorandum Circular No. 19, Series of 2016. The Board designated Mr. Emmanuel S. De Dios as the Lead Independent Director.

Criteria for Independence for Independent Directors

The Board assesses the independence of each director and individual nominated for election to the Board as an independent director. As part of this analysis, the Board must review and conclude whether each nominee for independent director satisfies the requirements of the rules of the SEC, the By-laws, and the Manual of Corporate Governance.

Under the Manual of Corporate Governance, independent directors (i) are not, or have not been officers or employees or substantial stockholders of the Company or its related companies, or any of its substantial shareholders (other than as independent directors of any of the foregoing); (ii) are not relatives of any director, officer or substantial shareholder of the Company, or any of its related companies, or any of its substantial shareholders; (iii) are not acting as nominees or representatives of a substantial shareholder of the Company, or any of its related companies or any of its substantial shareholders; (iv) have not been employed in any executive capacity by the Company, or any of its related companies or by any of its substantial shareholders within the last two years; (v) are not retained as professional advisers by the Company, any of its related companies, either personally or through their firms; (vi) have not engaged and do not engage in any transaction with the Company, or with any of its related companies, or with any of its substantial shareholders, whether by themselves or with other persons, or through a firm of which they are partners, or companies of which they are directors or substantial shareholders, other than transactions which are conducted at armslength and are immaterial; (vii) do not own more than 2% of the shares of the Company and/or its related companies, or any of its substantial shareholders; (viii) are not affiliated with any non-profit organization that receives significant funding from the Company or any of its related companies or substantial shareholders; and (ix) are not employed as executive officers of another company where any of the Company's executives serve as directors.

The Company also adopted a policy that independent directors of the Company may serve for a maximum cumulative term of 9 years, after which, the independent director will be perpetually barred from re-election as such, but may qualify for election as non-independent director. In the instance that the Board wants to retain an Independent Director who has served 9 years, the Board will provide a meritorious justification and seek approval from the shareholders during the Annual Stockholders Meeting. As of December 31, 2021, the Company's independent directors have served in such capacity for less than nine (9) years.

Selection of Directors

The Board itself is responsible for screening its own members and recommending them for election by the stockholders. The Chairman and Chief Executive Officer have direct input into the screening process. The final approval of nominees to the director position is determined by the full Board. In case of vacancies in the Board between annual stockholder meetings, the Board may elect directors to serve until the next annual meeting.

Board of Advisors

The Board of Advisors was created to provide guidance to the Board of Directors. The Board of Advisors sits in all the Board Meetings and its members are also members of the Board Committees., Maria Rosario Santos-Concio, Cynthia del Castillo, Rafael L. Lopez, Antonio Jose U. Periquet and Cesar V. Purisima are the members of the Board of Advisors.

Separate Roles of the Chairman and President & Chief Executive Officer (CEO)

The respective roles of the Company's Chairman, Mr. Martin L. Lopez, and President & CEO, Mr. Carlo L. Katigbak, are clearly defined to achieve appropriate balance of power, increase accountability, and improve the Board's capacity for decision making independent of the management.

Mr. Martin L. Lopez is responsible for the management, development and the effective performance of the Board, and maintains proper governance of the Company. As Chairman of the Board, Mr. Lopez plans and organizes all the activities of the Board, including the preparation for, and the conduct of, Board meetings. He ensures the quality, quantity and timeliness of the information that goes to the Board. He also oversees the formation of the Board committees and the integration of their activity with that of the Board.

The President & CEO has general charge and supervision of the business and affairs of the Company, subject to the Board. As the President & CEO, Mr. Katigbak leads Management in developing and implementing business strategies, plans, and budgets subject to Board approval. He then provides the Board and stockholders a report on the financial performance of the Company and its results of operations on a regular basis.

The Corporate Secretary

Mr. Enrique I. Quiason is the Company's Corporate Secretary. Under the Company's Corporate Governance Manual, the Corporate Secretary must be a Filipino Citizen. The Corporate Secretary issues notices for all board and shareholders meetings. It is required that the Corporate Secretary attends and records the minutes of all board meetings. He is also responsible for assisting the Board in the preparation of the meeting agenda and the Management in the preparation and gathering of materials/documents to be presented to the Board or shareholders. In addition, as the Corporate Secretary, Mr. Quiason takes charge of the corporate seal and records, and signs, together with the President & CEO, all stock certificates and such other instruments as may require such signature.

Board Performance

The Board has regular monthly meetings, as much as possible, to review the performance of the Company and its subsidiaries, approve any pertinent plans, budgets, and financial statements, set guidelines for management, and discuss any various matters requiring Board attention and approval. Any member of the Board may ask management to give special reports on and analysis of certain issues.

From January 1, 2021 to December 31, 2021, the Board had eleven (11) meetings. **Board Attendance to Meetings in 2021**

Directors' Name	Total No. of Board Meetings	No. of Board Meetings Attended	Percentage of Attendance (%)	Attended Annual Stockholders' Meeting? (Y/N)
Martin L. Lopez	11	11	100%	Y
Augusto Almeda Lopez	11	10	91%	Y
Mario L Bautista	11	11	100%	Y
Randolf S. David ²	5	5	100%	Y
Emmanuel S. De Dios	11	10	91%	Y
Federico M. Garcia	11	11	100%	Y
Carlo L. Katigbak	11	11	100%	Y
Federico R. Lopez	11	11	100%	Y
Manuel M. Lopez ¹	6	6	100%	N
Oscar M. Lopez	11	1	9%	N
Antonio Jose U. Periquet ¹	6	6	100%	Y
Honorio G. Poblador ²	5	5	100%	Y
Salvador G. Tirona	11	11	100%	Y

¹ Director until July 29, 2021

Continuing Education Programs and Trainings for Directors

The Board has attended the following trainings and seminars during the year 2021:

² Elected on July 29, 2021

Director's Name	Trainings / Continuing Education FY2021	
Martin L. Lopez	Lopez Group Advanced Corporate Governance Training Program (October 2021)	
Augusto Almeda Lopez	Lopez Group Advanced Corporate Governance Training Program (October 2021)	
Mario L. Bautista	Lopez Group Advanced Corporate Governance Training Program (October 2021)	
Emmanuel S. De Dios	Lopez Group Advanced Corporate Governance Training Program (October 2021)	
Carlo L. Katigbak	Lopez Group Advanced Corporate Governance Training Program (October 2021)	
Federico R. Lopez	Lopez Group Advanced Corporate Governance Training Program (October 2021)	
Salvador Tirona	Lopez Group Advanced Corporate Governance Training Program (October 2021)	

On December 6, 2016, the SEC has granted Mr. Oscar M. Lopez a permanent exemption from the Corporate Governance training requirement under SEC Memorandum Circular No. 20, series of 2013.

Board Committees

The Board has established the following six (6) board committees to address any issues requiring the directors' attention:

1. The Programming Committee

Composition	Chairman, two (2) members, one (1) advisor	
Members	Federico M. Garcia - Chairman, Augusto Almeda Lopez, and	
	Randolf David	
Advisor	Ma. Rosario Santos-Concio	
Responsibilities	The Programming Committee deliberates on the programming	
	issues and strategies of the network, and is primarily a business	
	strategy committee.	

2. The Compensation Committee

Composition	Chairman, two (2) members, and one (1) advisor	
Members	Augusto Almeda Lopez - Chairman, Mario L. Bautista and	
	Federico M. Garcia	
Advisor	Antonio U. Periquet	
Responsibilities	The Compensation Committee reviews any recommendations on	
	bonus and incentive schemes and other compensation benefits.	

3. The Audit Committee

Composition	Chairman, two (2) members, and one (1) advisor	
Members	Emmanuel S. De Dios - Chairman, Honorio Poblador IV, and	
	Salvador G. Tirona	
Advisor	Cesar V. Purisima	
Responsibilities	The Audit Committee reviews the financial reports and risks, examines internal control systems, and oversees the audit process.	
	The Audit and Compliance Committee also selects and appoints the Company's External Auditor.	

4. The Risk Management Committee

The Misk Management Committee		
Composition	Chairman, three (3) members, and one (1) advisor	
Members	Honorio Poblador IV – Chairman, Federico R. Lopez, Randolf S.	
	David, Emmanuel S. De Dios and Mario L. Bautista	
Advisor	Cesar V. Purisima	
Responsibilities	The Risk Management Committee oversees the formulation and	
	establishment of an enterprise wide risk management system,	

including the review, analysis, and recommendation of policies,
frameworks, strategies, and systems to be used by the Company
to manage risks, threats, and liabilities. The Risk Management
Committee also reviews material related party transactions. The
said Committee also oversees the Company's Sustainability
initiatives and practices.

5. The Nominations and Elections Committee

Composition	Chairman, two (2) members, and one (1) advisor
Members	Randolf S. David - Chairman, Federico R Lopez and Emmanuel S.
	De Dios
Advisor	Rafael L. Lopez
Responsibilities	The Nomination and Election Committee reviews and evaluates the qualifications of all persons nominated to the Board and other appointments that require Board approval, and assesses the effectiveness of the Board's processes and procedures in the election or replacement of directors.

6. The Corporate Governance Committee

The corporate do cornante commi		
Composition	Chairman, two (3) membersand one (1) advisor	
Members	Randolf S. David – Chairman, Honorio Poblador IV, Emmanuel S.	
	De Dios and Salvador G. Tirona	
Advisor	Atty. Cynthia del Castillo	
Responsibilities	The Corporate Governance Committee ensures compliance with and proper observance of corporate governance principles and	
	practices.	

The Board should ensure that, through a managed and effective system, board appointments are made that provide a mix of proficient directors, each of whom is able to add value and to bring prudent judgment to bear on the decision-making process.

Under the Company's Manual of Corporate Governance, the Nomination and Election Committee shall consider the following qualifications and disqualification of a nominee to the Board in its recommendation of such nominee for election or re-election.

Qualifications of Director

A director shall have the following qualifications at the time he is duly elected and qualified and throughout his term of office:

- Holder of at least one (1) share of stock of the Company;
- Personal integrity, capacity to read and understand financial statements, absence of conflicts of interest with the Company (subject to the discretion of the Board), time availability and motivation.

Qualifications of an Independent Director

- An independent director shall mean a person other than an officer or employee of the Company, its parent or subsidiaries, or any other individual having a relationship with the Company, which would interfere with the exercise of independent judgment in carrying out the responsibilities of a Director.
- If the independent director becomes an officer or employee of the same corporation, he shall be automatically disqualified from being an independent director.

Disgualification and Grounds for Dismissal of Directors

Any of the following shall be a ground for the temporary disqualification or dismissal for a cause of a Director:

- Refusal to fully disclose the extent of his business interest as required under the Securities
 Regulation Code and its Implementing Rules and Regulations. This disqualification shall be in effect
 as long as his refusal persists;
- Absence or non-participation for unjustifiable reason/s for more than 50% of all meetings, both regular and special, of the Board during his incumbency, or any twelve (12)-month period during said incumbency. This disqualification applies for purposes of the succeeding election;
- Dismissal or termination from directorship in another listed corporation for cause. This disqualification shall be in effect until he has cleared himself of any involvement in the alleged irregularity;
- Conviction that has not yet become final referred to in the grounds for the disqualification of Directors.

Directorship in Other Listed Companies

The following members of the Board are also directors of the publicly listed companies identified below.

Director's Name	Name of Listed Company	Directorship for FY2021
Martin L. Lopez	Lopez Holdings Corporation	Vice Chairman
Oscar M. Lopez	First Gen Corporation	Chairman Emeritus
	First Philippine Holdings	Chairman Emeritus, Executive Director
	Corporation	
	Rockwell Land Corporation	Chairman Emeritus
Federico R. Lopez	First Gen Corporation	Chairman, Executive Director
	Lopez Holdings Corporation	Chairman, Executive Director
	First Philippine Holdings	Chairman, Executive Director
	Corporation	
	Rockwell Land Corporation	Vice Chairman
Salvador G. Tirona	Lopez Holdings Corporation	Executive Director
	ABS-CBN Holdings Corporation	Executive Director
Carlo L. Katigbak	SSI Group Inc.	Independent Director
Emmanuel S. De Dios	ABS-CBN Holdings Corporation	Executive Director

© COMPANY POLICIES

Code of Conduct and Conflict of Interest Policy

The Company's Code of Conduct (CoC) defines the behaviors that are acceptable or not acceptable within the organization. It details the offenses versus the Company's or the person's property, the schedule of penalties for each offense according to its gravity, and the grievance process, and defines the roles of the different people involved in disciplinary action. The CoC covers all directors, employees, consultants, product and service providers, and anyone who acts in the name of ABS-CBN.

The CoC includes the Company's Conflict of Interest Policy. Directors are disallowed from engaging in any business, which competes with or is antagonistic to that of the Company or any of its subsidiaries and affiliates. On the other hand, employees are expected not to have any direct or indirect financial or pecuniary interest in any business, contract, or transaction in connection with which they intervene or take part in their official capacity. In addition, employees are expected not to render services to another employer without the knowledge of higher management. They are also expected to disclose other businesses or jobs undertaken which may be in conflict with any existing or future undertaking of the Company.

Assisting in the dissemination and implementation of this Code of Conduct is the Ethics Committee, which focuses on conflict-of-interest situations. The Committee helps make decisions and clarify stands in cases of personal or professional conflict, or in which the employee or the company stands to gain unfairly from an arrangement, relationship, or procedure. Essential to the idea of good and ethical conduct is the upholding of common corporate and individual values, which are disseminated through a process of values cascading.

Related Party Transactions Policy

The Company, through its Board of Directors, has adopted its Related Party Transactions Policy pursuant to SEC Memorandum Circular No. 10, Series of 2019.

It is the policy of the Company to transact sales to and purchases from related parties at normal market prices. Outstanding balances as of year-end are unsecured, interest-free and settlement occurs in cash, and are collectible or payable on demand. Assessment of provision for doubtful accounts relating to amounts owed by related parties is undertaken each financial year by examining the financial position of the related party and the market in which the related party operates.

Related party transactions or reorganizations that would affect related-party transactions are reported to and reviewed by the Audit Committee. All related party transactions are reported in the Company's Annual Audited Financial Statement and Annual Company Report.

Dividend Policy

The declaration and payment of dividends are subject to certain conditions under the Company's existing long-term loan agreements with various banks.

Disclosures and Financial Reporting

ABS-CBN's financial statements comply with Philippine Accounting Standards and Philippine Financial Reporting Standards that in turn conform with International Accounting Standards.

The annual consolidated financial statements provide information on the financial condition and results of operations of the businesses of ABS-CBN and its subsidiaries. These financial statements include detailed information on the total assets, total liabilities and shareholders' equity, revenues, costs and expenses, operating income and income before tax, net income attributable to shareholders of ABS-CBN and minority interest, earnings per share, and EBITDA.

Business segment information is likewise provided for major business categories and includes information such as revenues, operating and net income, assets and liabilities, capital expenditures and depreciation and amortization expenses.

Dealings in Company Shares

ABS-CBN requires all members of the Board of Directors and principal officers to report any purchase, sale or change in their shareholdings of the Company's common shares or Philippine Depositary Receipts within three (3) trading days, in compliance with the PSE's requirement for such disclosure.

RISK MANAGEMENT

ABS-CBN's Board of Directors and management are mindful of the potential impact of various risks to the Company's ability to deliver quality content across multiple platforms and consequently, as a result of its operations, value to shareholders. In 2009, the Audit Committee of the Board of Directors provided oversight on Enterprise Risk Management.

In 2010, the newly created Risk Management Committee assumed this responsibility. At the same time, the Board of Directors of the Company approved the appointment of a Chief Risk Management Officer, reporting directly to the Board of Directors. The Chief Risk Management Officer will provide the overall leadership, vision

and direction for enterprise risk management by continuing to establish and implement an integrated risk management framework that covers all aspects of risk across the Company's organization, and improve the Company's risk management readiness.

The Company's corporate strategy formulation and business decision-making processes always take into account potential risks and the steps and costs necessary to minimize, if not eliminate, such risks. As part of its stewardship responsibility and commitment to deliver optimum value to its stakeholders, ABS-CBN ensures that it has the proper control systems in place, and to the extent possible, adopted global best practices, to identify and assess, analyze and mitigate market, operating, financial, regulatory, community, reputational, and other risks. The formal identification of the control systems has been completed. The Company contracted SGV (a member firm of Ernst and Young) in 2015 to assist in the development of an ERM Framework and Program.

AUDIT

Internal Audit

The Internal Audit Division (IA Division) is responsible for providing independent and objective assurance and consulting services to the Company's Board of Directors through its Audit Committee. Its main function is to evaluate the adequacy, effectiveness, and efficiency of the Company's internal control system and to recommend necessary control measures for its improvement. It likewise establishes an effective follow-up system to monitor the implementation of recommended controls.

The IA Division is composed of people with varied specializations, majority of which are certified public accountants. It also has certified internal auditors, certified information systems auditors, certified fraud examiner, certified forensic accountant, and trained quality assurance validators. The IA Division has a Network, Infrastructure, and Security Team, which is composed of engineers and IT professionals with various Information Technology certifications. It also has an Audit Analytics Team, whose members have completed courses as certified data analysts.

The IA Division conducts regular audits of the Company and its Subsidiaries based on an annual audit plan that is approved by the Audit Committee. Special audit projects are also undertaken as the need arises.

In 2021, the IA Division presented to the Audit Committee its audit plan, updates on the status of audit projects, highlights of significant findings, implementation status of audit recommendations, and other significant audit activities.

Beginning 2012, the IA Division also worked closely with the Company's Risk Management Officer.

Report of the Audit Committee for the Year Ended December 31, 2021

The Audit Committee represents and assists the Board of Directors in fulfilling its oversight responsibilities by reviewing the:

- Reasonableness of the Company's financial statements, efficiency of the financial reporting process, and soundness of the internal control environment;
- Objectivity, independence, and effectiveness of internal audit functions and processes;
- Qualifications, independence, and fees of the Company's external auditors with regard to the annual review of the Company's financial statements; and
- Company's compliance with legal and regulatory requirements.

The roles and responsibilities of the Audit Committee are embodied in an Audit Committee Charter. In compliance with the Charter, the Audit Committee confirms that:

- The majority of the Audit Committee members are independent directors, including the Chairman;
- Quarterly meetings were held and attended by the Chairman and members of the Committee;

- The Committee reviewed and approved the internal audit scope, manpower resources, and competencies necessary to carry out the audit plan;
- The Committee reviewed the reports of the internal auditors and discussed the necessary corrective actions with concerned management;
- The Committee reviewed the Company's internal control environment, through the External Auditor's Management Letter and Internal Audit's reports on completed audit projects, and found it adequate;
- The Committee reviewed the audited annual financial statements of the Company and its Subsidiaries and discussed it with management, internal auditors, and external auditors taking into consideration that:
 - Management is responsible for the Company's financial statements and the related statements of financial condition and results of operations, and;
 - SGV & Co., the external auditor, is responsible for expressing an opinion on the conformity of the Company's audited financial statements with the Philippine Financial Reporting Standards and International Financial Reporting Standards, as appropriate.

ROLE OF STAKEHOLDERS

Customers' Welfare

The Company is committed to the delivery of world-class products and services and to the responsible and creative utilization of resources, most especially its human resource. It fosters and promotes an environment of professionalism based on competence, self-discipline and responsible behavior. In establishing such an environment, a set of defined standards of acceptable behavior in performing one's job and in dealing with coemployees and the public that is consistent with corporate policies and core values is necessary.

Supplier/Contractor Selection and Criteria

In dealings with suppliers and contractors the Company abides by its Code of Conduct, wherein it is stated that favoring or conniving with suppliers, customers or any other person in consideration of kickbacks, personal rebates or any valuable consideration is considered an offense. Company personnel who do not adhere to this policy are dealt with accordingly.

The Company, likewise, has a general policy on the conduct of its bidding process to ensure fair and honest competition. The general policy for supplier/contractor selection is available in the Company's website.

Environmentally Friendly Value Chain

The Company complies with several government environmental laws through the following initiatives: re-use or recycling of effluent water (PD984 or Clean Water Act); proper disposal of busted lamps used oil and used/spent batteries (RA6969 or Toxic Substance and Hazardous and Nuclear Waste Control Act) and annual stack emission testing of generator sets (RA8749 or Clean Air Act). The Company saves energy its office headquarters by installing variable frequency drives for chilled water pump operations in the centralized air conditioning system. It also has materials recovery facilities for solid waste management, which results in an average reduction of twenty-five (25) tons per year of solid waste for disposal.

The vermicomposting facilities reduce solid waste from tree and plant trimmings and the resulting organic fertilizer is used for plants propagation. The Company uses mostly "green sealed" or "designed for the environment" chemicals for housekeeping, which reduces the health risk among cleaners. The Company also has properly labeled trashcans (reusable, biodegradable, non-biodegradable) which makes it easy to segregate waste. It also uses biodegradable trash bags.

Whistle Blowing Policy

In November 2013, the Company implemented the Whistle Blowing Policy. This policy provides for and encourages employees and others to report, in good faith, any covered wrongful conduct committed by employees of which they have personal knowledge. The policy assures the employees of protection against

harassment, threats, and any other form of retaliation from the persons reported. Any employee, who attempts, performs, causes or encourages any retaliatory actions against a whistleblower and/or the whistleblower relatives up to the fourth degree of consanguinity or affinity, will be subjected to disciplinary action and may be either suspended or dismissed, without prejudice to other legal actions that the Company may take, upon showing that the motive of the said employee was due to the disclosure made whistleblower.

The Whistle Blowing Policy is a clear statement that if any covered wrongdoing by any of its employees is identified and reported accordingly, it will be dealt with, through a thorough investigation and the proper imposition of accountability. To provide employees several avenues to report illegal or wrongful activities, the Policy allows reporting to any of the following: Head of Human Resources and Organizational Development, Head of Audit, Head of Legal, and employee's Division Head.

Creditors' Rights

The Company complies with the debt servicing requirements of the creditors. The Company also ensures that the documentary requirements of the creditors are complete, accurate and submitted on time.

Creditors are regularly provided with financial and operational information about the Company through regularbriefings. The Company's Treasury Head updates the creditors of the Company's performance on a regular basis and when there is an immediate need. New contracts or agreements for investments, loan availments, asset disposals, mergers and acquisitions, etc. are reviewed by the Company's Legal Department in order to determine if certain provisions may violate existing loan covenants. In cases when certain covenants will be breached, the Treasury seeks the consent of creditors to undertake the new initiative or when appropriate, negotiate with counter parties to remove/modify provisions that may have a consequence of breaching any loan covenants.

Interaction with Community

.The ABS-CBN Lingkod Kapamilya Foundation, Inc. was established to become a holistic community builder. All It's programs now with synergized efforts prioritizes the family and individual's mental health. 2022 will be geared towards this direction. All the Foundation pillar programs will be working hand in hand, striving to restore, rebuild, rehabilitate, give relief, promote, protect, guide and work hand in hand with corporations, communities, initiatives, programs, partners and local government units to be able to get over this pandemic.

ALKFI, no matter how difficult it was, gave 2021 a good fight. In 2022, the Foundation aims to be better, more organized, resilient and cohesive in our efforts with ABS-CBN Network---ensuring that it will remain in the service of the Filipinos, no matter what.

SUSTAINABILITY

Sustainability at ABS-CBN: A Commitment to Service for a Sustainable Future

For the Company, sustainability is its mandate to grow and operate the business in a way that leaves the world a better place than when it started operating. As a media and entertainment organization, the Company's mission is to serve the Filipino people by helping build a sustainable society. This is why, ABS-CBN continually adapt, innovate and develop ways to mitigate our risks and maximize its opportunities socially, environmentally, and economically. ABS-CBN's actions are measured and performance is monitored through that lens.

For an enterprise as large and complex as ABS-CBN, a wide range of factors could materially affect its operations. Thus, failure to responsibly manage its multi-tiered operations and supply chain can negatively affect its people, its customers, the communities it serves, and its continued economic growth.

Since the 1990s, the Company has strived to operate sustainably –in all aspects of the organization, and in every critical point in its operations and supply chain. With this as a top priority, policies, standards, and guidelines for sustainable operations, supply chain management were created and strictly enforced in the management of talents and employees, the acquisition, procurement and management of needed goods and

services, disposal of materials, and in the creation and dissemination of our products and services. ABS-CBN is in compliance with local and international laws and standards and adhere to management best practices.

Sustainability is embedded at the very core of the Company's business operations and is observed in every critical path of its supply chain, both upstream and downstream. This is how ABS-CBN operates and manages its supply chain - closing the loop to create circular economy in the service of the Filipino.

The Company's 2021 Sustainability Report can be found here:

https://www.abs-cbn.com/sustainability

 $\frac{https://www.abs-cbn.com/sustainability/sustainability-report-2021/id-15e0b088-f01f-4113-a855-8bb398894580$

SHAREHOLDERS' RIGHTS

The Company respects the rights of the stockholders as provided in the Corporation Code; namely:

- Right to vote on all matters that require their consent or approval;
- Pre-emptive rights;
- Power of inspection;
- Right to dividends; and
- Appraisal rights.

The shareholders, as a whole, have the right to receive timely and transparent information about the Company as may be required by laws or rules of the SEC and PSE.

Right to Nominate Candidates for Board of Directors

The By-Laws of the Company allows all stockholders, including minority shareholders, the right to nominate candidates for the Board of Directors.

Conduct of Stockholders' Meeting

Shareholders, including institutional shareholders, are encouraged to attend stockholders' meetings either personally or via remote communication. A written or printed notice of the annual meeting is delivered to each shareholder not less than twenty-one (21) days before the date of the meeting. Any stockholder entitled to vote may be represented at any regular or special meeting of stockholders by a duly executed proxy or cast his/her vote via electronic voting in absentia. Proxies should be in writing, properly signed and witnessed by one party. The written proxy and the intention to vote via electronic voting in absentia shall be filed with the Office of the Corporate Secretary of the Company not later than ten (10) calendar days prior to the scheduled stockholders meeting.

Shareholders have the right to propose matters in the agenda of the annual meeting, provided that the proposed matters are for legitimate business purposes.

Shareholders likewise have the explicit right to probe and/or ask questions during the annual meeting. In the 2021 Annual Stockholders' Meeting, several questions were asked by the shareholders which were answered by the Company. The minutes containing these questions and answers thereto may be accessed at: https://www.abs-cbn.com/investors/asm-2021/results-of-2021-asm/minutes-of-the-2021-annual-stockholders-meeting/id-516. Details of attendance of shareholders, results of voting, and the results of annual/special stockholders meetings' resolutions are disclosed in the Integrated-Annual Corporate Governance Report.

INVESTOR RELATIONS

ABS-CBN fully respects shareholder rights and complies with regulatory and legal requirements that enforce and ensure that such rights are respected. These requirements include due and proper notification for general meetings and provision of adequate, transparent and timely information due shareholders.

As a publicly listed corporation, ABS-CBN is subject to reporting requirements prescribed by regulatory authorities, including the SEC and the PSE, among others. ABS-CBN is compliant in submitting timely structured and non-structured reports and disclosure filing required by the SEC and the PSE.

ABS-CBN's Chief Finance Officer, Head of Treasury, and its Head of Investor Relations, meet with representatives of institutional investors and investment funds upon request and at various investor conferences throughout the year for discussions about the Company's businesses, operating and financial results, business prospects and long-term plans. Inquiries from institutional and individual investors received by regular or electronic mail are also duly acknowledged and addressed in a timely and transparent manner.

ABS-CBN maintains an investor relations website that contains information on the history and businesses of the Company, its Board of Directors and senior management executives, financial information and reports and disclosures filed with the SEC and the PSE, share price performance and dividend history, and investor relations contact information.

The contact details (e.g. telephone and email) of the office responsible for investor relations are provided the ABS-CBN Investor Relations website – https://www.abs-cbn.com/investors.

Evaluation System

ABS-CBN continues to evaluate its compliance with its Manual of Corporate Governance. The Board of Directors regularly conducts its self-assessment as well as an assessment of ABS-CBN's compliance with the Manual of Corporate Governance. ABS-CBN participates in the corporate governance survey conducted by the PSE.

The Board of Directors likewise conduct an evaluation of the performance of the Board, Chairman of the Board, Chief Executive Officer, Chief Risk Officer, Chief Audit Executive and Chief Compliance Officer.

Measures to Comply with Leading Practices

ABS-CBN continues to implement enhancements to comply with leading practices on good corporate governance such as the revision of its Corporate Governance Manual to comply with recent SEC requirements and the submission of the Annual Corporate Governance Report to the SEC. In 2017, the Board of Directors approved a whistle blowing policy and a policy on insider trading. In 2018, the Board submitted to the SEC its Integrated-Annual Corporate Governance Report and implemented measures to fully comply with the same, such as, approving board committee charters, nomination and election policy and conducting self-assessment surveys. In 2019, the Company adopted its Related Party Transactions Policy pursuant to SEC directives. The members of the Board of Directors and the key officers attended a training seminar on corporate governance in 2020.

In 2019 and 2020, the Company received an Arrow Recognition from the Institute of Corporate Directors (ICD), recognizing ABS-CBN Corporation as a top-performing publicly-listed company in the Philippines under the Asean Corporate Governance Scorecard. The Company was the only publicly-listed media company to have received the recognition.

Deviations from Manual of Corporate Governance

There were no reported deviations from the Company's Manual of Corporate Governance.

Improvement of Corporate Governance

ABS-CBN continues to review its Manual of Corporate Governance for improvements. In May 2017, the Company released its revised Manual on Corporate Governance to comply with the requirements under SEC Memorandum Circular No. 19, Series of 2016. ABS-CBN also reviews the charters of the different committees

as well as evaluates existing policies on corporate governance. In July 2017, the Company approved its policy on insider trading that will be applicable to the directors, officers, and employees.

In 2018, ABS-CBN continued to improve its compliance with corporate governance regulations. It amended its Manual on Corporate Governance to include recommendations under the new Integrated Annual Corporate Governance Report, as well as, have the board committees approve its respective charters. In 2021, ABS-CBN continued to comply more recommendations stated in the Integrated Annual Corporate Governance Report.

The Board likewise conducted a board self-assessment last March 2022 to review and evaluate the performance of the Board, its Committees, its individual members and key corporate officers to measure the effectiveness of the company's governance practices.

PART V - EXHIBITS AND SCHEDULES

Item 14. Exhibits and Reports on SEC Form 17-C

a. Exhibits

The following exhibits are filed as a separate section of this report:

Exhibit "A" - Audited Consolidated and Parent Company Financial Statements

Exhibit "B" - Revised SRC Rule 68 (Schedules)

b. Reports on SEC Form 17-C for the last six months of 2021

The corporation disclosed the following matters on the dates indicated:

July 9, 2021	[Amend-1] Notice of Annual or Special Stockholders' Meeting
July 9, 2021	Change in Number of Issued and/or Outstanding Shares
July 29, 2021	Results of Annual or Special Stockholders' Meeting held on July 29, 2021
July 29, 2021	Results of Organizational Meeting of Board of Directors held on July 29, 2021
July 29, 2021	[Amend-1] Results of Organizational Meeting of Board of Directors held on July 29, 2021
August 2, 2021	Material Information/Transactions- Updates on the Executed Term Sheet dated 1 March 2021 Relative to the Acquisition of Shares in U-Pay Digital Technologies, Inc.
August 5, 2021	Initial Statement of Beneficial Ownership of Securities for Mr. Randolf S. David and Honorio Poblador IV, Independent Directors of ABS-CBN Corporation.
August 6, 2021	Change in Number of Issued and/or Outstanding Shares
September 7, 2021	Change in Number of Issued and/or Outstanding Shares
October 1, 2021	Material Information/Transactions - Updates on the Executed Term Sheet dated 1 March 2021 Relative to the Acquisition of Shares in U-Pay Digital Technologies, Inc.
October 6, 2021	Change in Number of Issued and/or Outstanding Shares
November 9, 2021	Change in Number of Issued and/or Outstanding Shares
November 16, 2021	Material Information/Transactions - Updates on the Executed Term Sheet dated 1 March 2021 Relative to the Acquisition of Shares in U-Pay Digital Technologies, Inc.
November 19, 2021	Clarification of News Reports
December 6, 2021	Change in Number of Issued and/or Outstanding Shares
December 16, 2021	Material Information/Transactions- Updates on the Executed Term Sheet dated 1 March 2021 Relative to the Acquisition of Shares in U-Pay Digital Technologies, Inc.

SIGNATURES

Pursuant to the requirement of Section 17 of the Code and Section 141 of the Corporation Code, this re	port is
signed on behalf of the issuer by the undersigned, thereunto duly authorized, in the City of Quezon City MAY 13 2022222.	y on
MAT 13 ZUZ022.	

Martin L. Lopez

Chairman of the Board

Ricardo B. Tan, Jr.

Group Chief Financial Officer

Signed this MAY 13, 2022

Carlo L. Katigbak

President and Chief Executive Officer

Enrique I. Quiason

Corporate Secretary

MAY 13 2022 M QUEZON CITY SUBSCRBED AND SWORN to me before this 2022. Affiants exhibiting to me their Passports, as follows:

NAMES Martin L. Lopez Carlo L. Katigbak Ricardo B. Tan Enrique I. Quiason

PASSPORT NO. P9450479A P5367822B P7898714B P9908505A

DATE OF EXPIRY 06 Nov 2028 27 Jul 2030 17 Oct 2031 11 Dec 2028

PLACE OF ISSUE DFA, Manila DFA, Manila DFA, Manila **DFA NCR East**

Doc. No. : 043 Page No.: 16 Book No.: L Series of: 2022

ATHENA LOUISE F. ERANDIO Commission No. 259 Notary Public for Quezon City Until December 31, 2022 4/F, ELJ Communications Center Eugenio Lopez Drive, Quezon City Roll No. 64810 PTR No. 2508768D/01.17.2022/Quezon City

IBP No. 181773/01.05.2022/Quezon City MCLE Compliance No. VII-0010151/Valid until April 14, 2025

ANNEX A

MANAGEMENT'S DISCUSSION & ANALYSIS OF FINANCIAL CONDITION AND RESULTS OF OPERATIONS

The following is a discussion and analysis of ABS-CBN Corporation and Subsidiaries' ("ABS-CBN" or the "Company") financial performance for the years ended December 31, 2021, 2020 and 2019.

All values are presented in Philippine Peso and are rounded to the nearest millions, except when otherwise indicated.

FOR THE YEAR ENDED DECEMBER 31, 2021

The table below summarizes the results of operations for the years 2021 and 2020.

	2021	2020	Variance					
	2021	2020	Amount	%				
Consolidated Revenues	₽17,825	₽21,420	(P 3,595)	(16.8)				
Advertising Revenues	5,293	7,061	(1,768)	(25.0)				
Consumer Sales	12,532	14,359	(1,827)	(12.7)				
Sale of Services	12,505	13,953	(1,448)	(10.4)				
Sale of Goods	27	406	(379)	(93.3)				
Costs and Expenses	23,257	33,548	(11,014)	(32.8)				
Production Costs	7,153	10,311	(3,158)	(30.6)				
Cost of Sales and Services	7,931	9,421	(1,490)	(15.8)				
General and Administrative Expenses (GAEX)	8,173	13,816	(6,365)	(46.1)				
Financial Costs – net	1,088	1,396	(308)	(22.0)				
Equity in Net Loss of	10	48	(38)	(79.8)				
Associates and Joint Ventures								
Other Income – net	(572)	(93)	(825)	516.4%				
Net Income (Loss)	(P 5,670)	(P 13,531)	₽7,860	(58.1)				
EBITDA	₽ 615	(₽ 6,234)	₽6,849	(109.9)				
			-	-				

Consolidated Revenues

For the year ended December 31, 2021, ABS-CBN generated consolidated revenues of £17.8 billion from advertising and consumer sales, £3.6 billion or 16.8% lower year-on-year.

Advertising revenues decreased by \$\textstyle=1.8\$ billion or 25.0% lower, attributable to the absence of the Company in the Free-to-Air advertising space following the cease-and-desist order issued by NTC on the Company's broadcast operations on May 5, 2020 and the eventual adoption of a Resolution denying the franchise application of the Company by the House Committee on Legislative Franchises on July 10, 2020. The cease-and-desist order similarly affected consumer sales as this prohibited the Company from engaging in Sky Cable's DTH services and distribution of TV Plus Boxes. In addition, the impact of the COVID-19 outbreak resulted in the Company being unable to generate revenues from concerts and events as well as box office receipts. The pandemic also resulted in the cessation of various ancillary operations such as Heroes Burger, Kidzania Manila and Studio XP. These unfortunate events resulted in a decrease in consumer revenues of \$\pm\$1.8\$ billion.

Comparative revenue mix is as follows:

	2021	2020
Advertising revenues	30%	33%
Consumer sales	70%	67%

Consolidated Costs and Expenses

Direct costs and expenses amounted to \$\text{\text{\$\geq}}11.0\$ billion, or an 32.8% decrease year-on-year.

In compliance with the directive by the Office of the President of the Philippines imposing stringent social distancing measures on March 15, 2020, the Company ceased production of content the same day. This production stoppage was further extended after the cease-and-desist order was issued by the NTC to the Company. Instead, the Company decided to align the number of programs based on partnerships closed by the Company with various Free-to-Air operators. This alignment resulted in a reduction of production costs amounting to \$\mathbb{2}\$.2 billion or 30.6%.

Due to the cumulative impact of the COVID-19 outbreak and the cease-desist order issued by the NTC, the Company was forced to cease its Food & Beverage, Live Experiences, TV Plus and Direct-to-Home business operations. This in turn resulted in a reduction in the cost of sales and services of #379 million or 93.3% decrease year-on-year.

Following the events of the franchise denial and the impact of COVID-19, the Company enforced stringent cost cutting measures to further manage the Company's financial performance. The Company's GAEX decreased by £6.4 billion or 46.1% compared to the previous year.

Net Loss and EBITDA

The Company incurred a \pm 5.6 billion net loss for the year ended December 31, 2021, a reduction in net loss of \pm 7.9 billion or 58.1% vs last year.

EBITDA improved to \$\overline{4}615\$ million, a 109.8% increase year-on-year.

Business Segments

For management purposes, the Company categorizes its operations into the following reportable businesses: (i) Content Production and Distribution and (ii) Sky Cable. These segments provide the basis for which the Company measures its business operations.



Content Production and Distribution

- Entertainment
- News
- International
- Film & Music
- Cable Networks
- Digital
- Live Events
- Themeparks (Ceased in 2020)
- Home Shopping (Ceased in 2020)
- Licensing & merchandising (Ceased in 2020)



Sky Cable

- Cable TV
- Broadband

The following analysis presents the results of operations of the Company's business segments for the year ended December 31, 2021:

Segment	Operating	Revenue	Net Income					
	2021	2020	2021	2020				
Content Production and	₽9,342	₽11,816	(P 5,535)	(P 13,544)				
Distribution								
Cable & Broadband	8,483	9,604	(135)	14				

A. Content Production and Distribution

Despite the non-renewal of the Company's franchise, ABS-CBN remained committed to producing meaningful and quality content in order to continue to be of service to the Filipino worldwide. The Company continued to look for ways to reach as many Filipinos as possible. On June 13, 2020, the Company launched its Kapamilya Channel on cable TV, and subsequently, its digital streaming channel "Kapamilya Online Live" on August 1, 2020. These platforms showcased the entertainment and news programs of ABS-CBN. On October 6, 2020, a new milestone was again reached by ABS-CBN where it was able to secure a partnership with Zoe Broadcasting to blocktime ABS-CBN's programs under the Channel 11 "A2Z". These initiatives allowed ABS-CBN to increase its audience size and reach domestically. In turn, these initiatives allowed the Company to generate \$\frac{1}{2}\$.1 billion in advertising revenues.

The Company widened its international reach by consolidating its owned and operated streaming platforms into "iWantTFC", while lifting geographic restrictions for various entertainment and news content in certain regions around the world. The Company also licensed over 180 titles to various territories in Asia, Africa, the Middle East and Europe as well as to various international OTT platforms generating over #528 million.

B. Sky Cable

With Sky Cable being unable to provide direct-to-home (DTH) service following the lapse of its franchise, the Company continued to focus in growing its broadband subscriber base. Following this direction, Sky Cable's revenues amounted to #8.40 billion, despite the absence of DTH services.

Capital Expenditures

Capital expenditures and program rights acquisitions amounted to #3.6 billion as of December 31, 2021.

Statement of Financial Position Accounts

As at December 31, 2021, total consolidated assets stood at £52.6 billion, 10.8% lower than £58.9 billion of December 31, 2020.

Shareholders' equity decreased to £12.0 billion or 30% in December 31, 2021 compared to the previous year.

The company's net debt-to-equity ratio was at 1.46x and 0.88x as of December 31, 2021 and 2020, respectively.

MANAGEMENT'S DISCUSSION & ANALYSIS OF FINANCIAL CONDITION AND RESULTS OF OPERATIONS

The following is a discussion and analysis of ABS-CBN Corporation and Subsidiaries' ("ABS-CBN" or the "Company") financial performance for the years ended December 31, 2020, 2019 and 2018.

FOR THE YEAR ENDED DECEMBER 31, 2020

The table below summarizes the results of operations for the years 2020 and 2019.

	2020	2010	Variance					
	2020	2019	Amount	%				
Consolidated Revenues	2 21,420	₽42,835	(P 21,415)	(50.0)				
Advertising Revenues	7,061	22,942	(15,881)	(69.2)				
Consumer Sales	14,359	19,893	(5,534)	(27.8)				
Sale of Services	13,953	17,201	(3,248)	(18.9)				
Sale of Goods	406	2,692	(2,286)	(84.9)				
Costs and Expenses	33,548	42,398	(8,849)	(20.9)				
Production Costs	10,311	13,136	(2,825)	(21.5)				
Cost of Sales and Services	9,421	13,148	(3,726)	(28.3)				
General and Administrative Expenses (GAEX)	13,816	16,114	(2,298)	(14.3)				
Financial Costs – net	1,396	1,299	96	7.4				
Equity in Net Loss of	48	19	29	154.4				
Associates and Joint Ventures								
Other Income – net	(93)	(530)	438	(82.5)				
Net Income (Loss)	(P 13,531)	(2 2,645)	(P 10,886)	411.5				
EBITDA	(₽ 6,234)	₽ 9,154	(P 15,388)	(168.1)				

Consolidated Revenues

For the year ended December 31, 2020, ABS-CBN generated consolidated revenues of #21.4 billion from advertising and consumer sales, #21.4 billion or 50.0% lower year-on-year.

Advertising revenues decreased by £15.9 billion or 69.2% lower, attributable to absence of the Company in the Free-to-Air advertising space following the cease-and-desist order issued by NTC on the Company's broadcast operations on May 5, 2020 and the eventual adoption of a Resolution denying the franchise application of the Company by the House Committee on Legislative Franchises on July 10, 2020. Consumer sales was similarly affected by the cease-and-desist order as this prohibited the Company in engaging in Sky Cable's DTH services and distribution of TV Plus Boxes. In addition, the impact of the COVID-19 outbreak resulted to the Company ceasing various ancillary operations such as Heroes Burger, Kidzania Manila and Studio XP. These unfortunate events resulted to a decrease in consumer revenues of £5.5 billion.

Comparative revenue mix is as follows:

	2020	2019
Advertising revenues	33%	54%
Consumer sales	67%	46%

Consolidated Costs and Expenses

Direct costs and expenses amounted to \$\text{\ti}\text{\texit{\text{\te}\tint{\text{\text{\text{\text{\text{\text{\text{\text{\text{\text{\texi}\text{\text{\text{\texi}\text{\text{\texi}\text{\text{\texi}\text{\text{\texit{\text{\texi}\text{\text{\texit{\text{\tet

In compliance by the Company on the directive by the Office of the President of the Philippines imposing stringent social distancing measures on March 15, 2020, the Company ceased production of content the same day. This cease on production was further extended after the cease-and-desist order issued by the NTC to the Company. The Company decided to align the number of programs based on the partnerships closed by the Company with various Free-to-Air operators. This alignment resulted to a reduction on production cost amounting to \$\text{P2.8}\$ billion or \$21.5\%.

Due to the cumulative impact of the COVID-19 outbreak and the cease-desist order issued by the NTC, the Company was forced to cease its Food & Beverage, Live Experiences, TV Plus and Direct-to-Home business operations. This in turn resulted to reduction on cost of sales and services of \$\in\$3.7 billion or 28.3% decrease year-on-year.

Following the series of events mentioned above, the Company was forced to implement a retrenchment program covering the Group effective end of business day of August 31, 2020. In addition to the retirement costs, the Company also provided additional separation benefits amounting to £1.1 billion during the year. The Company recognized impairment losses on its assets and TV Plus Boxes amounting to £668.7 million and £605.6 million, respectively. The impact of COVID-19 also brought about challenges in collection efforts which was reflected in increased provisions for estimated credit losses from £600 million in 2019 to £1.1 billion in 2020. Having all these considered, the Company enforced stringent cost cutting measures to further manage the Company's financial performance. The Company's GAEX decreased by £2.3 billion or 14.3% compared to the previous year.

Net Loss and EBITDA

The Company incurred a ₽13.5 billion net loss for the year ended December 31, 2020.

EBITDA declined to (₽6.2 billion), a 168.1% decrease year-on-year.

Business Segments

For management purposes, the Company categorizes its operations into the following reportable businesses: (i) Content Production and Distribution and (ii) Sky Cable (iii). This segmentation is the basis upon which the Company measures its business operations.



- Broadband

The following analysis presents results of operations of the Company's business segments for the year ended December 31, 2020:

Segment	Operating	g Revenue	Net Income				
	2020	2019	2020	2019			
Content Production and Distribution	₽11,816	₽33,173	(P 13,544)	(P 2,817)			
Cable & Broadband	9,604	9,661	14	172			

C. Content Production and Distribution

Despite the non-renewal of the Company's franchise, ABS-CBN remained committed in producing meaningful and quality content to continue to be of service to the Filipino worldwide. The Company continued to look for ways to reach as many Filipino families as it could. A light was shed in reaching this goal came when the Company launched its Kapamilya Channel on cable TV last June 13, 2020, and its digital streaming channel "Kapamilya Online Live" on August 1, 2020, showcasing entertainment and news programs of ABS-CBN. On October 6, 2020, a new milestone was again reached by ABS-CBN where it was able to secure a partnership with Zoe Broadcasting to blocktime ABS-CBN's programs under the Channel 11 "A2Z". These initiatives allowed ABS-CBN to be welcomed back to Filipino households worldwide. Launching these platforms allowed the Company to generate \$\frac{\text{P1}}{2}\$1.01 billion in revenues mostly from the 4th quarter.

The challenges to Free-to-Air paved a way for various opportunities on the digital landscape. The Company reached incredible milestones such as reaching the 30 million and 10 million subscribers for its ABS-CBN Entertainment and ABS-CBN News channels, respectively.

The Company furthered its international reach by merging its proprietary digital application to "IwantTFC", and ungeoblocking of entertainment and news content in various regions across the world. The Company also distributed over 180 titles to various territories in Asia, Africa, Middle East and Europe as well as various Over-the-Top platforms generating over USD5.67 million.

D. Sky Cable

With Sky Cable being unable to provide direct-to-home (DTH) service following the lapse of its franchise, the Company continued to focus in growing its broadband subscriber base. Following this direction, Sky Cable's revenues amounted to \$\frac{1}{2}\$9.60 billion, despite the absence of DTH services.

Capital Expenditures

Cash capital expenditures and program rights acquisitions amounted to P4.4 billion as of December 31, 2020.

Statement of Financial Position Accounts

As at December 31, 2020, total consolidated assets stood at #58.9 billion, 25.6% lower than total assets of #29.2 billion as of December 31, 2019.

Shareholders' equity decreased to ₱17.2 billion or 44.7% in December 31, 2020 compared to the previous year.

The company's net debt-to-equity ratio was at 0.88x and 0.45x as of December 31, 2020 and 2019, respectively.

MANAGEMENT'S DISCUSSION & ANALYSIS OF FINANCIAL CONDITION AND RESULTS OF OPERATIONS

The following is a discussion and analysis of ABS-CBN Corporation and Subsidiaries' ("ABS-CBN" or the "Company") financial performance for the years ended December 31, 2019, 2018 and 2017.

All values are presented in Philippine Peso and are rounded to the nearest millions, except when otherwise indicated.

FOR THE YEAR ENDED DECEMBER 31, 2019

The table below summarizes the results of operations for the years 2019 and 2018.

	2019	2018	Varia	nce
	2019	2018	Amount	%
Consolidated Revenues	₽ 42,835	2 40,131	₽ 2,704	6.7
Advertising Revenues	22,942	20,382	2,560	12.6
Consumer Sales	19,893	19,749	144	0.7
Sale of Services	17,201	16,567	634	3.8
Sale of Goods	2,692	3,182	(490)	(15.4)
Costs and Expenses	42,398	37,934	4,464	11.8
Production Costs	13,136	12,345	791	6.4
Cost of Sales and Services	13,148	13,279	(131)	(1.0)
General and Administrative Expenses (GAEX)	16,114	12,310	3,804	30.9
Financial Costs – net	1,299	518	781	150.9
Equity in Net Loss of	19	30	(11)	(37.0)
Associates and Joint Ventures				
Other Income – net	(530)	(331)	(199)	60.1
Net Income (Loss)	(2 2,645)	2 1,908	(2 4,553)	(238.6)
EBITDA	₽9,154	₽8,053	₽1,101	13.7

Consolidated Revenues

For the year ended December 31, 2019, ABS-CBN generated consolidated revenues of #22.8 billion from advertising and consumer sales, #2.7 billion or 6.7% higher year-on-year.

Advertising revenues increased by \$\frac{1}{2}.6\$ billion or 12.6% higher, attributable to both political placements and growth in regular advertising. Excluding political placements, regular advertising increased by \$\frac{1}{2}.2\$ billion or 5.7% higher year-on-year. Consumer sales increased by \$\frac{1}{2}.44\$ million mainly resulting from a mix of higher subscription revenues from Sky Cable and lower TVPlus Boxes sold.

Comparative revenue mix is as follows:

	2019	2018
Advertising revenues	54%	51%
Consumer sales	46%	49%

Consolidated Costs and Expenses

Direct costs and expenses amounted to \$\text{\$\pi\$42.4 billion, or an \$11.8\% increase year-on-year.}

Production cost increased by \$\textstyle{1}\textstyle{2}\$791 million or 6.4%. This was due to the costs related to original Iwant produced content and Halalan expenses amounting to \$\textstyle{2}\$347 million and \$\textstyle{2}\$68 million, respectively.

Cost of sales and services decreased by £131 million or 1.0% year-on-year. This is mainly attributable to the lower sales of ABS-CBN TVPlus Boxes by 6.9% year-on-year.

GAEX increased by ± 3.8 billion or 30.9% compared to the previous year. The Company recognized impairment losses on its telecommunication, theme park and attractions businesses during the period, amounting to ± 3.36 billion. This follows the consequences of the COVID-19 pandemic as well as the resolution passed by the House Committee on Legislative Franchises denying the franchise application of the Company.

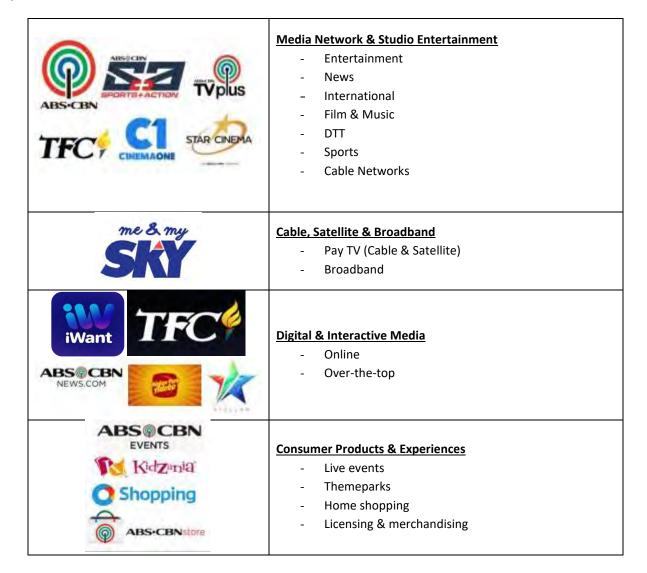
Net Loss and EBITDA

The Company incurred a $\stackrel{1}{=}2.64$ billion net loss for the year ended December 31, 2019. Excluding the non-recurring items, the Company's net income was at a $\stackrel{1}{=}2.95$ billion.

EBITDA increased to ₱9.15 billion, a 13.7% increase year-on-year.

Business Segments

For management purposes, the Company categorizes its operations into the following reportable businesses: (i) Media Networks & Studio Entertainment, (ii) Cable, Satellite & Broadband, (iii) Digital & Interactive Media and (iv) Consumer Products & Experiences. This segmentation is the basis upon which the Company measures its business operations.



The following analysis presents results of operations of the Company's business segments for the year ended December 31, 2019:

Segment	Operating	g Revenue	Net Income				
	2019	2018	2019	2018			
Media & Studio Entertainment	2 30,922	₽28,828	₽1,424	₽2,531			
Cable, Satellite & Broadband	9,792	8,923	203	(340)			
Digital & Interactive Media	1,194	1,327	(2,964)	(181)			
Consumer Product & Experiences	927	1,053	(1,308)	(102)			

E. Media Networks & Studio Entertainment

ABS-CBN channels (Channel 2, Sports & Action, Cinemo, Yey, Knowledge Channel, Teleradyo, MYX, Jeepney TV, O Shopping Channel, Asianovela Channel, and Movie Central) led in national audience share and ratings. Overall audience share was at 54.40% for the fourth quarter of 2019. ABS-CBN programs continuously filled out the Top 10 highest rating programs in 2019, which was led by the top rating program and long running telenovela "Ang Probinsyano", with an average national TV rating of 36.9%. "The Voice Kids", "World of Dance Philippines", "The General's Daughter", "Search for the Idol Philippines", and "Ngayon at Kailanman" were also included in the Top 10 programs.

Aside from the top programs mentioned above, ABS-CBN's TV Patrol and Bandila were among the most watched news and current affairs programs with average national ratings of 26.4 and 2.8, respectively.

Revenue from international business decreased by #38 million or 0.6% year-on-year. The decrease in international business were attributable to Global's cessation of its money remittance and cargo business which reduced its revenues by #46 million.

Film & Music's revenues decreased by £47 million or 3.8% lower year-on-year. In 2019, 14 locally produced quality movies added up to Star Cinema's movie library build-up namely: Sakaling Maging Tayo, Alone Together, Eerie, Last Fool Show, Between Maybes, Quezon's Game, Clarita, Hello, Love, Goodbye, Panti Sisters, Open, Isa Pa With Feelings, Hellcome Home, Unbreakable and The Mall, the Merrier. Total gross receipts generated from these movies, including receipts from Fantastika reached £2.27 billion. "Hello, Love, Goodbye" became the most successful Philippine produced film, generating worldwide gross receipts of £868 million, a feat which was previously held by 2018's blockbuster movie, "The Hows of Us".

ABS-CBN TVPlus showed lower revenues in 2019 with a total of 2.36 million boxes sold, or a 7% decrease in comparison to 2018 year.

As a result of the resolution passed by the House Committee on Legislative Franchises denying the franchise application of the Company, the latter recognized losses amounting to #2.1 billion, substantially relating to the Company's deferred tax assets.

F. Cable, Satellite & Broadband

Sky's revenue increased by #269 million or 9.7% year-on-year. The increase in Sky's performance was triggered by the increase in broadband and DTH subscribers by 55 and 417 thousand, respectively.

G. Digital & Interactive Media

Since the Company's direction is to go digital, various platforms are continuously developed and enhanced to address the rapid digital preference of its audiences. This thrust in digital content production in various platforms such as, ABS-CBN One Domain and Iwant, further drove consumer engagement reflected through increasing monthly active subscribers throughout the year. In 2018, the Company also released its newest digital platform, "Iwant", wherein content from entertainment, music, films, publishing, as well as originals are made available to subscribers. "Iwant" has been able to attract 1.6 million average active monthly users on its platform in 2019.

Total revenues generated from digital platforms amounted to \$\text{\pm 1.2}\$ billion, higher by 27.6% compared to the 2018 revenues of \$\text{\pm 936}\$ million.

The Company however, recognized impairment losses amounting to \$\mathbb{P}2.38\$ billion from its telecommunications business following the resolution of the House Committee on Legislative Franchises denying the franchise application of the Company.

H. Consumer Products & Experiences

Kidzania generated #486 million in revenues with a total of 317 thousand visitors, while ABS-CBN Studio Experiences generated #30 million in revenues with a total of 73 thousand visitors for the year ended December 31, 2019.

The Company also recognized impairment losses amounting to £1.16 billion following the impact of the COVID-19 pandemic on the experiences segment of the Company.

Capital Expenditures

Cash capital expenditures and program rights acquisitions amounted to \$\text{P}5.6\$ billion as of December 31, 2019.

Statement of Financial Position Accounts

As at December 31, 2019, total consolidated assets stood at \$\mathbb{P}79.2\$ billion, 6.3% lower than total assets of \$\mathbb{P}84.6\$ billion as of December 31, 2018.

Shareholders' equity decreased to #31.1 billion or 13.0% in December 31, 2019 compared to the previous year.

The company's net debt-to-equity ratio was at 0.45x and 0.28x as of December 31, 2019 and 2018, respectively.



ABS-CBN CORPORATION

STATEMENT OF MANAGEMENT'S RESPONSIBILITY FOR FINANCIAL STATEMENTS

The management of **ABS-CBN Corporation and Subsidiaries** is responsible for the preparation and fair presentation of the consolidated financial statements including the schedules attached therein, for the years ended December 31, 2021 and 2020, in accordance with the prescribed financial reporting framework indicated therein, and for such internal control as management determines is necessary to enable the preparation of consolidated financial statements that are free from material misstatement, whether due to fraud or error.

In preparing the consolidated financial statements, management is responsible for assessing the Group's ability to continue as a going concern, disclosing, as applicable matters related to going concern and using the going concern basis of accounting unless management either intends to liquidate the Group or to cease operations, or has no realistic alternative but to do so.

The Board of Directors is responsible for overseeing the Group's financial reporting process.

The Board of Directors reviews and approves the consolidated financial statements including the schedules attached therein, and submits the same to the stockholders or members.

SyCip Gorres Velayo & Co., the independent auditor appointed by the stockholders, has audited the consolidated financial statements of the Group in accordance with the Philippine Standards on Auditing, and in its report to the stockholders or members, has expressed its opinion on the fairness of presentation upon completion of such audit.

Martin L. Lopez

Chairman of the Board

Ricardo B. Tan, Jr

Group Chief Financial Officer

Signed this ___day of _____

ABS-CBN BROADCAST CENTER, SGT. E.A. ESGUERRA AVENUE COR. MOTHER IGNACIA ST., QUEZON CITY PHILIPPINES

TEL. NOS.: (632) 924-4101 | (632) 415-2272

President and Chief Executive Officer

SUBSCRBED AND SWORN to me before this MAY 13 2022 in OUEZON CITY Passports, as follows:

2022. Affiants exhibiting to me their

NAMES Martin L. Lopez Carlo L. Katigbak Ricardo B. Tan Jr. PASSPORT NO. P9450479A P5367822B P7898714B

DATE OF EXPIRY 06 Nov 2028 27 Jul 2030 17 Oct 2031

PLACE OF ISSUE DFA, Manila DFA, Manila DFA, Manila

Doc. No. : 072 Page No .: 1 Book No .: Series of: 2022

ATHENA LOUISE F ERANDIO
Commission No. 259
Notary Public for Quezon City
Until December 31, 2022 4/F, ELJ Communications Center Eugenio Lopez Drive, Quezon City Roll No. 64810 PTR No. 2508768D/01.17.2022/Quezon City

IBP No. 181773/01.05.2022/Quezon City MCLE Compliance No. VII-0010151/Valid until April 14, 2025

COVER SHEET

for **AUDITED FINANCIAL STATEMENTS**

		SEC Registration Number																												
A B S C B N C O R P O R A T I O N A N D																											1	8	0	3
A B S C B N C O R P O R A T I O N A N D																										,				
S U B S I D I A R I E S	0	M	PA	N Y	N	AN	ΛE			ı	ı	ı	ı	1						ı	ı					ı		ı		
PRINCIPAL OFFICE No. / Street / Barangay / City / Town / Province	A	B	S	-	C	B	N		C	0	R	P	0	R	A	T	I	0	N		A	N	D							
A B S - C B N B r o a d c a s t C e n t e r , S g t	S	U	В	S	I	D	I	A	R	I	E	S																		
A B S - C B N B r o a d c a s t C e n t e r , S g t																														
A B S - C B N B r o a d c a s t C e n t e r , S g t																														
A B S - C B N B r o a d c a s t C e n t e r , S g t																														
A B S - C B N B r o a d c a s t C e n t e r , S g t																														
A B S - C B N B r o a d c a s t C e n t e r , S g t																														
E S G U C T ACT PERSON INFORMATION CONTACT PERSON INFORMATION The designated contact person MUST be an Officer of the Corporation Name of Contact Person No. of Contact Person Email Address Contact Person Email Address Contact Person Email Address Telephone Number/s Telephone Number/s Telephone Number/s Telephone Number/s Mobile Number								Street											~											
Tom Type Department requiring the report Secondary License Type, If Applic N / A D	A	В	S	-	C	В	N		В	r	0	a	d	С	a	S	t		C	е	n	t	е	r	,		S	g	t	•
Form Type Department requiring the report Secondary License Type, If Applic	E	S	g	u	e	r	r	a		A	v	e	n	u	e		c	0	r	n	e	r		M	0	t	h	e	r	
Form Type A A C F S C M PANY INFORMATION Company's Email Address Company's Telephone Number IR@abs-cbn.com (632) 3415 - 2272 No. of Stockholders Annual Meeting (Month / Day) 5,975 June 25 December 31 CONTACT PERSON INFORMATION The designated contact person MUST be an Officer of the Corporation Name of Contact Person Email Address Telephone Number/s Mobile Number 1 CONTACT PERSON INFORMATION The designated contact person MUST be an Officer of the Corporation Name of Contact Person Email Address Telephone Number/s Mobile Number Another Day December 31 CONTACT PERSON INFORMATION The designated contact person MUST be an Officer of the Corporation Name of Contact Person Email Address Telephone Number/s Mobile Number Rick_Tan@abs-cbn.com (632) 3415-2272	I	g	n	a	c	i	a		S	t		,		Q	u	e	Z	0	n		C	i	t	y						
COMPANY INFORMATION Company's Email Address Company's Telephone Number Mobile Number IR@abs-cbn.com (632) 3415 - 2272 No. of Stockholders Annual Meeting (Month / Day) Fiscal Year (Month / Day) 5,975 June 25 December 31 CONTACT PERSON INFORMATION The designated contact person MUST be an Officer of the Corporation Name of Contact Person Ricardo B. Tan Rick_Tan@abs-cbn.com N M D N / A N / A N / A No. / A No. / A Nobile Number Fiscal Year (Month / Day) December 31										l	l	l	l							l	l					l		l		
COMPANY INFORMATION Company's Email Address Company's Telephone Number Mobile Number IR@abs-cbn.com (632) 3415 - 2272 No. of Stockholders Annual Meeting (Month / Day) Fiscal Year (Month / Day) 5,975 June 25 December 31 CONTACT PERSON INFORMATION The designated contact person MUST be an Officer of the Corporation Name of Contact Person Email Address Telephone Number/s Mobile Number Ricardo B. Tan Rick_Tan@abs-cbn.com (632) 3415-2272 —		ĺ			Form	Туре							D	epartr	ment i	requir	ing th	e rep	ort				S	econd	ary L	icens	е Тур	e, If A	pplic	able
Company's Email Address Company's Telephone Number Mobile Number IR@abs-cbn.com (632) 3415 - 2272 No. of Stockholders Annual Meeting (Month / Day) Fiscal Year (Month / Day) December 31 CONTACT PERSON INFORMATION The designated contact person MUST be an Officer of the Corporation Name of Contact Person Ricardo B. Tan Rick_Tan@abs-cbn.com Mobile Number Mobile Number Mobile Number Telephone Number/s Mobile Number (632) 3415-2272 —			A	A	C	F	S							($\mathbb{C} \mathbf{l}$	R	1 I)							N	/	A			
Company's Email Address Company's Telephone Number Mobile Number IR@abs-cbn.com (632) 3415 - 2272 No. of Stockholders Annual Meeting (Month / Day) Fiscal Year (Month / Day) December 31 CONTACT PERSON INFORMATION The designated contact person MUST be an Officer of the Corporation Name of Contact Person Ricardo B. Tan Rick_Tan@abs-cbn.com Mobile Number Mobile Number Mobile Number Telephone Number/s Mobile Number (632) 3415-2272 —																														
IR@abs-cbn.com (632) 3415 - 2272										(СО	M F	AI	ΝY	IN	I F C	R	M A	ΤI	0 1	1									
No. of Stockholders Annual Meeting (Month / Day) Fiscal Year (Month / Day) December 31 CONTACT PERSON INFORMATION The designated contact person MUST be an Officer of the Corporation Name of Contact Person Email Address Ricardo B. Tan Rick_Tan@abs-cbn.com Fiscal Year (Month / Day) December 31 December 31 CONTACT PERSON INFORMATION The designated contact person Must be an Officer of the Corporation [632] 3415-2272											1									1				Mobi	le Nu	mber				1
The designated contact person Must be an Officer of the Corporation Name of Contact Person Ricardo B. Tan Rick_Tan@abs-cbn.com December 31 December 31 December 31 December 31 Rick_Operation Telephone Number/s Mobile Number (632) 3415-2272 —				IR(<i>a</i>)ab)s-c	bn.	con	1				(6	(32)	34	15 -	22'	72							_					
The designated contact person Must be an Officer of the Corporation Name of Contact Person Ricardo B. Tan Rick_Tan@abs-cbn.com December 31 December 31 December 31 December 31 Rick_Operation Telephone Number/s Mobile Number (632) 3415-2272 —				N	lo of	Stock	cholde	are					Δnn	ual M	ootin	n (Mo	nth /	Dav)					Fisc	al Vas	ar (M	onth /	Day)			
CONTACT PERSON INFORMATION The designated contact person MUST be an Officer of the Corporation Name of Contact Person Email Address Telephone Number/s Mobile Number Ricardo B. Tan Rick_Tan@abs-cbn.com (632) 3415-2272 —				- 11				,10]		AIII					Day)]]
The designated contact person MUST be an Officer of the Corporation Name of Contact Person Email Address Telephone Number/s Mobile Number Ricardo B. Tan Rick_Tan@abs-cbn.com (632) 3415-2272					_	,,,,,					<u>]</u>									<u>]</u>										ļ
Name of Contact Person Email Address Telephone Number/s Mobile Number Ricardo B. Tan Rick_Tan@abs-cbn.com (632) 3415-2272 —											CO	NT	ACT	PE	RSC	N I	NFC	RM	ATI	ON										
Ricardo B. Tan Rick_Tan@abs-cbn.com (632) 3415-2272									Th	e des	ignat	ed co	ntact	perso	n <u>MU</u>	<u>IST</u> be	an (Office	r of th	ie Co	rporat	ion								
Titell 40 D. 1411 2272										1									İ						l		Mob	ile Nu	mber	
CONTACT PERSON's ADDRESS			Ri	car	do 1	В. Т	l'an					Ric	ek_T	an@	abs-c	ebn.c	om			(63	32) 3	341:	5-2	272				_		
AAN I WALL I BUOGH O VERNIEGO												:ON	ΤΔΟ	T P	ERS	SON	's Δ	יםם	RES	s										
												. J.1	. ^\		-174	, J.11	3 A		3											_

NOTE 1: In case of death, resignation or cessation of office of the officer designated as contact person, such incident shall be reported to the Commission within thirty (30) calendar days from the occurrence thereof with information and complete contact details of the new contact person designated.

2: All Boxes must be properly and completely filled-up. Failure to do so shall cause the delay in updating the corporation's records with

the Commission and/or non-receipt of Notice of Deficiencies. Further, non-receipt of Notice of Deficiencies shall not excuse the corporation from liability for its deficiencies.





SyCip Gorres Velayo & Co. Tel: (632) 8891 0307 6760 Ayala Avenue 1226 Makati City Philippines

Fax: (632) 8819 0872 ey.com/ph

INDEPENDENT AUDITOR'S REPORT

The Board of Directors and Stockholders **ABS-CBN** Corporation **ABS-CBN Broadcast Center** Sgt. Esguerra Ave. corner Mother Ignacia Street **Quezon City**

Opinion

We have audited the consolidated financial statements of ABS-CBN Corporation (the "Parent Company") and Subsidiaries (collectively referred to as "the Group"), which comprise the consolidated statements of financial position as at December 31, 2021 and 2020, and the consolidated statements of income, consolidated statements of comprehensive income, consolidated statements of changes in equity and consolidated statements of cash flows for each of the three years in the period ended December 31, 2021, and notes to the consolidated financial statements, including a summary of significant accounting policies.

In our opinion, the accompanying consolidated financial statements present fairly, in all material respects, the consolidated financial position of the Company as at December 31, 2021 and 2020, and its consolidated financial performance and its consolidated cash flows for each of the three years in the period ended December 31, 2021 in accordance with Philippine Financial Reporting Standards (PFRSs).

Basis for Opinion

We conducted our audits in accordance with Philippine Standards on Auditing (PSAs). Our responsibilities under those standards are further described in the Auditor's Responsibilities for the Audit of the Consolidated Financial Statements section of our report. We are independent of the Company in accordance with the Code of Ethics for Professional Accountants in the Philippines (Code of Ethics) together with the ethical requirements that are relevant to our audit of the consolidated financial statements in the Philippines, and we have fulfilled our other ethical responsibilities in accordance with these requirements and the Code of Ethics. We believe that the audit evidence we have obtained is sufficient and appropriate to provide a basis for our opinion.

Material Uncertainty Related to Going Concern

We draw attention to Note 1 to the financial statements, which indicates that the Parent Company was a holder of a legislative franchise to construct, install, operate and maintain, for commercial purposes and in the public interest, radio and television broadcasting stations in the Philippines. The legislative franchise lapsed on May 4, 2020. The House of Representatives through the House Committee on Legislative Franchises denied the franchise application on July 10, 2020. The core operation of the Company depended on the legislative franchise and therefore is a key determinant of the Company's ability to continue as a going concern. The denial of the franchise application significantly affected the Company's free-to-air business resulting in net loss of ₱5.7 billion in 2021 and ₱13.5 billion in 2020. As stated in Note 1, these conditions, along with other matters as set forth in Note 1, indicate that a material uncertainty exists that may cast significant doubt on the Company's ability to continue as a going concern. Our opinion is not modified in respect of this matter.





Key Audit Matters

Key audit matters are those matters that, in our professional judgment, were of most significance in our audit of the consolidated financial statements of the current period. These matters were addressed in the context of our audit of the consolidated financial statements as a whole, and in forming our opinion thereon, and we do not provide a separate opinion on these matters. For each matter in the following section, our description of how our audit addressed the matter is provided in that context.

We have fulfilled the responsibilities described in the *Auditor's Responsibilities for the Audit of the Consolidated Financial Statements* section of our report, including in relation to these matters. Accordingly, our audit included the performance of procedures designed to respond to our assessment of the risks of material misstatement of the consolidated financial statements. The results of our audit procedures, including the procedures performed to address the matters below, provide the basis for our audit opinion on the accompanying consolidated financial statements.

Revenue Recognition

The Company derives significant portion of its revenue from advertising services which accounted for 30% of the total consolidated revenue for the year ended December 31, 2021. This matter is significant to our audit because of the magnitude of the amounts involved, the advertising revenue process is highly automated, and the amounts recognized depend on the calculated rates using a pricing scheme where billings are based on the actual ratings when the advertisements were aired, hence, results in variations in billings.

The Company's policy on airtime revenue recognition is disclosed in Note 2 to the consolidated financial statements.

Audit response

We updated our understanding of the advertising revenue process and tested the relevant controls. We performed correlation analysis among advertising revenues, receivables and cash and examined and performed validation on the correlation variances. We selected sample invoices and traced its settlement to supporting documents such as official receipts, remittance advice and bank statements. We tested the airtime rates for selected sample billings by comparing the television ratings used against third-party television ratings reports and recomputed the billed amounts. We also tested sample transactions taking place within a certain period before and after year-end to evaluate the timing of the recognition of advertising revenues.

Recoverability of Goodwill and Other Intangible Assets with Indefinite Useful Lives

Under PFRSs, the Company is required to annually test the amount of goodwill and other intangible assets with indefinite useful lives for impairment. As at December 31, 2021, the Company's goodwill and other intangible assets with indefinite useful lives amounted to P5.9 billion, which are considered significant to the consolidated financial statements. In addition, management's assessment process requires significant judgment and is based on assumptions which are subject to higher level of estimation uncertainty due to the current economic conditions which is still impacted by the coronavirus pandemic, specifically revenue growth and gross margins in its cable subscription, international broadcasting and broadband businesses, and discount rates, which were applied to the cash flow forecasts.





The Company's disclosures about goodwill and other intangible assets with indefinite useful lives are included in Notes 3 and 12 to the consolidated financial statements.

Audit response

We involved our internal specialist in evaluating the methodologies and the assumptions used. These assumptions include revenue growth and gross margins in its cable subscription, international broadcasting and broadband businesses and discount rates. We compared the key assumptions used, such as the revenue growth rate and gross margins against the historical performance of the cash generating unit (CGU), industry and market outlook, and other relevant external data, taking into consideration the impact associated with the coronavirus pandemic. We tested the parameters used in the determination of the discount rate against market data. We also reviewed the Company's disclosures about those assumptions to which the outcome of the impairment test is most sensitive; specifically, those that have the most significant effect in the determination of the recoverable amount of goodwill and other intangible assets with indefinite useful lives.

Impairment Testing of Property and Equipment and Program Rights

The denial of legislative franchise application as discussed in Note 1 and the consequences of the effect of the COVID-19 pandemic are considered as impairment indicators that require an assessment of the recoverability of the Parent Company's non-financial assets, particularly its towers, transmission, and other broadcasting equipment, and program rights with carrying amounts of P1.1 billion and P2.1 billion, respectively, as of December 31, 2021. The determination of recoverable amounts of these assets using discounted cash flows technique and fair value less cost to sell requires the use of significant judgment, estimates, and assumptions, which are subject to higher level of estimation uncertainty due to the current economic conditions as impacted by the coronavirus pandemic, such as gross revenue, gross margin, operating expenses, long-term growth rate and discount rate that were then applied to the cash flows forecast and selling price and cost to sell for the fair value less cost to sell.

The disclosures in relation to the above matters are included in Notes 3, 10 and 12 to the consolidated financial statements.

Audit response

We involved our internal specialist in evaluating the methodologies and assumptions used in determining the recoverable amount of the towers, transmission, and other broadcasting equipment, and program rights. We evaluated the key assumptions used to estimate the discounted cash flows of the CGU, which include the gross revenue, gross margin, operating expenses, long-term growth rate and discount rate, based on our understanding of the Parent Company's business plan and by reference to historical performance of the CGU and relevant market data, as applicable, taking into consideration the impact associated with the coronavirus pandemic. For the fair value less cost to sell, we tested the reasonableness of the fair values used in the calculation by comparing the amounts to supporting agreements.

Recoverability of Deferred Tax Assets

The analysis of the recoverability of deferred tax assets of significant entities within the Company was significant to our audit because the assessment process is complex and judgmental, and is based on assumptions that are affected by expected future market or economic conditions, including the impact of the coronavirus pandemic, and the expected performance of these entities.





The disclosures in relation to deferred taxes are included in Note 29 to the consolidated financial statements.

Audit response

We evaluated management's assessment on the availability of future taxable income assessment in reference to financial forecast and tax strategies. In addition, we evaluated the assumptions used in the financial forecasts as part of the impairment testing for goodwill and other intangible assets with indefinite useful lives. We evaluated the reconciling items considered in computing the forecasted taxable income with reference to prior years' reconciling items and their expected timing of reversal.

Other Information

Management is responsible for the other information. The other information comprises the SEC Form 17-A and SEC Form 20-IS (Definitive Information Statement) for the year ended December 31, 2021 but does not include the consolidated financial statements and our auditor's report thereon. The SEC Form 17-A and SEC Form 20-IS (Definitive Information Statement) for the year ended December 31, 2021, are expected to be made available to us after that date.

Our opinion on the consolidated financial statements does not cover the other information and we will not express any form of assurance conclusion thereon.

In connection with our audits of the consolidated financial statements, our responsibility is to read the other information identified above when it becomes available and, in doing so, consider whether the other information is materially inconsistent with the consolidated financial statements or our knowledge obtained in the audits, or otherwise appears to be materially misstated.

If, based on the work we have performed on the other information that we obtained prior to the date of this auditor's report, we conclude that there is a material misstatement of this other information, we are required to report that fact. We have nothing to report in this regard.

Responsibilities of Management and Those Charged with Governance for the Consolidated Financial Statements

Management is responsible for the preparation and fair presentation of the consolidated financial statements in accordance with PFRSs, and for such internal control as management determines is necessary to enable the preparation of consolidated financial statements that are free from material misstatement, whether due to fraud or error.

In preparing the consolidated financial statements, management is responsible for assessing the Company's ability to continue as a going concern, disclosing, as applicable, matters related to going concern and using the going concern basis of accounting unless management either intends to liquidate the Company or to cease operations, or has no realistic alternative but to do so.

Those charged with governance are responsible for overseeing the Company's financial reporting process.





Auditor's Responsibilities for the Audit of the Consolidated Financial Statements

Our objectives are to obtain reasonable assurance about whether the consolidated financial statements as a whole are free from material misstatement, whether due to fraud or error, and to issue an auditor's report that includes our opinion. Reasonable assurance is a high level of assurance, but is not a guarantee that an audit conducted in accordance with PSAs will always detect a material misstatement when it exists. Misstatements can arise from fraud or error and are considered material if, individually or in the aggregate, they could reasonably be expected to influence the economic decisions of users taken on the basis of these consolidated financial statements.

As part of an audit in accordance with PSAs, we exercise professional judgment and maintain professional skepticism throughout the audit. We also:

- Identify and assess the risks of material misstatement of the consolidated financial statements, whether due to fraud or error, design and perform audit procedures responsive to those risks, and obtain audit evidence that is sufficient and appropriate to provide a basis for our opinion. The risk of not detecting a material misstatement resulting from fraud is higher than for one resulting from error, as fraud may involve collusion, forgery, intentional omissions, misrepresentations, or the override of internal control.
- Obtain an understanding of internal control relevant to the audit in order to design audit procedures that are appropriate in the circumstances, but not for the purpose of expressing an opinion on the effectiveness of the Company's internal control.
- Evaluate the appropriateness of accounting policies used and the reasonableness of accounting estimates and related disclosures made by management.
- Conclude on the appropriateness of management's use of the going concern basis of accounting and, based on the audit evidence obtained, whether a material uncertainty exists related to events or conditions that may cast significant doubt on the Company's ability to continue as a going concern. If we conclude that a material uncertainty exists, we are required to draw attention in our auditor's report to the related disclosures in the consolidated financial statements or, if such disclosures are inadequate, to modify our opinion. Our conclusions are based on the audit evidence obtained up to the date of our auditor's report. However, future events or conditions may cause the Company to cease to continue as a going concern.
- Evaluate the overall presentation, structure and content of the consolidated financial statements, including the disclosures, and whether the consolidated financial statements represent the underlying transactions and events in a manner that achieves fair presentation.
- Obtain sufficient appropriate audit evidence regarding the financial information of the entities or business activities within the Company to express an opinion on the consolidated financial statements. We are responsible for the direction, supervision and performance of the audit. We remain solely responsible for our audit opinion.





We communicate with those charged with governance regarding, among other matters, the planned scope and timing of the audit and significant audit findings, including any significant deficiencies in internal control that we identify during our audit. We also provide those charged with governance with a statement that we have complied with relevant ethical requirements regarding independence, and to communicate with them all relationships and other matters that may reasonably be thought to bear on our independence, and where applicable, related safeguards.

From the matters communicated with those charged with governance, we determine those matters that were of most significance in the audit of the consolidated financial statements of the current period and are therefore the key audit matters. We describe these matters in our auditor's report unless law or regulation precludes public disclosure about the matter or when, in extremely rare circumstances, we determine that a matter should not be communicated in our report because the adverse consequences of doing so would reasonably be expected to outweigh the public interest benefits of such communication.

The engagement partner on the audit resulting in this independent auditor's report is Djole S. Garcia.

SYCIP GORRES VELAYO & CO.

Djole S. Barcia Djole S. Garcia

Partner

CPA Certificate No. 0097907

Tax Identification No. 201-960-347

BOA/PRC Reg. No. 0001, August 25, 2021, valid until April 15, 2024

SEC Partner Accreditation No. 1768-A (Group A)

September 3, 2019, valid until September 2, 2022

SEC Firm Accreditation No. 0001-SEC (Group A)

Valid to cover audit of 2021 to 2025 financial statements of SEC covered institutions BIR Accreditation No. 08-001998-102-2021, September 16, 2021, valid until September 15, 2024 PTR No. 8853496, January 3, 2022, Makati City

April 28, 2022



CONSOLIDATED STATEMENTS OF FINANCIAL POSITION

(Amounts in Thousands)

	December 31		
	2021	2020	
ASSETS			
Current Assets			
Cash and cash equivalents (Note 6)	₽ 2,539,978	₽6,429,726	
Short-term investments (Note 6)	10,818	11,680	
Trade and other receivables (Notes 7 and 23)	5,151,725	5,563,130	
Inventories (Note 8)	385,955	524,905	
Program rights and other intangible assets (Note 12)	701,796	1,011,070	
Other current assets (Notes 9 and 15)	4,139,335	5,142,376	
· · · · · · · · · · · · · · · · · · ·	12,929,607	18,682,887	
Noncurrent assets held for sale (Note 31)	173,490	_	
Total Current Assets	13,103,097	18,682,887	
Noncurrent Assets			
Property and equipment (Notes 10 and 18)	26,285,854	26,758,264	
Goodwill, program rights and other intangible assets - net			
of current portion (Note 12)	9,482,557	10,421,284	
Financial assets at fair value through other comprehensive income			
(FVOCI) (Note 13)	41,658	61,846	
Investment properties (Notes 11 and 18)	1,294	141,112	
Investments in associates and joint ventures (Note 14)	121,775	161,382	
Deferred tax assets (Note 29)	1,097,950	1,715,052	
Other noncurrent assets (Note 16)	2,429,603	984,350	
Total Noncurrent Assets	39,460,691	40,243,290	
TOTAL ASSETS	₽52,563,788	₽58,926,177	
LIABILITIES AND EQUITY			
Current Liabilities			
Trade and other payables (Notes 4, 17, 23 and 30)	₽ 10,607,177	₽9,826,832	
Contract liabilities (Note 9)	765,942	756,876	
Income tax payable	334,018	218,521	
Obligations for program rights (Note 19)	124,767	233,560	
Current lease liabilities (Note 32)	172,727	310,088	
Interest-bearing loans and borrowings (Notes 10, 11 and 18)	2,004,882	17,053,458	
Total Current Liabilities	14,009,513	28,399,335	
Noncurrent Liabilities			
Interest-bearing loans and borrowings - net of current portion			
(Notes 10, 11 and 18)	18,250,975	4,433,796	
Obligations for program rights - net of current portion (Note 19)	159,084	360,996	
Accrued pension obligation and other employee benefits (Note 30)	6,850,961	6,958,955	
Deferred tax liabilities (Note 29)	249,762	353,639	
Noncurrent lease liabilities (Note 32)	460,672	636,234	
Convertible notes (Note 20)	172,693	243,477	
Other noncurrent liabilities (Note 21)	316,061	340,894	
Total Noncurrent Liabilities	26,460,208	13,327,991	
Total Liabilities	40,469,721	41,727,326	

(Forward)



	Dec	eember 31
	2021	2020
Equity Attributable to Equity Holders of the Parent Company		
Capital stock (Note 22):		
Common	₽872,124	₽872,124
Preferred	200,000	200,000
Additional paid-in capital	4,745,399	4,745,399
Treasury shares and Philippine depository receipts convertible to common		
shares (Note 22)	(1,638,719)	(1,638,719)
Exchange differences on translation of foreign operations	207,219	244,980
Fair value reserves on financial assets at FVOCI (Note 13)	77,869	71,712
Retained earnings (Note 22)	8,691,759	13,794,643
Equity attributable to equity holders of the Parent Company	13,155,651	18,290,139
Noncontrolling Interests (Note 4)	(1,061,584)	(1,091,288)
Total Equity	12,094,067	17,198,851
TOTAL LIABILITIES AND EQUITY	₽ 52,563,788	₽58,926,177



CONSOLIDATED STATEMENTS OF INCOME

(Amounts in Thousands, Except Per Share Amounts)

	Y	ears Ended Dece	mber 31
	2021	2020	2019
REVENUES (Notes 5, 23, 24 and 32)	₽17,825,204	₽21,419,757	₽42,834,842
PRODUCTION COSTS (Notes 10, 12, 23, 25, 30 and 32)	(7,152,642)	(10,310,826)	(13,135,798)
COST OF SERVICES (Notes 8, 10, 12, 15, 23, 26, 30 and 32)	(7,890,298)	(9,136,575)	(11,010,926)
COST OF SALES (Notes 8, 10, 23, 26, 30 and 32)	(40,546)	(284,707)	(2,136,680)
GROSS PROFIT	2,741,718	1,687,649	16,551,438
GENERAL AND ADMINISTRATIVE EXPENSES (Notes 7, 8, 10, 11, 12, 22, 23, 27, 30 and 32)	(7,450,527)	(13,815,768)	(16,113,809)
FINANCE COSTS (Notes 18, 20 and 28)	(1,178,095)	(1,213,934)	(1,547,422)
INTEREST INCOME (Note 6)	8,515	201,101	560,421
FOREIGN EXCHANGE GAINS (LOSSES) - Net	81,545	(382,796)	(312,254)
EQUITY IN NET LOSSES OF ASSOCIATES AND JOINT VENTURES (Note 14)	(9,607)	(47,634)	(18,721)
OTHER INCOME - Net (Notes 28 and 32)	572,290	92,837	530,469
LOSS BEFORE INCOME TAX	(5,234,161)	(13,478,545)	(349,878)
PROVISION FOR (BENEFIT FROM) INCOME TAX (Note 29)			
Current Deferred	287,710 148,512	538,985 (486,714)	676,294 1,618,975
	436,222	52,271	2,295,269
NET LOSS	(P 5,670,383)	(P 13,530,816)	(₱2,645,147)
Net loss Attributable to: Equity holders of the Parent Company (Note 35) Noncontrolling interests	(₱5,638,992) (31,391) (₱5,670,383)	(₱13,456,161) (74,655) (₱13,530,816)	(₱1,624,858) (1,020,289) (₱2,645,147)
Basic/Diluted Loss Per Share Attributable to Equity Holders of the Parent Company (Note 35)	(₽6.857)	(P 16.356)	(₱1.979)



CONSOLIDATED STATEMENTS OF COMPREHENSIVE INCOME

(Amounts in Thousands)

	Y	ears Ended Decei	mber 31
	2021	2020	2019
NET LOSS	(P 5,670,383)	(P 13,530,816)	(₱2,645,147)
OTHER COMPREHENSIVE INCOME (LOSS)			
Other comprehensive income (loss) not to be reclassified to profit or loss in subsequent periods:			
Remeasurement gain (loss) on defined benefit plan - net of tax (Note 30)	150,935	(350,002)	(1,103,052)
Fair value adjustments on financial assets at FVOCI - net of tax (Note 13)	452,425	34,462	(33,049)
	603,360	(315,540)	(1,136,101)
Other comprehensive loss to be reclassified to profit or loss in subsequent periods:			
Exchange differences on translation of foreign operations	(37,761)	(305,709)	(370,935)
OTHER COMPREHENSIVE INCOME (LOSS)	565,599	(621,249)	(1,507,036)
TOTAL COMPREHENSIVE LOSS	(₽ 5,104,784)	(₱14,152,065)	(P 4,152,183)
	•	· · · · · · · · · · · · · · · · · · ·	
Total Comprehensive Loss Attributable to:			
Equity holders of the Parent Company	(₽5,134,488)	(₽ 13,986,948)	(₱3,099,664)
Noncontrolling interests	29,704	(165,117)	(1,052,519)
	(₽5,104,784)	(₱14,152,065)	(P 4,152,183)



CONSOLIDATED STATEMENTS OF CHANGES IN EQUITY FOR THE YEARS ENDED DECEMBER 31, 2021, 2020 AND 2019

(Amounts in Thousands)

	Attributable to Equity Holders of the Parent Company								_			
				Treasury								
				Shares								
			:	and Philippine								
				Depository		Fair Value	Remeasure-					
				Receipts	Exchange	Reserves on	ment Gain					
				Convertible to		Financial	(Loss) on				Noncontrolling	
	Canital St	ock (Note 22)	Additional		Translation of		efined Benefit	Retained Far	nings (Note 22)		Interests	
-	•		Paid-in	Shares	Foreign	At FVOCI	Plan - Net				(Notes 17	
	Common	Preferred	Capital	(Note 22)	Operations	(Note 13)	(Note 30).	Appropriated	Unappropriated	Total	and 20)	Total Equity
At December 31, 2020	₽872,124	₽200,000	₽4,745,399	(¥1,638,719)	₽244,980	₽71,712	₽-	₽16,200,000	(P 2,405,357)	₽18,290,139	(P 1,091,288)	₽17,198,851
Net loss	_	_	_	_	_	_	_	_	(5,638,992)	(5,638,992)	(31,391)	(5,670,383)
Other comprehensive income (loss)	_	_	_	_	(37,761)	452,425	89,840	_		504,504	61,095	565,599
Total comprehensive income (loss)	_	-	_	_	(37,761)	452,425	89,840	-	(5,638,992)	(5,134,488)	29,704	(5,104,784)
Remeasurement loss on defined benefit plan transferred	_	_	_	_	_	_						
to retained earnings							(89,840)	-	89,840	_	-	_
Reversal of appropriation of retained earnings	_	_	_	_	_	_	_	(16,200,000)	16,200,000	_	_	_
Transfer of fair value reserves on financial assets at												
FVOCI	_	_	_	_	_	(446,268)	_	_	446,268	_	_	
At December 31, 2021	₽872,124	₽200,000	₽4,745,399	(¥1,638,719)	₽207,219	₽77,869	₽-	₽-	₽8,691,759	₽13,155,651	(1,061,584)	₽12,094,067

_	Attributable to Equity Holders of the Parent Company							_				
				Treasury Shares and Philippine			Remeasure-					
				Depository	Exchange	Fair Value	ment Gain				NT	
			A dditional	Receipts Convertible to	Differences in	Reserves on	(Loss) on				Noncontrolling	
	Capital Sto	ck (Note 22)	Additional Paid-in (Convertible to	Foreign	At FVOCI	Plan - Net	Retained Ear	nings (Note 22)		Interests (Notes 17	
-	Common	Preferred	Capital	(Note 22)	Operations	(Note 13)		Appropriated	Unappropriated	Total	and 20)	Total Equity
					-							
At December 31, 2019	₽872,124	₽200,000	₽4,745,399	(P 1,638,719)	₽550,689	₽172,920	₽_	₽16,200,000	₽10,914,963	₽32,017,376	(P 926,171)	₽31,091,205
Net loss	-	-	-	-	-	_	-	-	(13,456,161)	(13,456,161)	(74,655)	(13,530,816)
Other comprehensive income (loss)	_	_	-	_	(305,709)	34,462	(259,540)	-	_	(530,787)	(90,462)	(621,249)
Total comprehensive income (loss)	-	-	-	-	(305,709)	34,462	(259,540)	-	(13,456,161)	(13,986,948)	(165,117)	(14,152,065)
Remeasurement loss on defined benefit plan transferred	_	_	_	_								
to retained earnings					_	_	259,540	-	(259,540)	_	_	_
Transfer of fair value reserves on financial assets at												
FVOCI	_	_	-	_	_	(135,670)	_	-	135,670	_	_	_
Others	_	_	_	_	_	_	_	_	259,711	259,711	_	259,711
At December 31, 2020	₽872,124	₽200,000	₽4,745,399	(₱1,638,719)	₽244,980	₽71,712	₽_	₽16,200,000	(\$2,405,357)	₽18,290,139	(₱1,091,288)	₽17,198,851



Attributable to Equity Holders of the Parent Company

				reasury Shares and Philippine			Remeasure-					
				Depository	Exchange	Fair Value	ment Gain					
				1	Differences in	Reserves on	(Loss) on				Noncontrolling	
					Translation of F	inancial Assets D					Interests	
_	Capital Sto	ck (Note 22)	Paid-in C	Common Shares	Foreign	At FVOCI	Plan - Net	Retained Ear	nings (Note 22)	_	(Notes 17	
	Common	Preferred	Capital	(Note 22)	Operations	(Note 13)	(Note 30)	Appropriated	Unappropriated	Total	and 20)	Total Equity
At December 31, 2018	₽872,124	₽200,000	₽4,745,399	(P 1,638,719)	₽921,624	₽205,969	₽	₽16,200,000	₽14,091,703	₽35,598,100	₽126,348	₽35,724,448
Net loss	_		_	_	_	_	_	-	(1,624,858)	(1,624,858)	(1,020,289)	(2,645,147)
Other comprehensive loss	_	_	_	_	(370,935)	(33,049)	(1,070,822)	_	_	(1,474,806)	(32,230)	(1,507,036)
Total comprehensive loss	_	-	_	_	(370,935)	(33,049)	(1,070,822)	-	(1,624,858)	(3,099,664)	(1,052,519)	(4,152,183)
Remeasurement loss on defined benefit plan transferred to retained earnings	_	_	_	_	_	_	1,070,822	_	(1,070,822)	_	-	-
Cash dividends declared	_	-	_	_	_	_	_	-	(481,060)	(481,060)	_	(481,060)
At December 31, 2019	₽872,124	₽200,000	₽4,745,399	(₱1,638,719)	₽550,689	₽172,920	₽_	₽16,200,000	₽10,914,963	₽32,017,376	(₱926,171)	₽31,091,205



CONSOLIDATED STATEMENTS OF CASH FLOWS

(Amounts in Thousands)

(Forward)

	Y	ears Ended Decen	nber 31
	2021	2020	2019
CASH FLOWS FROM OPERATING ACTIVITIES			
Loss before income tax	(P 5,234,161)	(₱13,478,545)	(P 349,878)
Adjustments to reconcile loss before income tax to net cash	(10,201,101)	(115,176,515)	(13.13,070)
flows:			
Depreciation and amortization			
(Notes 10, 11, 25, 26 and 27)	3,425,454	3,591,768	3,717,944
Impairment loss (Notes 10, 12, 14 and 27)	118,309	699,692	3,331,266
Amortization of:	110,000	0,0,0,2	3,331,200
Program rights and other intangibles (Note 12)	1,118,188	2,130,841	1,644,956
Debt issue costs (Note 28)	17,874	20,831	25,740
Deferred charges (Note 26)	19	19	1,383
Interest expense (Note 28)	1,149,831	1,180,429	1,423,504
Loss (gain) on sale of property and equipment	1,1 1,5001	1,100,12)	1,123,301
(Notes 10 and 28)	(184,484)	279,519	(27,870)
Movements in accrued pension obligation and other	(101,101)	277,317	(27,070)
employee benefits (Note 30)	(107,994)	572,316	1,594,073
Loss on extinguishment of program rights (Note 12)	80,019	-	-
Net unrealized foreign exchange gain	(31,683)	(99,092)	(182,105)
Equity in net losses of associates and joint ventures	(01,000)	(55,052)	(102,103)
(Note 14)	9,607	47,634	18,721
Interest income (Notes 6 and 23)	(8,515)	(201,101)	(560,421)
Dividend income (Note 13)	(7,245)	(7,862)	(9,183)
Working capital changes:	(7,210)	(7,002)	(5,105)
Decrease (increase) in:			
Trade and other receivables	399,484	4,873,586	(71,019)
Inventories	55,876	150,545	4,919
Other current assets	(585,052)	959,204	(124,105)
Increase (decrease) in:	(303,032)	757,201	(121,103)
Trade and other payables	1,445,026	(3,158,581)	(2,518,924)
Other noncurrent liabilities	(128,710)	(220,967)	(44,065)
Obligations for program rights	98,995	(147,760)	(234,552)
Contract liabilities	9,066	(270,714)	82,906
Net cash generated from (used in) operations	1,639,904	(3,078,238)	7,723,290
Income taxes paid	(172,213)	(623,113)	(651,900)
Net cash provided by (used in) operating activities	1,467,691	(3,701,351)	7,071,390
rect easil provided by (used iii) operating activities	1,407,071	(3,701,331)	7,071,370
CASH FLOWS FROM INVESTING ACTIVITIES			
Additions to:			
Property and equipment (Notes 5 and 10)	(3,388,712)	(3,039,097)	(3,725,696)
Goodwill, program rights and other intangible assets	(3,300,712)	(3,039,097)	(3,723,090)
(Notes 12 and 36)	(505,944)	(857,983)	(883,342)
Decrease (increase) in short-term investments	(303,944)	6,987,015	(5,194,654)
Proceeds from sale of:	002	0,907,013	(3,194,034)
Property and equipment and investment properties	555,477	645,198	316,968
FVOCI (Note 13)	472,613	235,742	510,500
1,001 (1000 15)	7/2,013	233,172	
(F) 1\			



	Ye	ars Ended Decei	nber 31
	2021	2020	2019
Interest received	₽10,603	₽373,394	₽423,067
Decrease in other noncurrent assets	89,489	182,213	641,052
Return of investment in a joint venture (Note 14)	_	182,000	_
Acquisition of financial assets at VOCI	_	_	(27,871)
Net cash provided by (used in) investing activities	(2,765,612)	4,708,482	(8,450,476)
CASH FLOWS FROM FINANCING ACTIVITIES			
Payments of:			
Long-term debt (Notes 18 and 36)	(1,461,938)	(4,560,130)	(7,174,520)
Interest (Note 36)	(1,116,002)	(1,205,551)	(1,454,269)
Principal portion of lease liabilities (Note 32)	(284,948)	(255,131)	(364,129)
Dividends (Note 22)	_	_	(460,487)
Decrease in (additions to) restricted cash (Note 15)	75,103	(695,471)	_
Proceeds from availment of long-term debt (Note 36)	200,403		4,962,500
Net cash used in financing activities (Note 36)	(2,587,382)	(6,716,283)	(4,490,905)
EFFECTS OF EXCHANGE RATE CHANGES			
AND TRANSLATION ADJUSTMENTS			
ON CASH AND CASH EQUIVALENTS	(4,445)	(31,039)	(64,778)
NET DECREASE IN CASH AND CASH EQUIVALENTS	(3,889,748)	(5,740,191)	(5,934,769)
CASH AND CASH EQUIVALENTS			
AT BEGINNING OF YEAR	6,429,726	12,169,917	18,104,686
CASH AND CASH EQUIVALENTS AT END OF YEAR			
(Note 6)	₽2,539,978	₽6,429,726	₽12,169,917



NOTES TO CONSOLIDATED FINANCIAL STATEMENTS

(Amounts in Thousands Unless Otherwise Specified)

1. Corporate Information, Status of Operations and Authorization for Issuance of the Consolidated Financial Statements

ABS-CBN Corporation ("ABS-CBN" or "Parent Company") was incorporated in the Philippines on July 11, 1946. The Parent Company's core business is television and radio broadcasting. Its subsidiaries and associates are involved in the following related businesses: cable and television distribution and movie production, audio recording and distribution, video/audio post-production and film distribution. Other activities of the subsidiaries include merchandising, internet services and theme parks. The Parent Company was a holder of a legislative franchise to construct, install, operate and maintain, for commercial purposes and in the public interest, radio and television broadcasting stations in the Philippines until May 4, 2020. The Parent Company and its subsidiaries are collectively referred to as "the Company".

On July 10, 2020, the House Committee on Legislative Franchises (regular and ex-officio members) voted to adopt a resolution denying the franchise application of the Parent Company (the "Resolution"). The denial of the Parent Company's franchise application significantly affected the Company's operations, specifically its free to air business. This resulted in a net loss of ₱13.5 billion for the year ended December 31, 2020. This has continued to affect the Parent Company's financial standing for the year ended December 31, 2021, which resulted in a net loss of ₱5.7 billion. The Company's current assets as of December 31, 2021 and 2020 amounted to ₱13,103 million and ₱18,683 million, respectively, and current liabilities as of December 31, 2021 and 2020 amounted to ₱14,010 million and ₱28,399 million, respectively. There are also several factors that can continue to significantly affect the planned activities of the Company to ensure the continuing operations of the Company, including the impact of COVID-19.

These conditions indicate that a material uncertainty exists that may cast significant doubt on the Company's ability to continue as a going concern and, therefore, the Company may not be able to realize its assets and discharge its liabilities in the normal course of business. Management assessed that the Company will be able to maintain its positive cash position and settle its liabilities as they fall due within the next 12 months through management's plans on future actions as discussed in Note 3.

Lopez Inc., a Philippine entity, has 56% economic interest in the Parent Company, with 79% voting rights. Lopez, Inc. is the ultimate Parent Company.

The common shares of ABS-CBN were listed beginning July 8, 1992 and have been traded in the Philippine Stock Exchange (PSE) since then.

The registered office address of the Parent Company is ABS-CBN Broadcast Center, Sgt. Esguerra Avenue corner Mother Ignacia St., Quezon City.

The accompanying consolidated financial statements were approved and authorized for issuance by the Board of Directors (BOD) on April 28, 2022.



2. Summary of Significant Accounting and Financial Reporting Policies

Basis of Preparation

The consolidated financial statements of ABS-CBN and its subsidiaries have been prepared on a historical cost basis, except for investments in equity shares and club shares designated at FVOCI which have been measured at fair value. The consolidated financial statements are presented in Philippine peso, which is the Parent Company's functional and presentation currency. All values are rounded to the nearest thousand, except for number of shares, per share amounts and when otherwise indicated.

Statement of Compliance

The consolidated financial statements of the Company were prepared in compliance with Philippine Financial Reporting Standards (PFRSs).

Changes in Accounting Policies and Disclosures

Several amendments and interpretations apply for the first time in 2021, but do not have an impact on the consolidated financial statements of the Company, unless otherwise indicated. The Company has not early adopted any standards, interpretations or amendments that have been issued but are not yet effective.

- Amendment to PFRS 16, COVID-19-related Rent Concessions beyond 30 June 2021
 The amendment provides relief to lessees from applying the PFRS 16 requirement on lease modifications to rent concessions arising as a direct consequence of the COVID-19 pandemic. A lessee may elect not to assess whether a rent concession from a lessor is a lease modification if it meets all of the following criteria:
 - The rent concession is a direct consequence of COVID-19;
 - The change in lease payments results in a revised lease consideration that is substantially the same as, or less than, the lease consideration immediately preceding the change;
 - Any reduction in lease payments affects only payments originally due on or before June 30, 2022; and
 - o There is no substantive change to other terms and conditions of the lease.

A lessee that applies this practical expedient will account for any change in lease payments resulting from the COVID-19 related rent concession in the same way it would account for a change that is not a lease modification, i.e., as a variable lease payment.

The amendment is effective for annual reporting periods beginning on or after April 1, 2021. Early adoption is permitted.

The Company adopted the amendment beginning April 1, 2021. These amendments have no impact on the Company's consolidated financial statements.

• Amendments to PFRS 9, PAS 39, PFRS 7, PFRS 4 and PFRS 16, *Interest Rate Benchmark Reform – Phase 2*

The amendments provide the following temporary reliefs which address the financial reporting effects when an interbank offered rate (IBOR) is replaced with an alternative nearly risk-free interest rate (RFR):

- o Practical expedient for changes in the basis for determining the contractual cash flows as a result of IBOR reform
- o Relief from discontinuing hedging relationships
- o Relief from the separately identifiable requirement when an RFR instrument is designated as a hedge of a risk component



The Company shall also disclose information about:

- o The nature and extent of risks to which the entity is exposed arising from financial instruments subject to IBOR reform, and how the entity manages those risks; and
- o Their progress in completing the transition to alternative benchmark rates, and how the entity is managing that transition

The Company adopted the amendments beginning January 1, 2021. These amendments have no impact on the Company's consolidated financial statements.

Basis of Consolidation and Noncontrolling Interests

The consolidated financial statements include the financial statements of the Parent Company and its subsidiaries.

The following is a list of the subsidiaries as at December 31, 2021 and 2020:

Company Content Production and Distribution Clobal: Incorporation Principal Activities Currency 2021 2020 ABS-CBN Global Ltd. (ABS-CBN Global)(***0) Cayman Islands Holding company United States dollar (USD) 100,0 100,0 100,0 ABS-CBN Europe [Pice](***0) United Kingdom Cable and satellite programming services and statellite programming services and statellite programming services and statellite (ABS-CBN Indepan)(***0) (GBP) 100,0 100,0 ABS-CBN International, Inc. (ABS-CBN Hungary) (***0) Cable and satellite programming services and statellite programming services (ABS-CBN International, Inc. (ABS-CBN International, Inc. (ABS-CBN International)(***0) Budapest, Hungary Holding company (BBC) USD 100,0 100,0 ABS-CBN International, Inc. (ABS-CBN International)(***1) California, USA Cable and satellite programming services and satellite programming services and satellite programming services (ABS-CBN International)(***1) UsD 100,0 100,0 ABS-CBN International, Inc. (ABS-CBN Canada)(***1) California, USA Cable and satellite programming services and satellite programming services (ABS-CBN Canada)(****1) Australian dollar (AUD) 100,0 100,0 100,0 100,0 100,0 100,0 100,0 100,0 100,0		Place of		Functional	Effective Inter	est
Clobal: Cayman Islands Holding company Cayman Islands Holding company Cayman Islands Cayman Islands Cayman Islands Cayman Islands Cayman Islands Cable and satellite Programming services Cable Ca	Company	Incorporation	Principal Activities	Currency	2021	2020
ABS-CBN Global Ltd.						<u>.</u>
ABS-CBN Europe Ltd.	ABS-CBN Global Ltd.	Cayman Islands	Holding company		100.0	100.0
ABS-CBN Japan, lnc. ABS-CBN Japan ABS-CBN Japan ABS-CBN Middle East FZ-LLC Dubai, UAE Cable and satellite Programming services Diminity of the programming services Dubai, UAE Cable and satellite Drogramming services Diminity of the programming services Dubai, UAE Cable and satellite Dubai, UAE Du	ABS-CBN Europe Ltd.	United Kingdom		Great Britain pound	100.0	100.0
ABS-CBN Middle East FZ-LLC Dubai, UAE Cable and satellific Durited Arab 100.0 100.	ABS-CBN Japan, Inc.	Japan		Japanese yen (JPY)	100.0	100.0
ABS-CBN Global Hungary Kft. (ABS-CBN Hungary) 000	ABS-CBN Middle East FZ-LLC	Dubai, UAE	Cable and satellite	Emirates dirham	100.0	100.0
Makati Kft. (ii)		Budapest, Hungary	Holding company		100.0	100.0
(ABS-CBN International)(0 (n)		Budapest, Hungary	Holding company	USD	100.0	100.0
ABS-CBN Australia $^{(0)}$ (b)canada (ABS-CBN Canada, U.C. (ABS-CBN Canada, U.C. (ABS-CBN Canada)) (b)canada (ABS-CBN Canada)) (c)canada (ABS-CBN Canada)) (c)canada (ABS-CBN Canada)) (c)canada (CAD)canada (CAD) </td <td>· · · · · · · · · · · · · · · · · · ·</td> <td>California, USA</td> <td></td> <td>USD</td> <td>100.0</td> <td>100.0</td>	· · · · · · · · · · · · · · · · · · ·	California, USA		USD	100.0	100.0
ABS-CBN Canada, ULC (ABS-CBN Canada) (CAB) (CAB) (CAD)		Victoria, Australia			100.0	100.0
ABS-CBN Telecom North America, $Ioc.(0)(6)$ Telecommunications $Ioc.(0)(6)$ The start operator $Ioc.(0)(6)(6)(6)(6)(6)(6)(6)(6)(6)(6)(6)(6)(6)$	ABS-CBN Canada, ULC	Canada	Cable and satellite	Canadian dollar	100.0	100.0
ABS-CBN Film Productions, Inc. (ABS-CBN Films) Cinescreen, Inc. (Cinescreen) (f) Philippines Philippines Theater operator Philippine peso 100.0 100.0 100.0 Philippine peso 100.0 100.0 100.0 Philippine peso 100.0	ABS-CBN Telecom North America,	California, USA	1 0	,	100.0	100.0
ABS-CBN Film Productions, Inc. (ABS-CBN Films) Cinescreen, Inc. (Cinescreen) (f) Philippines Philippines Theater operator Philippine peso 100.0 100.0 100.0 Philippine peso 100.0 100.0 100.0 Philippine peso 100.0	Films and Music					
Cinescreen, Inc. (Cinescreen) (f) Philippines Theater operator Philippine peso 100.0 100.0 Narrowcast Creative Programs, Inc. (CPI) (v) Philippines Content development, publishing and programming services Others: ABS-CBN Europe Remittance Inc. (d) (i) (v) Philippines Services - money remittance E-Money Plus, Inc. (h) Philippines Services - money remittance ABS-CBN Global Remittance Inc. (d) (i) (v) California, USA Services - money remittance ABS-CBN Canada Remittance Inc. (d) (i) (v) Canada Services - money remittance ABS-CBN Center for Communication Arts, Inc. (e) Philippines Educational/training Philippine peso 100.0 100.0 ABS-CBN Global Cargo Corporation Philippines Real estate Philippine peso 100.0	ABS-CBN Film Productions, Inc.	Philippines	Movie production	Philippine peso	100.0	100.0
Creative Programs, Inc. (CPI) (v) Philippines Content development, publishing and programming services Others: ABS-CBN Europe Remittance Inc. (d) (j) (v) ABS-CBN Europe Remittance Inc. (d) (j) (v) Philippines Services - money remittance E-Money Plus, Inc. (b) Philippines Services - money remittance ABS-CBN Global Remittance Inc. (j) (k) (v) California, USA Services - money remittance ABS-CBN Canada Remittance Inc. (j) (k) (v) Canada Services - money remittance ABS-CBN Canada Remittance Inc. (j) (n) (v) ABS-CBN Canada Remittance Inc. (j) (n) (v) Educational/training ATS, Inc. (e) ABS-CBN Global Cargo Corporation (v) ABS-CBN Integrated and Strategic Philippines ABS-CBN Integrated and Strategic Property Holdings, Inc. ABS-CBN Shared Service Center PTE. ABS-CBN Shared Services Center PTE. Ltd. (j) (m) Professional Services for Television Philippines Services - production Philippine peso 100.0	,	Philippines	Theater operator	Philippine peso	100.0	100.0
Dithers: ABS-CBN Europe Remittance Inc. (d) (i) (y) E-Money Plus, Inc. (b) Philippines ABS-CBN Global Remittance Inc. (i) (k) (y) ABS-CBN Canada Remittance Inc. (i) (i) (i) (i) ABS-CBN Canada Remittance Inc. (i) (ii) (ii) ABS-CBN Canada Remittance Inc. (ii) (iii) (iii) ABS-CBN Canada Remittance Inc. (iii) (iii) (iii) ABS-CBN Integrated and Strategic Philippines ABS-CBN Integrated and Strategic Philippines Real estate Philippine peso 100.0 100.0 100.0 100.0 Arts, Inc. (iii) ABS-CBN Integrated and Strategic Philippines Real estate Philippine peso 100.0 100.0 100.0 100.0 Property Holdings, Inc. ABS-CBN Shared Service Center PTE. Singapore Services - support Singapore dollar (SGD) Professional Services for Television Philippines Services - production Philippine peso 100.0 100.0	Narrowcast					
ABS-CBN Europe Remittance Inc. (d) (i) (v) United Kingdom remittance E-Money Plus, Inc. (b) Philippines Services - money remittance ABS-CBN Global Remittance Inc. (i) (k) (v) California, USA Services - money remittance ABS-CBN Canada Remittance Inc. (i) (n) (v) Canada Services - money remittance ABS-CBN Center for Communication Arts, Inc. (e) ABS-CBN Global Cargo Corporation (t) Philippines Educational/training Philippine peso 100.0 100.0 ABS-CBN Integrated and Strategic Property Holdings, Inc. ABS-CBN Shared Service Center PTE. Singapore Services - support (SGD) Professional Services for Television Philippines Services - production Philippine peso 100.0 100.0 Services - money CAD 100.0 100.0 100.0 100.0 100.0 100.0 100.0 100.0 100.0 100.0 100.0 100.0 100.0 100.0 100.0 100.0 100.0	Creative Programs, Inc. (CPI) (v)	Philippines	publishing and	Philippine peso	100.0	100.0
E-Money Plus, Inc.(b) Philippines Services - money remittance ABS-CBN Global Remittance Inc.(j) (k) (y) California, USA Services - money remittance ABS-CBN Canada Remittance Inc.(j) (n) (y) Canada Services - money remittance CAD 100.0						
remittance ABS-CBN Global Remittance Inc.(i) (k) (y) California, USA Services - money remittance ABS-CBN Canada Remittance Inc.(i) (n) (y) Canada Services - money remittance CAD 100.0 100.0 100.0 100.0 Arts, Inc.(e) ABS-CBN Global Cargo Corporation(t) ARS-CBN Global Cargo Corporation(t) Philippines Non-vessel operations common carrier ABS-CBN Integrated and Strategic Property Holdings, Inc. ABS-CBN Shared Service Center PTE. Ltd.(i) (m) Professional Services for Television Philippines Services - production Philippine peso 100.0	ABS-CBN Europe Remittance Inc. (a) (l) (y)	United Kingdom		GBP	100.0	100.0
remittance ABS-CBN Canada Remittance Inc.(i) (ii) (v) Canada Services - money remittance ABS-CBN Center for Communication Philippines Educational/training Philippine peso ABS-CBN Global Cargo Corporation(i) Philippines Non-vessel operations common carrier ABS-CBN Integrated and Strategic Philippines Real estate Philippine peso 100.0 100.0 100.0 Property Holdings, Inc. ABS-CBN Shared Service Center PTE. Singapore Services - support Singapore dollar (SGD) Professional Services for Television Philippines Services - production Philippine peso 100.0 100.0	E-Money Plus, Inc. ^(b)	Philippines	-	Philippine peso	100.0	100.0
ABS-CBN Center for Communication ABS-CBN Center for Communication Arts, Inc.(e) ABS-CBN Global Cargo Corporation(t) ABS-CBN Integrated and Strategic Property Holdings, Inc. ABS-CBN Shared Service Center PTE. Ltd.(i) (m) Professional Services for Television Philippines Services - money remittance Educational/training Philippine peso Philippine pe	ABS-CBN Global Remittance Inc.(j) (k) (y)	California, USA		USD	100.0	100.0
ABS-CBN Center for Communication Arts, Inc. (e) ABS-CBN Global Cargo Corporation (1) ABS-CBN Global Cargo Corporation (2) ABS-CBN Integrated and Strategic Property Holdings, Inc. ABS-CBN Shared Service Center PTE. Ltd. (i) (m) Professional Services for Television Philippines Educational/training Philippine peso 100.0 100.0 100.0 100.0 100.0 100.0 100.0 100.0 100.0 100.0	ABS-CBN Canada Remittance Inc.(j) (n) (y)	Canada	Services - money	CAD	100.0	100.0
ABS-CBN Global Cargo Corporation ^(t) Philippines Non-vessel operations common carrier ABS-CBN Integrated and Strategic Property Holdings, Inc. ABS-CBN Shared Service Center PTE. Ltd. (i) (m) Professional Services for Television Philippines Non-vessel operations Real estate Philippine peso 100.0 100.0 100.0 100.0 100.0 100.0 100.0 100.0 100.0 100.0 100.0 100.0		Philippines		Philippine peso	100.0	100.0
ABS-CBN Integrated and Strategic Philippines Real estate Philippine peso 100.0 100.0 Property Holdings, Inc. ABS-CBN Shared Service Center PTE. Singapore Services - support Singapore dollar 100.0 100.0 Ltd. (SGD) Professional Services for Television Philippines Services - production Philippine peso 100.0 100.0		Philippines		Philippine peso	100.0	100.0
ABS-CBN Shared Service Center PTE. Singapore Services - support Singapore dollar (SGD) Professional Services for Television Philippines Services - production Philippine peso 100.0 100.0		Philippines		Philippine peso	100.0	100.0
Professional Services for Television Philippines Services - production Philippine peso 100.0 100.0	ABS-CBN Shared Service Center PTE.	Singapore	Services - support		100.0	100.0
	Professional Services for Television	Philippines	Services - production		100.0	100.0

(Forward)



	Place of		Functional	Effective Interest	
Company	Incorporation	Principal Activities	Currency	2021	2020
Grassfed Corporation	Philippines	Services - livestock	Philippine peso	100.0	100.0
Probabilistic Însights, Inc. (aa)	Philippines	Services - support	Philippine peso	100.0	100.0
Rosetta Holdings Corporation (RHC)	Philippines	Holding company	Philippine peso	100.0	100.0
Callirrhoe, Inc.	Philippines	Holding company	Philippine peso	100.0	100.0
Eukelade Holding Corporation	Philippines	Holding company	Philippine peso	100.0	100.0
Sarimanok News Network, Inc.	Philippines	Content development and	Philippine peso	100.0	100.0
		programming services			
The Big Dipper Digital Content & Design, Inc. (Big Dipper)	Philippines	Digital film archiving and central library, content licensing and	Philippine peso	100.0	100.0
The Chosen Bun, Inc. (Chosen Bun) $^{(z)}$	Philippines	transmission Services - restaurant and food	Philippine peso	100.0	100.0
TV Food Chefs, Inc. (bb)	Philippines	Services - restaurant and food	Philippine peso	100.0	100.0
iConnect Convergence, Inc.	Philippines	Service - call center	Philippine peso	100.0	100.0
ABS-CBN Studios, Inc.	Philippines	Production facility	Philippine peso		100.0
Medianow Strategies, Inc. (Medianow) (x)	Philippines	Marketing, sales and	Philippine peso	79.7	79.7
manufacture of State Green, mer (manufacture)	типерине	advertising	Timippine pess		,,,,,
Sapientis Holdings Corporation (Sapientis	Philippines	Holding company	Philippine peso	100.0	100.0
Columbus Technologies, Inc. (CTI) ^(q)	Philippines	Holding company	Philippine peso	70.0	70.0
ABS-CBN Convergence, Inc,	Philippines	Telecommunication	Philippine peso	69.3	69.3
(ABS-C) ^(q)	11		11 1		
ABS-CBN Theme Parks and Resorts Holdings, Inc. (ABS-CBN Theme Parks)	Philippines	Holding company	Philippine peso	100.0	100.0
ABS-CBN Themed Experiences, Inc. (ABS-CBN Themed Experiences) (u)(bb)	Philippines	Management of locations	Philippine peso	100.0	100.0
Play Innovations, Inc. (PII) ^(g) (bb)	Philippines	Theme park	Philippine peso	73.0	73.0
Play Innovations Hungary Kft.	Budapest, Hungary	*	USD	73.0	73.0
(Play Innovations) ^{(j) (g)}	p,g,	F			,
Cable and Broadband					
Sky Vision Corporation (Sky Vision) (w) (see Note 4)	Philippines	Holding Company	Philippine peso	75.0	75.0
Sky Cable Corporation (Sky Cable) (w) (see Note 4)	Philippines	Cable television services	Philippine peso	59.4	59.4
Bisaya Cable Television Network, Inc. ^(h) (i) (w)	Philippines	Cable television services	Philippine peso	59.4	59.4
Bright Moon Cable Networks, Inc.(h)(w)	Philippines	Cable television services	Philippine peso	59.4	59.4
Cavite Cable Corporation(h)(w)	Philippines	Cable television services	Philippine peso	59.4	59.4
Cepsil Consultancy and Management Corporation ^(h) (w)	Philippines	Cable television services	Philippine peso	59.4	59.4
Davao Cableworld Network, Inc. (h) (o) (w)	Philippines	Cable television services	Philippine peso	59.4	59.4
HM Cable Networks, Inc.(h) (w)	Philippines	Cable television services	Philippine peso	59.4	59.4
HM CATV, Inc.(h)(w)	Philippines	Cable television services	Philippine peso	59.4	59.4
Hotel Interactive Systems, Inc. (h) (w)	Philippines	Cable television services	Philippine peso	59.4	59.4
Isla Cable TV, Inc.(h)(w)	Philippines	Cable television services	Philippine peso	59.4	59.4
Moonsat Cable Television, Inc.(h) (o) (w)	Philippines	Cable television services	Philippine peso	59.4	59.4
Pilipino Cable Corporation (PCC) ^{(h) (w)}	Philippines	Cable television services	Philippine peso	59.4	59.4
Satellite Cable TV, Inc.(h)(w)	Philippines	Cable television services	Philippine peso	59.4	59.4
Sun Cable Holdings, Incorporated (SCHI) ^(h) (w)	Philippines	Holding company	Philippine peso	59.4	59.4
Sun Cable Systems Davao, Inc.(h) (i) (w)	Philippines	Cable television services	Philippine peso	59.4	59.4
Sunvision Cable, Inc.(h) (w)	Philippines	Cable television services	Philippine peso	59.4	59.4
Tarlac Cable Television Network, Inc. (h) (w	Philippines	Cable television services	Philippine peso	59.4	59.4
Telemondial Holdings, Inc.(h)(i)(w)	Philippines	Holding company	Philippine peso	59.4	59.4
JMY Advantage Corporation(h) (w)	Philippines	Cable television services	Philippine peso	56.4	56.4
Cebu Cable Television, Inc.(h) (o) (p) (w)	Philippines	Cable television services	Philippine peso	57.4	57.4
Suburban Cable Network, Inc. (h) (w)	Philippines	Cable television services	Philippine peso	54.9	54.9
Pacific CATV, Inc. (Pacific) ^{(h) (o) (w)}	Philippines	Cable television services	Philippine peso	58.0	58.0
First Ilocandia CATV, Inc. (h) (o) (w)	Philippines	Cable television services	Philippine peso	54.9	54.9
Mactan CATV Network, Inc. (h) (o) (p) (w)	Philippines	Cable television services	Philippine peso	56.6	56.6
Discovery Mactan Cable, Inc.(h) (s) (w)	Philippines	Cable television services	Philippine peso	41.6	41.6
Home-Lipa Cable, Inc.(h) (s) (w)	Philippines	Cable television services	Philippine peso	35.6	35.6

 ⁽a) With branches in the Philippines and Taiwan
 (b) Through ABS-CBN Global
 (c) With branches in Italy and Spain
 (d) Subsidiary of ABS-CBN Europe
 (e) Nonstock ownership interest



- (f) On June 5, 2017, the SEC approved the incorporation of Cinescreen. Cinescreen was established primarily to own, acquire, establish, lease, maintain, operate, manage, control, promote, advertise, undertake and carry on the business of theatres, movie houses and places of public amusement and entertainment.
- (g) Through ABS-CBN Theme Parks
- (h) Through Sky Cable
- (i) Subsidiary of SCHI
- (j) Considered as foreign subsidiary
- (k) Subsidiary of ABS-CBN International
- (l) With a branch in Luxembourg
- (m) With a regional operating headquarters in the Philippines
- (n) Through ABS-CBN Hungary
- (o) Subsidiary of PCC
- (p) Through Pacific
- (q) Through Sapientis
- (r) With branch in Korea
- (s) A subsidiary of Sky Cable where Sky Cable effectively owns more than 50% interest
- (t) In liquidation
- (u) On July 7, 2017, the SEC approved the incorporation of ABS-CBN Themed Experiences. ABS-CBN Themed Experiences was established primarily to design, build, develop, manage, operate and maintain theme and amusement parks, hotels, restaurants, coffee shops, refreshment parlors and other attractions and facilities.
- (v) On September 18, 2018, the SEC approved the merger of CPI and ABS-CBN Publishing with the former being the surviving entity.
- (w) In 2012, ABS-CBN acquired additional interest in Sky Vision increasing its economic interest to 24.8%. On the same year, Lopez, Inc. also executed a proxy in favor of ABS-CBN assigning its voting rights in Sky Vision. As a result, ABS-CBN has a voting interest of 75% in Sky Vision since 2012. Sky Vision is the holding company of Sky Cable, where ABS-CBN has an economic interest of 57.4% in 2014. In 2015, ABS-CBN purchased additional shares in Sky Vision increasing its economic interest on Sky Vision and Sky Cable to 75% and 59.4%, respectively.
- (x) In 2014, CPI and Sky Cable entered into an agreement to form a joint venture company. Medianow, which was incorporated on August 22, 2014, is 78.7% effectively owned by the Company in 2014. As a result of the acquisition of additional interest in Sky Vision, economic interest on Medianow increased to 79.7% in 2015.
- (y) On June 30, 2018, ABS-CBN Europe Remittance Inc., ABS-CBN Global Remittance Inc. and ABS-CBN Canada Remittance Inc. ceased operations
- (2) On March 12, 2019, the SEC approved the incorporation of Chosen Bun. Chose Bun was established primarily to raise, process, manufacture and package all kinds of food products; to establish, operate, manage and maintain restaurants, coffee shops, and refreshments parlors; to serve and cater foods, drinks, refreshments and other food or commodities.
- (aa) On June 18, 2019, the SEC approved the incorporation of Probabilistic Insights, Inc. Probabilistic Insights, Inc. was established primarily to provide software products and data science services including but not limited to management consulting, marketing services such as direct marketing, database marketing, workshop facilitation and marketing training.
- (bb) The Company decided to wind-down its food and beverage and experience operations in July 2020.

The Company controls an investee if and only if the Company has:

- Power over the investee (i.e., existing rights that give it the current ability to direct the relevant activities of the investee),
- Exposure, or rights, to variable returns from its involvement with the investee, and
- The ability to use its power over the investee to affect its returns.

When the Company has less than a majority of the voting or similar rights of an investee, the Company considers all relevant facts and circumstances in assessing whether it has power over an investee, including:

- The contractual arrangement with the other vote holders of the investee,
- Rights arising from other contractual arrangements,
- The Company's voting rights and potential voting rights.

The Company re-assesses whether or not it controls an investee if facts and circumstances indicate that there are changes to one or more of the three elements of control. Consolidation of a subsidiary begins when the Company obtains control over the subsidiary and ceases when the Company loses control of the subsidiary. Assets, liabilities, income and expenses of a subsidiary acquired or disposed during the year are included in the consolidated financial statements from the date the Company gains control until the date the Company ceases to control the subsidiary.



The financial statements of the subsidiaries are prepared for the same reporting year as the Parent Company, using consistent accounting policies. All significant intra-group balances, transactions, income and expenses and profits and losses are eliminated in full during consolidation.

Noncontrolling interests represent the portion of profit or loss and net assets not held by the Parent Company and are presented separately from equity attributable to equity holders of the Parent Company in the consolidated financial statements. This includes the equity interests in Sky Vision, Sky Cable and its subsidiaries, subsidiaries of Sapientis, ABS-CBN Theme Parks and Medianow.

A change in the ownership interest of a subsidiary, without a loss of control, is considered as an acquisition or disposal of noncontrolling interest and accounted for as an equity transaction. The difference between the amount by which the noncontrolling interest is adjusted and the fair value of the consideration paid or received is recorded directly in equity.

If the Company loses control over a subsidiary, it:

- Derecognizes the assets (including goodwill) and liabilities of the subsidiary
- Derecognizes the carrying amount of any noncontrolling interest
- Derecognizes the cumulative translation differences recorded in equity
- Recognizes the fair value of the consideration received
- Recognizes the fair value of any investment retained
- Recognizes any surplus or deficit in profit or loss
- Reclassifies the parent's share of components previously recognized in OCI to profit or loss or retained earnings, as appropriate

Profit or loss and each component of OCI are attributed to the equity holders of the Parent Company and to the noncontrolling interests, even if this results in the noncontrolling interests having a deficit balance.

Business Combination and Goodwill

Business combinations are accounted for using the acquisition method. The cost of an acquisition is measured as the aggregate of the consideration transferred, measured at acquisition date fair value and the amount of any noncontrolling interest in the acquiree. For each business combination, the acquirer measures the noncontrolling interest in the acquiree either at fair value or at the proportionate share of the acquiree's identifiable net assets. Acquisition-related costs incurred are expensed and included in administrative expenses.

When the Company acquires a business, it assesses the financial assets and liabilities assumed for appropriate classification and designation in accordance with the contractual terms, economic circumstances and pertinent conditions as at the acquisition date. This includes the separation of embedded derivatives in host contracts by the acquiree.

If the business combination is achieved in stages, the acquisition date fair value of the acquirer's previously held equity interest in the acquiree is remeasured to fair value at the acquisition date through profit or loss. It is then considered in the determination of goodwill.

Any contingent consideration to be transferred by the acquirer will be recognized at fair value at the acquisition date. Subsequent changes to the fair value of the contingent consideration which is deemed to be an asset or liability, will be recognized in profit or loss. If the contingent consideration is classified as equity, it should not be remeasured until it is finally settled within equity.



Goodwill acquired in a business combination is initially measured at cost being the excess of the cost of business combination over the interest in the net fair value of the acquiree's identifiable assets, liabilities and contingent liabilities. If the fair value of the net assets acquired is in excess of the aggregate consideration transferred, the Company re-assesses whether it has correctly identified all of the assets acquired and all of the liabilities assumed and reviews the procedures used to measure the amounts to be recognized at the acquisition date. If the reassessment still results in an excess of the fair value of net assets acquired over the aggregate consideration transferred, then the gain is recognized in the consolidated statement of income.

If the initial accounting for business combination can be determined only provisionally by the end of the period by which the combination is effected because either the fair value to be assigned to the acquiree's identifiable assets, liabilities or contingent liabilities or the cost of the combination can be determined only provisionally, the Company accounts for the combination using provisional values. Adjustment to these provisional values as a result of completing the initial accounting shall be made within 12 months from the acquisition date. The carrying amount of an identifiable asset, liability, or contingent liability that is recognized from that date and goodwill or any gain recognized shall be adjusted from the acquisition date by the amount equal to the adjustment to the fair value at the acquisition date of the identifiable asset, liability or contingent liability being recognized or adjusted.

After initial recognition, goodwill is measured at cost less any accumulated impairment losses. For the purpose of impairment testing, goodwill acquired in a business combination is, from the acquisition date, allocated to each of the Company's cash-generating units that are expected to benefit from the combination, irrespective of whether other assets or liabilities of the acquiree are assigned to those units.

Where goodwill forms part of a cash-generating unit and part of the operation within that unit is disposed of, the goodwill associated with the operation disposed of is included in the carrying amount of the operation when determining the gain or loss on disposal of the operation. Goodwill disposed of in this circumstance is measured based on the relative values of the operation disposed of and the portion of the cash-generating unit retained.

Business Combination Involving Entities under Common Control

Where there are business combinations in which all the combining entities within the group are ultimately controlled by the same ultimate parent before and after the business combination and that the control is not transitory ("business combinations under common control"), the Company may account such business combinations under the acquisition method of accounting or pooling of interests method, if the transaction was deemed to have substance from the perspective of the reporting entity. In determining whether the business combination has substance, factors such as the underlying purpose of the business combination and the involvement of parties other than the combining entities such as the noncontrolling interest, shall be considered.

In cases where the business combination has no substance, the Company shall account for the transaction similar to a pooling of interests. The assets and liabilities of the acquired entities and that of the Company are reflected at their carrying values. The difference in the amount recognized and the fair value of the consideration given, is accounted for as an equity transaction, i.e., as either a contribution or distribution of equity. Further, when a subsidiary is disposed in a common control transaction, the difference in the amount recognized and the fair value of consideration received is also accounted for as an equity transaction.



Foreign Currency Translation and Transaction

Functional and Presentation Currency. The consolidated financial statements are presented in Philippine peso, which is the Parent Company's functional and presentation currency. Each entity determines its own functional currency, which is the currency that best reflects the economic substance of the underlying events and circumstances relevant to that entity, and items included in the financial statements of each entity are measured using that functional currency.

The functional currency of all the subsidiaries, except foreign subsidiaries, is the Philippine peso. The functional currencies of the foreign subsidiaries are disclosed under the Basis of Consolidation section. As at financial reporting date, the assets and liabilities of foreign subsidiaries are translated into the presentation currency of the Parent Company (the Philippine peso) at the rate of exchange ruling at financial reporting date and, their statements of income are translated at the weighted average exchange rates for the year. The exchange differences arising on the translation are taken directly to "Exchange differences on translation of foreign operations" in the OCI and "Exchange differences on translation of foreign operations" account within the equity section of the consolidated statement of financial position. Upon disposal of any of these foreign subsidiaries, the deferred cumulative amount recognized in equity relating to that particular foreign subsidiary will be recognized in the consolidated statement of income. Any goodwill arising on the acquisition of a foreign operation and any fair value adjustments to the carrying amounts of assets and liabilities arising on the acquisition are treated as assets and liabilities of the foreign operation and translated at the spot rate of exchange at the reporting date.

Foreign Currency-denominated Transactions. Transactions in foreign currencies are initially recorded in the functional currency exchange rate ruling at the date of the transactions. Monetary assets and liabilities denominated in foreign currencies are retranslated at the functional currency closing exchange rate at financial reporting date.

All differences are taken to the consolidated statement of income. Nonmonetary items that are measured in terms of historical cost in a foreign currency are translated using the exchange rates at the dates of the initial transactions. Nonmonetary items measured at fair value in a foreign currency are translated using the exchange rates at the date when the fair value was determined.

Fair Value Measurement

The Company measures financial instruments at fair value at each financial reporting date.

Fair value is the estimated price that would be received to sell an asset or paid to transfer a liability in an orderly transaction between market participants at the measurement date. The fair value measurement is based on the presumption that the transaction to sell the asset or transfer the liability takes place either:

- In the principal market for the asset or liability, or
- In the absence of a principal market, in the most advantageous market for the asset or liability.

The principal or the most advantageous market must be accessible by the Company.

The fair value of an asset or a liability is measured using the assumptions that market participants would use when pricing the asset or liability, assuming that market participants act in their economic best interest.



A fair value measurement of a nonfinancial asset takes into account a market participant's ability to generate economic benefits by using the asset in its highest and best use or by selling it to another market participant that would use the asset in its highest and best use.

The Company uses valuation techniques that are appropriate in the circumstances and for which sufficient data are available to measure fair value, maximizing the use of relevant observable inputs and minimizing the use of unobservable inputs.

All assets and liabilities for which fair value is measured or disclosed in the consolidated financial statements are categorized within the fair value hierarchy, described as follows, based on the lowest level input that is significant to the fair value measurement as a whole:

- Level 1: Quoted (unadjusted) market prices in active markets for identical assets or liabilities
- Level 2: Valuation techniques for which the lowest level input that is significant to the fair value measurement is directly or indirectly observable
- Level 3: Valuation techniques for which the lowest level input that is significant to the fair value measurement is unobservable

For assets and liabilities that are recognized in the consolidated financial statements on a recurring basis, the Company determines whether transfers have occurred between levels in the hierarchy by reassessing categorization (based on the lowest level input that is significant to the fair value measurement as a whole) at every financial reporting date.

For the purpose of fair value disclosures, the Company has determined classes of assets and liabilities on the basis of the nature, characteristics and risks of the asset or liability and the level of the fair value hierarchy as explained above (see Note 34).

Financial Statements Classification

The Company presents assets and liabilities in the consolidated statements of financial position based on current/noncurrent classification. An asset is current when it is:

- Expected to be realized or intended to be sold or consumed in the normal operating cycle;
- Held primarily for the purpose of trading;
- Expected to be realized within twelve months after the financial reporting period; or
- Cash or cash equivalent unless restricted from being exchanged or used to settle a liability for at least twelve months after the financial reporting date.

All other assets are classified as noncurrent.

A liability is current when:

- It is expected to be settled in the normal operating cycle;
- It is held primarily for the purpose of trading;
- It is due to be settled within twelve months after the financial reporting date; or
- There is no unconditional right to defer the settlement of the liability for at least twelve months after the financial reporting date.

All other liabilities are classified as noncurrent.

Deferred tax assets and liabilities are classified as noncurrent assets and liabilities, respectively.

Cash and Cash Equivalents

Cash includes cash on hand and in banks. Cash equivalents are short-term, highly liquid investments



that are readily convertible to known amounts of cash with original maturities of three months or less from dates of acquisitions and that are subject to an insignificant risk of change in value.

Short-term Investments

Short-term investments represent investments that are readily convertible to known amounts of cash with original maturities of more than three months to one year.

Financial Instruments

Date of Recognition. Financial instruments are recognized in the consolidated statement of financial position when the Company becomes a party to the contractual provisions of the instrument. Purchases or sales of financial assets that require delivery of assets within the time frame established by regulation or convention in the marketplace are recognized using trade date accounting. Derivatives are recognized on trade date accounting.

Day 1 Difference. Where the transaction price in a non-active market is different from the fair value of other observable current market transactions in the same instrument or based on a valuation technique whose variables include only data from observable market, the Company recognizes the difference between the transaction price and fair value (a Day 1 difference) in the consolidated statement of income. In cases where unobservable data is used, the difference between the transaction price and model value is only recognized in the consolidated statement of income when the inputs become observable or when the instrument is derecognized. For each transaction, the Company determines the appropriate method of recognizing the Day 1 difference amount.

Financial Assets

Initial Recognition and Measurement of Financial Assets. Financial assets are classified, at initial recognition, and subsequently measured at amortized cost, FVOCI, and fair value through profit or loss (FVTPL).

The classification of financial assets at initial recognition depends on the financial asset's contractual cash flow characteristics and the Company's business model for managing them. With the exception of trade receivables that do not contain a significant financing component or for which the Company has applied the practical expedient, the Company initially measures a financial asset at its fair value plus, in the case of a financial asset not at fair value through profit or loss, transaction costs. Trade receivables that do not contain a significant financing component or for which the Company has applied the practical expedient are measured at the transaction price determined under PFRS 15, *Revenue from Contracts with Customers*.

In order for a financial asset to be classified and measured at amortized cost or FVOCI, it needs to give rise to cash flows that are 'solely payments of principal and interest (SPPI)' on the principal amount outstanding. This assessment is referred to as the SPPI test and is performed at an instrument level. Financial assets with cashflows that are not SPPI are classified and measured at FVTPL, irrespective of the business model.

The Company's business model for managing financial assets refers to how it manages its financial assets in order to generate cash flows. The business model determines whether cash flows will result from collecting contractual cash flows, selling the financial assets, or both.

Purchases or sales of financial assets that require delivery of assets within a time frame established by regulation or convention in the market place (regular way trades) are recognized on the trade date, i.e., the date that the Company commits to purchase or sell the asset.



Subsequent Measurement. For purposes of subsequent measurement, financial assets are classified in four categories: financial assets at amortized cost (debt instruments), financial assets at FVOCI with recycling of cumulative gains and losses (debt instruments), financial assets designated at FVOCI with no recycling of cumulative gains and losses upon derecognition (equity instruments), and financial assets at FVTPL.

- a. Financial Assets at Amortized Cost (Debt Instruments). This category is the most relevant to the Company. The Company measures financial assets at amortized cost if both of the following conditions are met:
 - the financial asset is held within a business model with the objective to hold financial assets in order to collect contractual cash flows; and
 - the contractual terms of the financial asset give rise on specified dates to cash flows that are solely payments of principal and interest on the principal amount outstanding.

Financial assets at amortized cost are subsequently measured using the effective interest (EIR) method and are subject to impairment. Gains and losses are recognized in profit or loss when the asset is derecognized, modified or impaired.

This category includes the Company's cash and cash equivalents, short-term investments, trade and other receivables and deposits (included under "Other noncurrent assets" account).

- b. *Financial Assets at FVOCI (Debt Instruments)*. The Company measures debt instruments at fair value through OCI if both of the following conditions are met:
 - the financial asset is held within a business model with the objective of both holding to collect contractual cash flows and selling; and
 - the contractual terms of the financial asset give rise on specified dates to cash flows that are solely payments of principal and interest on the principal amount outstanding.

For debt instruments at FVOCI, interest income, foreign exchange revaluation and impairment losses or reversals are recognized in the consolidated statement of income and computed in the same manner as for financial assets measured at amortized cost. The remaining fair value changes are recognized in OCI. Upon derecognition, the cumulative fair value change recognized in OCI is recycled to profit or loss.

The Company has no debt instruments at FVOCI as at December 31, 2021 and 2020.

c. Financial Assets designated at FVOCI (Equity Instruments). Upon initial recognition, the Company can elect to classify irrevocably its equity investments as equity instruments designated at fair value through OCI when they meet the definition of equity under PAS 32, Financial Instruments: Presentation and are not held for trading. The classification is determined on an instrument-by-instrument basis.

Gains and losses on these financial assets are never recycled to profit or loss. Dividends are recognized as other income in the statement of profit or loss when the right of payment has been established, except when the Company benefits from such proceeds as a recovery of part of the cost of the financial asset, in which case, such gains are recorded in OCI. Equity instruments designated at FVOCI are not subject to impairment assessment.

The Company elected to classify irrevocably its listed and non-listed equity investments and proprietary investments in club shares under this category.



d. Financial Assets at FVTPL. Financial assets at FVTPL include financial assets held for trading, financial assets designated upon initial recognition at fair value through profit or loss, or financial assets mandatorily required to be measured at fair value. Financial assets are classified as held for trading if they are acquired for the purpose of selling or repurchasing in the near term. Derivatives, including separated embedded derivatives, are also classified as held for trading unless they are designated as effective hedging instruments. Financial assets with cash flows that are not solely payments of principal and interest are classified and measured at fair value through profit or loss, irrespective of the business model. Notwithstanding the criteria for debt instruments to be classified at amortized cost or at fair value through OCI, as described above, debt instruments may be designated at fair value through profit or loss on initial recognition if doing so eliminates, or significantly reduces, an accounting mismatch.

Financial assets at FVTPL are carried in the consolidated statement of financial position at fair value with net changes in fair value recognized in the consolidated statement of income.

This category includes derivative instruments.

The Company has not designated any financial assets at FVTPL as at December 31, 2021 and 2020.

Embedded Derivatives. A derivative embedded in a hybrid contract, with a financial liability or nonfinancial host, is separated from the host and accounted for as a separate derivative if: the economic characteristic and risks are not closely related to the host; a separate instrument with the same terms as the embedded derivative would meet the definition of a derivative; and the hybrid contract is not measured at fair value through profit or loss. Embedded derivatives are measured at fair value with changes in fair value recognized in profit or loss. Reassessment only occurs if there is either a change in the terms of the contract that significantly modifies the cash flows that would otherwise be required or a reclassification of a financial asset out of the fair value through profit or loss category.

A derivative embedded with a hybrid contract containing a financial asset host is not accounted for separately. The financial asset host together with the embedded derivative is required to be classified in its entirety as a financial asset at fair value through profit or loss.

The Company has no embedded derivatives as at December 31, 2021 and 2020.

Derecognition of Financial Assets. A financial asset (or, where applicable, a part of a financial asset or part of a group of similar financial assets) is primarily derecognized (i.e., removed from the Company's consolidated statement of financial position) when:

- the rights to receive cash flows from the asset have expired; or
- the Company has transferred its rights to receive cash flows from the asset or has assumed an obligation to pay the received cash flows in full without material delay to a third party under a 'pass-through' arrangement; and either (a) the Company has transferred substantially all the risks and rewards of the asset, or (b) the Company has neither transferred nor retained substantially all the risks and rewards of the asset, but has transferred control of the asset.

When the Company has transferred its rights to receive cash flows from an asset or has entered into a pass-through arrangement, it evaluates if, and to what extent, it has retained the risks and rewards of ownership. When it has neither transferred nor retained substantially all of the risks and rewards of the asset, nor transferred control of the asset, the Company continues to recognize the transferred asset to the extent of its continuing involvement. In that case, the Company also recognizes an



associated liability. The transferred asset and the associated liability are measured on a basis that reflects the rights and obligations that the Company has retained.

Continuing involvement that takes the form of a guarantee over the transferred asset is measured at the lower of the original carrying amount of the asset and the maximum amount of consideration that the Company could be required to repay.

Modification of financial assets

The Company derecognizes a financial asset when the terms and conditions have been renegotiated to the extent that, substantially, it becomes a new asset, with the difference between its carrying amount and the fair value of the new asset recognized as a derecognition gain or loss in profit or loss, to the extent that an impairment loss has not already been recorded.

The Company considers both qualitative and quantitative factors in assessing whether a modification of financial asset is substantial or not. When assessing whether a modification is substantial, the Company considers the following factors, among others:

- Change in currency
- Introduction of an equity feature
- Change in counterparty
- If the modification results in the asset no longer considered "solely payment for principal and interest"

The Company also performs a quantitative assessment similar to that being performed for modification of financial liabilities. In performing the quantitative assessment, the Company considers the new terms of a financial asset to be substantially different if the present value of the cash flows under the new terms, including any fees paid net of any fees received and discounted using the original effective interest rate, is at least 10% different from the present value of the remaining cash flows of the original financial asset.

When the contractual cash flows of a financial asset are renegotiated or otherwise modified and the renegotiation or modification does not result in the derecognition of that financial asset, the Company recalculates the gross carrying amount of the financial asset as the present value of the renegotiated or modified contractual cash flows discounted at the original EIR (or credit-adjusted EIR for purchased or originated credit-impaired financial assets) and recognizes a modification gain or loss in the statement of income.

When the modification of a financial asset results in the derecognition of the existing financial asset and the subsequent recognition of a new financial asset, the modified asset is considered a 'new' financial asset. Accordingly, the date of the modification shall be treated as the date of initial recognition of that financial asset when applying the impairment requirements to the modified financial asset. The newly recognized financial asset is classified as Stage 1 for ECL measurement purposes, unless the new financial asset is deemed to be originated as credit impaired (POCI).

Impairment of Financial Assets and Contract Assets. The Company recognizes an expected credit loss (ECL) for all debt instruments not held at fair value through profit or loss. ECLs are based on the difference between the contractual cash flows due in accordance with the contract and all the cash flows that the Company expects to receive, discounted at an approximation of the original effective interest rate. The expected cash flows will include cash flows from the sale of collateral held or other credit enhancements that are integral to the contractual terms.



ECLs are recognized in two stages. For credit exposures for which there has not been a significant increase in credit risk since initial recognition, ECLs are provided for credit losses that result from default events that are possible within the next 12-months (a 12-month ECL). For those credit exposures for which there has been a significant increase in credit risk since initial recognition, a loss allowance is required for credit losses expected over the remaining life of the exposure, irrespective of the timing of the default (a lifetime ECL).

For cash and cash equivalents and short-term investments, the Company applies a general approach in calculating ECLs. The Company recognizes a loss allowance based on either 12-month ECL or lifetime ECL, depending on whether there has been a significant increase in credit risk on its cash and cash equivalents and short-term investments since initial recognition.

For trade and other receivables and contract assets, the Company applies a simplified approach in calculating ECLs. Therefore, the Company does not track changes in credit risk, but instead recognizes a loss allowance based on lifetime ECLs at each reporting date. The Company has established a provision matrix that is based on its historical credit loss experience, adjusted for forward-looking factors specific to the debtors and the economic environment.

The Company considers a financial asset in default when contractual payments are generally 60 to 90 days past due. However, in certain cases, the Company may also consider a financial asset to be in default when internal or external information indicates that the Company is unlikely to receive the outstanding contractual amounts in full before taking into account any credit enhancements held by the Company. A financial asset is written off when there is no reasonable expectation of recovering the contractual cash flows.

Financial Liabilities

Initial Recognition and Measurement of Financial Liabilities. Financial liabilities are classified, at initial recognition, as financial liabilities at FVTPL, loans and borrowings, payables, or as derivatives designated as hedging instruments in an effective hedge, as appropriate.

All financial liabilities are recognized initially at fair value and, in the case of loans and borrowings and payables, net of directly attributable transaction costs.

The Company's financial liabilities are trade and other payables, interest-bearing loans and borrowings, obligations for program rights, convertible note and customers' deposits (included under "Other noncurrent liabilities" account).

Subsequent Measurement. The measurement of financial liabilities depends on their classification, as described below:

a. *Financial Liabilities at FVTPL*. Financial liabilities at FVTPL include financial liabilities held for trading and financial liabilities designated upon initial recognition as at FVTPL.

Financial liabilities are classified as held for trading if they are incurred for the purpose of repurchasing in the near term. This category also includes derivative financial instruments entered into by the Company that are not designated as hedging instruments in hedge relationships as defined by PFRS 9. Separated embedded derivatives are also classified as held for trading unless they are designated as effective hedging instruments.



Gains or losses on liabilities held for trading are recognized in the consolidated statement of income. Financial liabilities designated upon initial recognition at fair value through profit or loss are designated at the initial date of recognition, and only if the criteria in PFRS 9 are satisfied.

The Company has not designated any financial liability as at FVTPL.

b. *Financial Liabilities at Amortized Cost*. This is the category most relevant to the Company. After initial recognition, interest-bearing loans and borrowings are subsequently measured at amortized cost using the EIR method. Gains and losses are recognized in profit or loss when the liabilities are derecognized as well as through the EIR amortization process.

Amortized cost is calculated by taking into account any discount or premium on acquisition and fees or costs that are an integral part of the EIR. The EIR amortization is included under "Finance costs" account in the consolidated statement of income.

Classified under this category are trade and other payables, interest-bearing loans and borrowings, obligations for program rights, convertible note and customers' deposits (included under "Other noncurrent liabilities" account).

Derecognition of Financial Liabilities. A financial liability is derecognized when the obligation under the liability is discharged, cancelled or has expired.

Where an existing financial liability is replaced by another from the same lender on substantially different terms, or the terms of an existing liability are substantially modified, such an exchange or modification is treated as a derecognition of the original liability and the recognition of a new liability, and the difference in the respective carrying amounts is recognized in the consolidated statement of income.

Exchange or modification

The Company considers both qualitative and quantitative factors in assessing whether a modification of financial liabilities is substantial or not. The terms are considered substantially different if the present value of the cash flows under the new terms, including any fees paid net of any fees received and discounted using the original effective interest rate, is at least 10% different from the present value of the remaining cash flows of the original financial liability. However, under certain circumstances, modification or exchange of a financial liability may still be considered substantial, even where the present value of the cash flows under the new terms is less than 10% different from the present value of the remaining cash flows of the original financial liability. There may be situations where the modification of the financial liability is so fundamental that immediate derecognition of the original financial liability is appropriate (e.g., restructuring a financial liability to include an embedded equity component).

When an existing financial liability is replaced by another from the same lender on substantially different terms, or the terms of an existing liability are substantially modified, such an exchange or modification is treated as a derecognition of the original liability and the recognition of a new liability. The difference between the carrying value of the original financial liability and the fair value of the new liability is recognized in profit or loss.

When the exchange or modification of the existing financial liability is not considered as substantial, the Company recalculates the gross carrying amount of the financial liability as the present value of the renegotiated or modified contractual cash flows discounted at the original EIR and recognizes a modification gain or loss in profit or loss.



If modification of terms is accounted for as an extinguishment, any costs or fees incurred are recognized as part of the gain or loss on the extinguishment. If the modification is not accounted for as an extinguishment, any costs or fees incurred adjust the carrying amount of the financial instrument and are amortized over the remaining term of the modified financial instrument.

Classification of Financial Instruments Between Liability and Equity

A financial instrument is classified as liability if it provides for a contractual obligation to:

- deliver cash or another financial asset to another entity;
- exchange financial assets or financial liabilities with another entity under conditions that are potentially unfavorable to the Company; or
- satisfy the obligation other than by the exchange of a fixed amount of cash or another financial asset for a fixed number of own equity shares.

If the Company does not have an unconditional right to avoid delivering cash or another financial asset to settle its contractual obligation, the obligation meets the definition of a financial liability.

The components of issued financial instruments that contain both liability and equity elements are accounted for separately, with the equity component being assigned the residual amount after deducting from the instrument as a whole the amount separately determined as the fair value of the liability component on the date of issue.

Offsetting Financial Instruments

Financial assets and financial liabilities are offset with the net amount reported in the consolidated statement of financial position if, and only if, there is a currently enforceable legal right to offset the recognized amounts and there is an intention to settle on a net basis, or to realize the asset and settle the liability simultaneously. The Company assesses that it has a currently enforceable right of offset if the right is not contingent on a future event, and is legally enforceable in the normal course of business, event of default, and event of insolvency or bankruptcy of the Company and all of the counterparties.

Inventories

Inventories are valued at the lower of cost and net realizable value. Cost is determined using the moving average method. Net realizable value of inventories that are for sale is the selling price in the ordinary course of business, less the cost of marketing and distribution. Net realizable value of inventories not held for sale is the current replacement cost.

Other Current Assets

Restricted Cash. Restricted cash pertains to funds intended for debt repayment and is not available for any disbursement transactions other than its specified purpose.

Creditable Withholding Taxes (CWT). CWT represents the amount withheld by the Company's customers in relation to its revenues. These are recognized upon collection of the related billings and are utilized as tax credits against income tax due as allowed by the Philippine taxation laws and regulations.

Advances to Suppliers. Advances to suppliers represent advance payments on goods to be received or services to be incurred in connection with the Company's operations and are generally applied to acquisition of inventories and fixed assets and availment of services and others within the next financial year.



Preproduction Expenses. Preproduction expenses represent costs incurred prior to the airing of the programs or episodes. These costs include talent fees of artists and production staff and other costs directly attributable to production of programs. These are charged to expense upon airing of the related program or episodes. Costs related to previously taped episodes determined not to be aired are charged to expense.

Prepayments. Prepayments are carried at cost and are amortized on a straight-line basis over the period of expected usage, which is equal to or less than 12 months or within the normal operating cycle.

Noncurrent Assets Held for Sale

Noncurrent assets is classified as held for sale if their carrying amounts will be recovered principally through a sale transaction rather than through continuing use. Non-current assets classified as held for sale are measured at the lower of their carrying amount and fair value less costs to sell. Costs to sell are the incremental costs directly attributable to the disposal of an asset, excluding finance costs and income tax expense.

The criteria for held for sale classification is regarded as met only when the sale is highly probable, and the asset or disposal group is available for immediate sale in its present condition. Actions required to complete the sale should indicate that it is unlikely that significant changes to the sale will be made or that the decision to sell will be withdrawn. Management must be committed to the plan to sell the asset and the sale expected to be completed within one year from the date of the classification.

Property, plant and equipment and intangible assets are not depreciated or amortized once classified as held for sale. Assets and liabilities classified as held for sale are presented separately as current items in the consolidated statement of financial position.

Property and Equipment

Property and equipment, except land, are carried at cost (including capitalized interest), excluding the costs of day-to-day servicing, less accumulated depreciation, amortization and any impairment in value. Such cost includes the cost of replacing part of such property and equipment when that cost is incurred if the recognition criteria are met. Land is stated at cost, which includes initial purchase price and other cost directly attributable in bringing such asset to its working condition, less any impairment in value.

Initial installation costs, including materials, labor and overhead costs are capitalized as part of distribution equipment (included in the "Towers, transmission, television, radio, movie and auxiliary equipment" account) and depreciated over the subscriber relationship or the estimated useful life of the distribution equipment whichever is shorter. The costs of subsequent disconnection and reconnection are charged to profit or loss when incurred.

Unissued spare parts represent major spare parts that can be used only in connection with the distribution equipment. Unissued spare parts are not depreciated but tested for impairment until these become available for use. These are included in the "Other equipment" account.

When each major inspection is performed, its cost is recognized in the carrying amount of the property and equipment as a replacement if the recognition criteria are satisfied.

The Company recognizes right-of-use assets at the commencement date of the lease (i.e., the date the underlying asset is available for use). Right-of-use assets are initially measured at cost, less any accumulated depreciation and impairment losses, and adjusted for any remeasurement of lease liabilities. The initial cost of right-of-use assets includes the amount of lease liabilities recognized, initial direct costs incurred, lease payments made at or before the commencement date less any lease



incentives received and estimate of costs to be incurred by the lessee in dismantling and removing the underlying asset, restoring the site on which it is located or restoring the underlying asset to the condition required by the terms and conditions of the lease, unless those costs are incurred to produce inventories

Unless the Company is reasonably certain to obtain ownership of the leased asset at the end of the lease term, the recognized right-of-use assets are depreciated on a straight-line basis over the shorter of their estimated useful life and lease term. Right-of-use assets are subject to impairment.

Depreciation and amortization are computed on a straight-line method over the following useful lives of property and equipment:

Asset Type	Number of Years
Land improvements	5 to 10
Right-of-use assets	5 to 9
Buildings and improvements	10 to 40
Towers, transmission, television, radio, movie and	
auxiliary equipment	5 to 20
Other equipment	3 to 25

The property and equipment's residual values, useful lives and method of depreciation and amortization are reviewed, and adjusted if appropriate, at each financial reporting date.

Construction in-progress represents equipment under installation and building under construction and is stated at cost, which includes cost of construction and other direct costs. Construction in-progress is not depreciated until such time that the relevant assets are completed and become available for operational use.

An item of property and equipment is derecognized upon disposal or when no future economic benefits are expected from its use or disposal. Any gain or loss arising on derecognition of the asset (calculated as the difference between the net disposal proceeds and the carrying amount of the asset) is included in the consolidated statement of income in the year the asset is derecognized.

Asset Retirement Obligation

The net present value of legal obligations associated with the retirement of an item of property and equipment that resulted from the acquisition, construction or development and the normal operations of property and equipment is recognized in the period in which it is incurred and a reasonable estimate of the obligation can be made. This is included as part of "Other noncurrent liabilities" account in the consolidated statement of financial position. These obligations are accreted and such accretion is recognized as expense in the consolidated statement of income. The related asset retirement cost is capitalized under "Property and equipment" account in the consolidated statement of financial position and is being depreciated on a straight-line basis.

Intangible Assets

Intangible assets acquired separately are measured on initial recognition at cost. If payment for an intangible asset is deferred beyond normal credit terms, its cost is the cash price equivalent. The difference between this amount and the total payments is recognized as interest expense over the period of credit. The cost of intangible assets acquired in a business combination is the fair value as at the date of acquisition. The useful lives of intangible assets are assessed to be either finite or indefinite. Following initial recognition, intangible assets are carried at cost less any accumulated amortization in the case of intangible assets with finite lives, and any accumulated impairment losses. Intangible assets with finite lives are amortized over the useful economic life and assessed for



impairment whenever there is an indication that the intangible asset may be impaired. The amortization period and method for an intangible asset with a finite useful life is reviewed at least each financial reporting date. Changes in the expected useful life or the expected pattern of consumption of future economic benefits embodied in the asset is accounted for by changing the amortization period or method, as appropriate, and treated as changes in accounting estimates. The amortization of intangible assets with finite lives is recognized in the consolidated statement of income in the expense category consistent with the function of the intangible asset.

Intangible assets with indefinite useful lives are tested for impairment annually or more frequently if an indication of impairment exists either individually or at the cash-generating unit level. Such intangibles are not amortized. Intangible asset with an indefinite life is reviewed annually to determine whether indefinite life assessment continues to be supportable. If not, the change in the useful life assessment from indefinite to finite is made on a prospective basis.

Amortization of program rights is computed on a straight-line method over the following method:

Category	Policy	
Specific run with specific terms		
Multiple runs with specific terms	For fixed term program and film rights, amortized on a straight-line basis over the license term as indicated in the contract, regardless if program and film right is aired or not.	
Multiple runs with indefinite start date of license term	Thin right is affect of flot.	
Perpetual rights	For perpetuity program and film rights, amortized on a straight-line basis at the beginning of the term as indicated in the contract, regardless if the program and film right is aired or not, and shall run over a period of 15 years from the start of amortization.	

Effective January 1, 2019, in view of the change in the expected pattern of economic benefits from the assets, the Company revised the estimated useful life and amortization method of cable channels from indefinite life to remaining useful life of 10 years (see Note 3).

The policies applied on other intangible assets are as follows:

Intangible Asset	Useful Lives	Amortization Method Used	Impairment Testing	Current and Noncurrent Classification
Music Rights	Finite (useful economic benefit) – 50 years	Amortized on a straight-line basis over the economic useful life	If the remaining expected benefit period is shorter than the Company's initial estimates, the Company accelerates amortization of the cost. Impairment loss is also recognized if the carrying value exceeds the asset's recoverable amount.	Based on the estimated year of usage
Movie In- process/Filmed Entertainment	Finite	Amortized on accelerated method (i.e., majority of the cost is amortized	If the unamortized film cost is higher than the fair value of the film, the asset is written down to its recoverable amount.	Based on the estimated year of usage



Intangible Asset	Useful Lives	Amortization Method Used	Impairment Testing	Current and Noncurrent Classification
		upon showing and the remainder is over 15 years)		
Story and Publication	Finite (useful economic benefit) – 10 to 50 years	Amortized on a straight-line basis over the economic useful life	If the remaining expected benefit period is shorter than the Company's initial estimates, the Company accelerates amortization of the cost. Impairment loss is also recognized if the carrying value exceeds the asset's recoverable amount.	Based on the estimated year of usage
Video Rights, and Record Master	Finite – six months	Amortized on a straight-line basis over six months	If the remaining expected benefit period is shorter than the Company's initial estimates, the Company accelerates amortization of the cost. Impairment loss is also recognized if the carrying value exceeds the asset's recoverable amount.	Current
Customer Relationships	Finite – 3 to 25 years	Amortized on a straight-line basis over the estimated customer service life	If the remaining expected benefit period is shorter than the Company's initial estimates, the Company accelerates amortization of the cost. Impairment loss is also recognized if the carrying value exceeds the asset's recoverable amount.	Noncurrent
Cable Channels - CPI	Finite - 10 years	Amortized on a straight-line basis over a period of 10 years	If the remaining expected benefit period is shorter than the Company's initial estimates, the Company accelerates amortization of the cost. Impairment loss is also recognized if the carrying value exceeds the asset's recoverable amount.	Noncurrent
Production and Distribution Business - Middle East	Finite - 25 years	Amortized on a straight-line basis over the period of 25 years	If the remaining expected benefit period is shorter than the Company's initial estimates, the Company accelerates amortization of the cost. Impairment loss is also recognized if the carrying value exceeds the asset's recoverable amount.	Noncurrent



Intangible Asset	Useful Lives	Amortization Method Used	Impairment Testing	Current and Noncurrent Classification
Trademarks	Indefinite	No amortization	Annually and more frequently when an indication of impairment exists. Impairment loss is also recognized if the carrying value exceeds the asset's recoverable amount.	Noncurrent
Licenses - Wireless Business	Indefinite	No amortization	Annually and more frequently when an indication of impairment exists. Impairment loss is also recognized if the carrying value exceeds the asset's recoverable amount.	Noncurrent
Licenses - Franchise	Finite - 10 years	Amortized on a straight-line basis over the period of 10 years	If the remaining expected benefit period is shorter than the Company's initial estimates, the Company accelerates amortization of the cost. Impairment loss is also recognized if the carrying value exceeds the asset's recoverable amount.	Noncurrent
Digital Platforms	Finite - 5 years	Amortized on a straight-line basis over the estimated useful life	If the expected benefit period is shorter than the Company's initial estimates, the Company accelerates the amortization of the cost	Noncurrent
IP Block	Indefinite	No amortization	Annually and more frequently when an indication of impairment exists. Impairment loss is also recognized if the carrying value exceeds the asset's recoverable amount.	Noncurrent
Business Process Re-engineering	Finite - 7 years	Amortized on a straight-line basis over the estimated useful life	If the expected benefit period is shorter than the Company's initial estimates, the Company accelerates the amortization of the cost	Noncurrent

Investment Properties

Investment properties, except land, are measured at cost, including transaction costs, less accumulated depreciation and any impairment in value. The carrying amount includes the cost of replacing part of an existing investment property at the time the cost is incurred if the recognition criteria are met, and excludes day-to-day servicing of an investment property. Land is stated at cost, less any impairment in value.



Transfers are made to or from investment property only when there is a change in use. For a transfer from investment property to owner-occupied property, the deemed cost for subsequent accounting is the carrying value at the date of change in use. If owner-occupied property becomes an investment property, the Company accounts for such property in accordance with the policy stated under "Property and equipment" account up to the date of change in use.

Investment properties are derecognized when either they have been disposed of or when the investment property is permanently withdrawn from use and no future economic benefit is expected from its disposal. Any gains or losses on the retirement or disposal of an investment property are recognized in the consolidated statement of income in the year of retirement or disposal.

<u>Investments in Associates</u>

The Company's investments in associates are accounted for under the equity method of accounting. An associate is an entity over which the Company has significant influence or the power to participate in the financial and operating policy decisions of the investee, but has no control or joint control over those policies.

The considerations made in determining significant influence are similar to those necessary to determine control over subsidiaries.

Under the equity method, investment in associates is carried in the consolidated statement of financial position at cost plus post-acquisition changes in the Company's share in net assets of the associate. Goodwill relating to an associate is included in the carrying amount of the investment and is not tested for impairment. The consolidated statement of income reflects the Company's share on the financial performance of an associate. When the Company's share of losses in an associate equal or exceeds its interest in the associate, including any other unsecured receivables, the Company does not recognize further losses, unless it has incurred obligations or made payments on behalf of the associate. Where there has been a change recognized directly in the equity of the associate, the Company recognizes its share in any changes and discloses this, when applicable, in the consolidated statement of changes in equity.

The reporting dates of the associates and the Company are identical and the associates' accounting policies conform to those used by the Company for like transactions and events in similar circumstances. Unrealized intercompany gains and losses arising from the transactions with the associate are eliminated to the extent of the interest in the associate.

Upon loss of significant influence over the associate, the Company measures and recognizes any retained investment at its fair value. Any difference between the carrying amount of the associate upon loss of significant influence and the fair value of the retained investment and proceeds from disposal is recognized in the consolidated statement of income.

Investments in Joint Ventures

A joint venture is a type of joint arrangement whereby the parties that have joint control of the arrangement have rights to the net assets of the joint venture. Joint control is the contractually agreed sharing of control of an arrangement, which exists only when decisions about the relevant activities require unanimous consent of the parties sharing control. The considerations made in determining joint control are similar to those necessary to determine control over subsidiaries.

The Company's investments in joint ventures are accounted for using the equity method. Under the equity method, the investment in a joint venture is carried in the consolidated statement of financial position at cost plus post-acquisition changes in the Company's share in net assets of the joint venture. Goodwill relating to the joint venture is included in the carrying amount of the investment



and is neither amortized nor individually tested for impairment. The consolidated statement of income reflects the Company's share of the results of operations of the joint venture. Any change in the OCI of the joint venture is presented as part of the Company's OCI. In addition, when there has been a change recognized directly in the equity of the joint venture, the Company recognizes its share of any changes, when applicable, in the consolidated statement of changes in equity. Unrealized gains and losses resulting from transactions between the Company and the joint venture are eliminated to the extent of the interest in the joint venture.

The aggregate of the Company's share in profit or loss of a joint venture is shown in the face of the consolidated statement of income outside operating profit and represents share in income or loss after tax and noncontrolling interests in the subsidiaries of the joint venture.

The reporting dates of the joint venture and the Company and the joint venture's accounting policies conform to those used by the Company for like transactions and events in similar circumstances.

Upon loss of joint control over the joint venture, the Company measures and recognizes any retained investment at its fair value. Any difference between the carrying amount of the former joint venture upon loss of joint control and the fair value of the retained investment and proceeds from disposal is recognized in the consolidated statement of income.

When the remaining investment in a joint venture constitutes significant influence, it is accounted for as an investment in an associate. The Company continues to apply the equity method and does not remeasure the retained interest.

Tax Credits

Tax credits from government airtime sales availed under Presidential Decree (PD) No. 1362 are recognized in the books upon actual airing of government commercials and advertisements. These are included under "Other noncurrent assets" account in the consolidated statement of financial position.

Impairment of Nonfinancial Assets

The Company assesses at each financial reporting date whether there is an indication that property and equipment, investment properties, program rights and other intangible assets with finite lives, investments in associates and joint ventures and tax credits may be impaired. If any such indication exists, or when annual impairment testing for an asset is required, the Company makes an estimate of the asset's recoverable amount. An asset's recoverable amount is the higher of an asset's or cashgenerating unit's fair value, less costs to sell and its value in use and is determined for an individual asset, unless the asset does not generate cash inflows that are largely independent of those from other assets or groups of assets. Where the carrying amount of an asset exceeds its recoverable amount, the asset is considered impaired and is written down to its recoverable amount. In assessing value in use, the estimated future cash flows are discounted to their present value using a pre-tax discount rate that reflects current market assessments of the time value of money and the risks specific to the asset. Impairment losses are recognized in the consolidated statement of income in those expense categories consistent with the function of the impaired asset.

For assets excluding goodwill, an assessment is made at each financial reporting date as to whether there is any indication that previously recognized impairment losses may no longer exist or may have decreased. If such indication exists, the recoverable amount is estimated.

A previously recognized impairment loss is reversed only if there has been a change in the estimates used to determine the asset's recoverable amount since the last impairment loss was recognized. If that is the case, the carrying amount of the asset is increased to its recoverable amount. The increased



amount cannot exceed the carrying amount that would have been determined, net of depreciation and amortization, had no impairment loss been recognized for the asset in prior years. Such reversal is recognized in the consolidated statement of income. After such a reversal, the depreciation and amortization are adjusted in future periods to allocate the asset's revised carrying amount, less any residual value, on a systematic basis over its remaining useful life.

The following criteria are also applied in assessing impairment of specific nonfinancial assets:

Intangible Assets with Indefinite Life. Goodwill, cable channels, trademark, licenses and IP block are reviewed for impairment, annually or more frequently if events or changes in circumstances indicate that the carrying value may be impaired. Impairment is determined for goodwill, cable channels, trademarks, licenses and IP block by assessing the recoverable amount of the cash-generating units, to which the goodwill, cable channels, trademarks, licenses and IP block relates. Where the recoverable amount of the cash-generating unit (or group of cash-generating units) is less than the carrying amount of the cash-generating unit (or group of cash-generating units) to which the goodwill, cable channels, trademarks, licenses and IP block has been allocated, an impairment loss is recognized in the consolidated statement of income. Impairment losses relating to goodwill cannot be reversed for subsequent increases in its recoverable amount in future periods. The Company performs its annual impairment test of goodwill, cable channels, trademarks, licenses and IP block as at December 31 of each year.

Investments in Associates and Joint Ventures. After application of the equity method, the Company determines whether it is necessary to recognize any additional impairment loss with respect to the Company's net investments in the associates and joint ventures. The Company determines at each financial reporting date whether there is any objective evidence that the investments in associates and joint ventures are impaired. If this is the case, the Company calculates the amount of impairment as being the difference between the recoverable amount of an investment in associate and joint ventures and the carrying value and recognizes the loss as part of "Equity in net earnings (losses) of associates and joint ventures" in the consolidated statement of income.

Paid-in Capital

The Company has issued par value capital stock that is classified as equity. Incremental costs directly attributable to the issuance of new capital stock are shown in equity as a deduction, net of tax, from the proceeds.

When the Company issues its par value shares, the proceeds shall be credited to the "Capital stock" account in the consolidated statement of financial position to the extent of the par value, with any excess being reflected as "Additional paid-in capital" in the consolidated statement of financial position.

Where the Company purchases its capital stock and PDRs issued by ABS-CBN Holdings that are convertible to Parent Company common shares (recorded as "Treasury shares and PDRs convertible to common shares" account in the consolidated statement of financial position), the consideration paid, including any directly attributable incremental costs (net of applicable taxes) is deducted from equity attributable to the equity holders of the Parent Company until the shares are cancelled or reissued. Where such shares are subsequently reissued, any consideration received, net of any directly attributable incremental transaction costs and the related tax effects, is included in equity attributable to the equity holders of the Parent Company.

Share-based Payment Transactions

Employees and talents (including directors) of the Company receive remuneration in the form of share-based payment transactions from the Parent Company and from Lopez Holdings Corporation (a



commonly-controlled entity), whereby eligible participants render services as consideration for equity instruments (equity-settled transactions). Selected key employees of the Company, also receive remuneration in the form of share-based payment transactions, whereby the Company incurs a liability to pay cash (cash-settled transactions) to the employees in consideration for their services rendered.

Equity-settled Transactions. The cost of equity-settled transactions is determined by the fair value of the stock options at the date the option is granted. The fair value is determined using the Black-Scholes-Merton Option Pricing Model. In valuing equity-settled transactions, no account is taken of any performance conditions, other than conditions linked to the price of the subjected shares ("market conditions") and non-vesting conditions, if applicable.

The cost of equity-settled transactions is recognized, together with a corresponding increase in "Share-based payment plan" account in equity, over the period in which the performance and/or service conditions are fulfilled (the vesting period).

The cumulative expense recognized for equity-settled transactions at each financial reporting date until the vesting date reflects the extent to which the vesting period has expired and the best estimate of the number of equity instruments that will ultimately vest at that date. The current income or expense charges in "Personnel expenses", under "General and administrative expenses" account in the consolidated statement of income, represents the movement in cumulative expense recognized as at financial reporting date.

No expense is recognized for awards that do not ultimately vest.

When the terms of an equity-settled transaction award are modified, the minimum expense recognized is the expense as if the terms had not been modified, if the original terms of the award are met. An additional expense is recognized for any modification that increases the total fair value of the share-based payment transaction, or is otherwise beneficial to the employee as measured at the date of modification.

When an equity-settled award is cancelled with payment, it is treated as if it vested on the date of cancellation, and any expense not yet recognized for the award is recognized immediately. This includes any award where non-vesting conditions within the control of either the entity or the employee are not met. However, if a new award is substituted for the cancelled award, and designated as a replacement award on the date that it is granted, the cancelled and new awards are treated as if they were a modification of the original award, as described in the previous paragraph. There is no reversal of cost already charged after vesting of the equity-settled transactions, only transfers between components of equity.

Cash-settled Transactions. The cost of liability from the cash-settled transactions for notional shares allocated to selected key employees is measured by reference to the market price of the Parent Company's share as at financial reporting date. At each financial reporting date between the grant date and settlement, the liability recognized is the fair value of the award at that date multiplied by the expired portion of the vesting period. All changes in the liability are recognized in profit or loss for the period.

Retained Earnings

Retained earnings includes cumulative balance of net income or loss attributable to the equity holders of the Parent Company and reduced by dividends on capital stock. Appropriated retained earnings are restricted for specific purposes and/or not available for dividend declaration. Unappropriated retained



earnings re not restricted and include the cumulative balance of net income or loss, any dividend distributions, prior period adjustments and any changes in accounting policy.

Deposit for future subscription

Deposit for future subscription accounts represents funds received by the Company which it records as such with a view to applying the same as payment for additional issuance of shares or increase in capital stock. Deposits for future subscription is reported as part of the statement of changes in equity and as a separate item in the equity section of the statement of financial position, if the following criteria are met, otherwise, this is classified as non-current liability:

- the unissued authorized capital stock of the entity is insufficient to cover the number of shares indicated in the contract
- there is BOD's approval on the proposed increase in authorized capital stock (for which a deposit was received by the Company);
- there is stockholders' approval of said proposed increase; and
- the application for the approval of the proposed increase has been filed with the SEC on or before the financial reporting date

<u>Dividends on Common and Preferred Shares of the Parent Company</u>

Dividends on common and preferred shares are recognized as liability and deducted from equity when approved by the BOD of the Parent Company. Dividends for the year that are approved after the financial reporting date are dealt with as an event after financial reporting date.

Revenue Recognition

Revenue from contracts with customers is recognized when control of the goods or services are transferred to the customer at an amount that reflects the consideration to which the Company expects to be entitled in exchange for those goods or services, excluding amounts collected on behalf of third parties. The Company assesses its revenue arrangements against specific criteria to determine if it is acting as principal or agent.

Revenue is recognized when the Company satisfies a performance obligation by transferring a promised good or service to the customer, which is when the customer obtains control of the good or service. A performance obligation may be satisfied at a point in time or over time. The amount of revenue recognized is the amount allocated to the satisfied performance obligation.

The disclosures of significant accounting judgments, estimates and assumptions relating to revenue from contracts with customers are provided in Note 3.

The following specific recognition criteria must also be met before revenue is recognized:

Advertising revenue. Revenue is recognized at a point in time when advertisement is aired. Under PFRS 15, bonus spots are considered as separate performance obligations. Accordingly, transaction price shall be separately allocated to bonus spots based on standalone selling price and recognized as revenue when these are aired. The Parent Company uses the cost per individual rating point (CPIRP) pricing scheme. The scheme provides that the advertising spots sold will be computed using a multiplier based on the actual rating point of the spot aired as provided by a third-party measurement company.

The Company receives non-cash considerations (such as program materials, merchandise or services) from certain customers in exchange for advertising time. The fair value of such non-cash considerations received from the customers is included in the transaction price and measured upon airing of the advertisement.



The Company applies the requirements of PFRS 13, *Fair Value Measurement* in measuring the fair value of the non-cash considerations. If the fair value cannot be reasonably estimated, the non-cash consideration is measured indirectly by reference to the stand-alone selling price of the advertisements when aired.

Industry rules allow ABS-CBN to sell up to 18 minutes of commercial spots per hour of television programming. These spots are sold mainly through advertising agencies which act as the buying agents of advertisers, and to a lesser extent, directly to advertisers. Agency commissions are recognized at a standard rate of 15%.

Incentives, which include volume discounts for large quantities of telecast order, are recognized upon airing.

Payments received before broadcast (pay before broadcast) represent customer deposits, which are recognized as revenue upon airing of related advertisements. These are included in the consolidated statement of financial position as part of "Contract liabilities".

Sale of services comprise of the following:

a. Subscription fees are recognized as follows:

DTH and Internet Protocol Television Subscribers and Cable Operators. Subscription fees are recognized over the subscription period in accordance with the terms of the subscription agreements.

Share in DirecTV Subscription Revenue. Subscription revenue from subscribers of DirecTV who subscribe to the "The Filipino Channel" is recognized over time in accordance with the Deal Memorandum as discussed in Note 32.

Subscription Revenue from TFC.tv (formerly TFC Now). Payment from online streaming services of Filipino-oriented content and programming received in advance is deferred (included as "Contract liabilities" in 2021 and 2020 in the consolidated statement of financial position) and recognized as revenue on a straight-line basis over the period during which the service is rendered.

Cable and Broadband Subscribers. Subscription and related installation fees are recognized over the subscription period and estimated length of customer relationship, respectively, in accordance with the terms of the subscription agreements. Subscription and related installation fees billed and collected in advance are deferred and shown as part of "Contract liabilities" and recognized as revenue when service is rendered.

Sky Cable offers bundled cable and broadband services and is assessed as two separate performance obligations. The performance obligations to deliver cable television and broadband services on a monthly basis qualify as performance obligations satisfied over time since the customer simultaneously receives and consumes the benefit provided by the Company's performance.

b. Telecommunications revenue pertains, among others, to postpaid and prepaid service revenues.

Postpaid service arrangements include fixed monthly charges (including excess of consumable fixed monthly service fees) generated from cellular voice, short messaging services, or SMS, and data services which is recognized on a straight-line basis over the customer's subscription period.



Services provided to postpaid subscribers are billed throughout the month according to the billing cycles of subscribers. Services availed by subscribers in addition to these fixed fee arrangements are charged separately at their stand-alone selling prices and recognized as revenue when the additional service is provided or as availed by the subscribers.

Prepaid service revenues arise from the usage of airtime load from channels and prepaid cards provided by the Company. Proceeds from over-the-air reloading channels and prepaid cards are initially recognized part of "Contract liabilities" and realized upon actual usage of the airtime value for voice, SMS, mobile data and other value-added services, prepaid unlimited and bucket-priced SMS and call subscriptions, net of bonus credits from load packages purchased, such as free additional call minutes, SMS, data allocation or airtime load, or upon expiration, whichever comes earlier.

The Company also considers recognizing revenue from the expected breakage or expiry of airtime load in proportion to the pattern of rights exercised by the customer if it expects to be entitled to that breakage amount. If the Company does not expect to be entitled to a breakage amount based on historical experience with the customers, the Company recognizes the expected breakage amount as revenue when the likelihood of the prepaid customer exercising its remaining rights becomes remote.

Interconnection fees and charges arising from the actual usage of airtime value or subscriptions are recorded as incurred.

Revenue from international and national long-distance calls is generally based on rates which vary with distance and type of service (direct dial or operator-assisted, paid or collect, etc.). Revenue from long distance calls is recognized as the service is provided.

- c. Income from film exhibition is recognized on the dates the films are shown.
- d. Short-messaging-system/text-based revenue, sale of news materials and Company-produced programs are recognized upon delivery.
- e. Royalty income is recognized at a point in time upon rendering of service based on the terms of the agreement and is reduced to the extent of the share of the composers or co-publishers of the songs produced for original sound recording. It also includes income from Parent Company's share in fees from endorsements and other external services of its talents equivalent to 10% of gross receipts.
- f. Ancillary rights, which pertain to income from TV rights and cable rights, are recognized either outright or over the license period. The Company recognizes revenue over the license period if all of the following criteria are met; otherwise, revenue is recognized outright:
 - the contract requires, or the customer reasonably expects, that the Company will undertake activities that significantly affect the intellectual property to which the customer has rights
 - the rights granted by the license directly expose the customer to any positive or negative effects of the Company's activities
 - those activities do not result in the transfer of a good or a service to the customer as those activities occur.
- g. Admission revenue and ticket sales are recognized at a point in time when tickets are used or expired. Tickets issued are initially recorded as contract liabilities.



h. Other revenues include fees for IPTV reauthorization, restocking, shipping and activation, publishing revenue and remittance revenue. Revenue is recognized at a point in time when these services are rendered.

Sale of goods is recognized at a point in time when delivery has taken place and control has been completed. These are stated net of sales discounts.

Other Revenue

Other revenue is recognized when:

- a. Rental income is recognized as income on a straight-line basis over the lease term.
- b. Channel lease revenue is recognized as income on a straight-line basis over the lease term.
- c. Interest income is recognized on a time proportion basis that reflects the effective yield on the asset.
- d. Dividends are recognized when the shareholders' right to receive payment is established.

Contract Balances

Trade Receivables. A receivable represents the Company's right to an amount of consideration that is unconditional (i.e., only the passage of time is required before payment of the consideration is due). Refer to the accounting policies of Financial Instruments section.

Contract Assets. A contract asset is the right to consideration in exchange for goods or services transferred to the customer. If the Company performs by transferring goods or services to a customer before the customer pays consideration or before payment is due, a contract asset is recognized for the earned consideration that is conditional.

Contract Liabilities. A contract liability is the obligation to transfer goods or services to a customer for which the Company has received consideration (or an amount of consideration is due) from the customer. If a customer pays consideration before the Company transfers goods or services to the customer, a contract liability is recognized when the payment is made or the payment is due, whichever is earlier. Contract liabilities are recognized as revenue when the Company performs under the contract.

<u>Incremental Costs to Obtain a Contract</u>

The Company incurs certain incremental costs to obtain a contract with a customer that would not have been incurred if the contract had not been entered into. Under PFRS 15, these are recognized as incremental costs of obtaining a contract and are capitalized as an asset if the costs are expected to be recoverable. These costs are amortized on a systematic basis that is consistent with the Company's transfer of the related goods or services to the customer. The Company applies the practical expedient to immediately expense contract costs that are expected to be amortized within one year or less. Sky Cable is precluded from availing the practical expedient because the amortization period of its contract cost asset is more than one year. These costs are included in "Other current assets" account in the consolidated statements of financial position.

Costs incurred prior to obtaining contract with customer are not capitalized but are expensed as incurred.



Capitalized contract costs are subject to an impairment assessment at the end of each reporting period. Impairment losses are recognized in profit or loss.

Cost and Expense Recognition

Cost and expenses are decreases in economic benefits during the accounting period in the form of outflows or decrease of assets or incurrence of liabilities that result in decrease in equity, other than those relating to distribution to equity participant. Cost and expenses other than those with specific policies are recognized in the consolidated statement of income in the year these are incurred.

Leases

The Company assesses at contract inception whether a contract is, or contains, a lease. That is, if the contract conveys the right to control the use of an identified asset for a period of time in exchange for consideration. The Company applies a single recognition and measurement approach for all leases, except for short-term leases and leases of low-value assets. The Company recognizes lease liabilities to make lease payments and right-of-use assets representing the right to use the underlying assets.

Lease liability. At the commencement date of the lease, the Company recognizes lease liabilities measured at the present value of lease payments to be made over the lease term. The lease payments include fixed payments (including in-substance fixed payments) less any lease incentives receivable, variable lease payments that depend on an index or a rate, and amounts expected to be paid under residual value guarantees. The lease payments also include the exercise price of a purchase option reasonably certain to be exercised by the Company and payments of penalties for terminating a lease, if the lease term reflects the Company exercising the option to terminate. The variable lease payments that do not depend on an index or a rate are recognized as expense in the period on which the event or condition that triggers the payment occurs.

In calculating the present value of lease payments, the Company uses the incremental borrowing rate at the lease commencement date if the interest rate implicit in the lease is not readily determinable. After the commencement date, the amount of lease liabilities is increased to reflect the accretion of interest and reduced for the lease payments made. In addition, the carrying amount of lease liabilities is remeasured if there is a modification, a change in the lease term, a change in the in-substance fixed lease payments or a change in the assessment to purchase the underlying asset.

Short-term leases. The Company applies the short-term lease recognition exemption to its short-term leases of equipment (i.e., those leases that have a lease term of 12 months or less from the commencement date and do not contain a purchase option). Lease payments on short-term leases are recognized as expense on a straight-line basis over the lease term.

Company as Lessor. Leases where the Company does not transfer substantially all the risk and benefits of ownership of the asset are classified as operating lease. Initial direct cost incurred in negotiating and arranging an operating lease are added to the carrying amount of the leased asset and recognized over the lease term on the same bases as rental income.

Provisions

Provisions are recognized when the Company has a present obligation (legal or constructive) as a result of a past event, it is probable that an outflow of resources embodying economic benefits will be required to settle the obligation and a reliable estimate can be made of the amount of the obligation. If the effect of the time value of money is material, provisions are determined by discounting the expected future cash flows at a pre-tax rate that reflects current market assessments of the time value of money and, where appropriate, the risks specific to the liability.



Where discounting is used, the increase in the provision due to the passage of time is recognized as an interest expense.

Borrowing Costs

Borrowing costs are capitalized if they are directly attributable to the acquisition, construction or production of a qualifying asset. Qualifying assets are assets that necessarily take a substantial period of time to get ready for its intended use or sale. To the extent that funds are borrowed specifically for the purpose of obtaining a qualifying asset, the amount of borrowing costs eligible for capitalization on that asset shall be determined as the actual borrowing costs incurred on that borrowing during the year, less any investment income on the temporary investment of those borrowings. To the extent that funds are borrowed generally and used for the purpose of obtaining a qualifying asset, the amount of borrowing costs eligible for capitalization shall be determined by applying a capitalizable rate to the expenditures on that asset. The capitalization rate shall be the weighted average of the borrowing costs applicable to borrowings that are outstanding during the year, other than borrowings made specifically for the purpose of obtaining a qualifying asset. The amount of borrowing costs capitalized during the year shall not exceed the amount of borrowing costs incurred during that year.

Capitalization of borrowing costs commences when the activities necessary to prepare the asset for intended use are in progress and expenditures and borrowing costs are being incurred. Borrowing costs are capitalized until the asset is available for their intended use. If the resulting carrying amount of the asset exceeds its recoverable amount, an impairment loss is recognized. Borrowing costs include interest charges and other costs incurred in connection with the borrowing of funds, as well as exchange differences arising from foreign currency borrowings used to finance these projects, to the extent that they are regarded as an adjustment to interest costs.

All other borrowing costs are expensed as incurred in the year in which they occur.

Pension Costs and Other Employee Benefits

The Company's pension plans are funded (Parent Company, Sky Cable and PCC) and unfunded (other subsidiaries) defined benefit pension plans, except for ABS-CBN International, which has a defined contribution pension plan. The cost of providing benefits under the defined benefit plans is determined separately for each plan using the projected unit credit actuarial valuation method.

Defined Benefit Pension Plans. The net defined benefit liability or asset is the aggregate of the present value of the defined benefit obligation at the end of the reporting period reduced by the fair value of plan assets (if any), adjusted for any effect of limiting a net defined benefit asset to the asset ceiling. The asset ceiling is the present value of any economic benefits available in the form of refunds from the plan or reductions in future contributions to the plan.

Defined benefit costs comprise the following:

- Service cost
- Net interest on the net defined benefit obligation or asset
- Remeasurements of net defined benefit obligation or asset

Service costs which include current service costs, past service costs and gains or losses on nonroutine settlements are recognized as part of costs and expenses in the consolidated statement of income. Past service costs are recognized when plan amendment or curtailment occurs. These amounts are calculated periodically by independent qualified actuaries.

Net interest on the net defined benefit obligation or asset is the change during the period in the net defined benefit obligation or asset that arises from the passage of time which is determined by



applying the discount rate based on government bonds to the net defined benefit liability or asset. Net interest on the net defined benefit obligation or asset is recognized under costs and expenses in the consolidated statement of income.

Remeasurements comprising actuarial gains and losses, return on plan assets and any change in the effect of the asset ceiling (excluding net interest on defined benefit obligation) are recognized immediately in OCI in the period in which they arise and subsequently transferred to retained earnings. Remeasurements are not reclassified to profit or loss in subsequent periods.

Plan assets are assets that are held by a long-term employee benefit fund. Fair value of plan assets is based on market price information. When no market price is available, the fair value of plan assets is estimated by discounting expected future cash flows using a discount rate that reflects both the risk associated with the plan assets and the maturity or expected disposal date of those assets (or, if they have no maturity, the expected period until the settlement of the related obligations).

If the fair value of the plan assets is higher than the present value of the defined benefit obligation, the measurement of the resulting defined benefit asset is limited to the present value of economic benefits available in the form of refunds from the plan or reductions in future contributions to the plan.

The Company's right to be reimbursed of some or all of the expenditure required to settle a defined benefit obligation is recognized as a separate asset at fair value when and only when reimbursement is virtually certain.

Defined Contribution Pension Plans. For ABS-CBN International, the defined contribution pension plan is composed of the contribution of ABS-CBN International or employee (or both) to the employee's individual account. These contributions generally are invested on behalf of the employee through American Funds. Employees ultimately receive the balance in their account, which is based on contributions plus or minus investment gains or losses. The value of each account will fluctuate due to changes in the value of investments.

The amount of the Company's contribution to the defined contribution pension plan is recognized as expense in the period incurred.

Termination Benefit. Termination benefits are employee benefits provided in exchange for the termination of an employee's employment before the normal retirement date as a result of either an entity's decision or an employee's decision to accept an offer of benefits in exchange for the termination of employment.

A liability and expense for a termination benefit is recognized at the earlier of when the entity can no longer withdraw the offer of those benefits and when the entity recognizes related restructuring costs. Initial recognition and subsequent changes to termination benefits are measured in accordance with the nature of the employee benefit, as either post-employment benefits, short-term employee benefits, or other long-term employee benefits.

Employee Leave Entitlement. Employee entitlements to annual leave are recognized as a liability when they are accrued to the employees. The undiscounted liability for leave expected to be settled wholly before 12 months after the end of the annual reporting period is recognized for services rendered by employees up to the end of the reporting period. Liability for leaves expected to be settled beyond 12 months are recognized as part of the noncurrent portion of other employee benefits liability and measured at the present value of the benefit as at financial reporting date.



Taxes

Current Tax. Current tax assets and liabilities for the current and prior periods are measured at the amount expected to be recovered from or paid to the tax authorities. The tax rates and tax laws used to compute the amount are those that are enacted or substantively enacted as at financial reporting date.

Current tax relating to items recognized directly in equity is recognized in equity and not in the consolidated statement of income.

Deferred Tax. Deferred tax is provided, using the liability method, on all temporary differences at financial reporting date between the tax bases of assets and liabilities and their carrying amounts for financial reporting purposes.

Deferred tax liabilities are recognized for all taxable temporary differences, including asset revaluations. Deferred tax assets are recognized for all deductible temporary differences, carryforward benefits of unused tax credits from excess minimum corporate income tax (MCIT) over the regular corporate income tax (RCIT), and unused net operating loss carryover (NOLCO), to the extent that it is probable that sufficient future taxable profit will be available against which the deductible temporary differences and carryforward benefits of unused tax credits from excess MCIT over RCIT and unused NOLCO can be utilized. Deferred tax, however, is not recognized when it arises from the initial recognition of an asset or liability in a transaction that is not a business combination and, at the time of the transaction, affects neither the accounting nor taxable profit.

Deferred tax liabilities are not provided on nontaxable temporary differences associated with investments in domestic subsidiaries and associates. With respect to investments in other subsidiaries and associates, deferred tax liabilities are recognized except where the timing of the reversal of the temporary difference can be controlled and it is probable that the temporary difference will not reverse in the foreseeable future.

The carrying amount of deferred tax assets is reviewed at each financial reporting date and reduced to the extent that it is no longer probable that sufficient future taxable profit will be available to allow all or part of the deferred income tax assets to be utilized. Unrecognized deferred tax assets are measured at each financial reporting date and are recognized to the extent that it has become probable that sufficient future taxable profit will allow the deferred tax to be recovered.

Deferred tax assets and liabilities are measured at the tax rates that are expected to apply in the year when the asset is realized or the liability is settled, based on tax rates and tax laws that have been enacted or substantively enacted as at financial reporting date.

Deferred tax relating to items recognized outside profit and loss is recognized in correlation to the underlying transaction either in OCI or directly in equity and not in the consolidated statement of income.

Deferred tax assets and liabilities are offset, if a legally enforceable right exists to offset current tax assets against current tax liabilities and the deferred taxes relate to the same taxable entity and the same tax authority.

VAT. Revenue, expenses and assets are recognized net of the amount of VAT, if applicable.

When VAT from sales of goods and/or services (output VAT) exceeds VAT passed on from purchases of goods or services (input VAT), the excess is recognized as payable in the statement of



financial position. When VAT passed on from purchases of goods or services (input VAT) exceeds VAT from sales of goods and/or services (output VAT), the excess is recognized as an asset in the statement of financial position to the extent of the recoverable amount.

Earnings (Loss) Per Share (EPS) attributable to the Equity Holders of the Parent Company Basic EPS amounts are calculated by dividing the net income or loss (less preferred shares, if any) attributable to equity holders of the Parent Company for the year over the weighted average number of common shares outstanding (net of treasury shares and PDRs) during the year, with retroactive adjustments for any stock dividends and stock split.

Diluted EPS amounts are computed in the same manner, adjusted for the dilutive effect of any potential common shares. As the Company has no dilutive potential common shares outstanding, basic and diluted EPS are stated at the same amount.

Contingencies

Contingent liabilities are not recognized in the consolidated financial statements. These are disclosed in the notes to consolidated financial statements unless the possibility of an outflow of resources embodying economic benefits is remote. Contingent assets are not recognized in the consolidated financial statements but disclosed in the notes to consolidated financial statements when an inflow of economic benefits is probable.

Events after Financial Reporting Date

Any event after financial reporting date that provides additional information about the Company's financial position at financial reporting date (adjusting events) are reflected in the consolidated financial statements. Events after financial reporting date that are not adjusting events are disclosed in the notes to consolidated financial statements, when material.

Segment Reporting

For management purposes, the Company's operating businesses are organized and managed separately into two (2) business activities. Such business segments are the bases upon which the Company reports its operating segment information. The Company operates in three (3) geographical areas where it derives its revenue. Financial information on segment reporting is presented in Note 5.

Future Changes in Accounting Policies

The standards, amendments and interpretations that are issued, but not yet effective as at December 31, 2021 are disclosed in the next section. The Company intends to adopt these standards, if applicable, when these become effective. Adoption of these pronouncements is not expected to have a significant impact on the Company's consolidated financial statements unless otherwise indicated.

Effective beginning on or after January 1, 2022

Amendments to PFRS 3, Reference to the Conceptual Framework.

The amendments are intended to replace a reference to the Framework for the Preparation and Presentation of Financial Statements, issued in 1989, with a reference to the Conceptual Framework for Financial Reporting issued in March 2018 without significantly changing its requirements. The amendments added an exception to the recognition principle of PFRS 3, *Business Combinations* to avoid the issue of potential 'day 2'gains or losses arising for liabilities and contingent liabilities that would be within the scope of PAS 37, *Provisions, Contingent Liabilities and Contingent Assets* or Philippine-IFRIC 21, *Levies*, if incurred separately.



At the same time, the amendments add a new paragraph to PFRS 3 to clarify that contingent assets do not qualify for recognition at the acquisition date.

• Amendments to PAS 16, *Plant and Equipment: Proceeds before Intended Use.*

The amendments prohibit entities deducting from the cost of an item of property, plant and equipment, any proceeds from selling items produced while bringing that asset to the location and condition necessary for it to be capable of operating in the manner intended by management. Instead, an entity recognizes the proceeds from selling such items, and the costs of producing those items, in profit or loss.

■ Amendments to PAS 37, *Onerous Contracts – Costs of Fulfilling a Contract.*

The amendments specify which costs an entity needs to include when assessing whether a contract is onerous or loss-making. The amendments apply a "directly related cost approach". The costs that relate directly to a contract to provide goods or services include both incremental costs and an allocation of costs directly related to contract activities. General and administrative costs do not relate directly to a contract and are excluded unless they are explicitly chargeable to the counterparty under the contract.

- Annual Improvements to PFRSs 2018-2020 Cycle
 - Amendments to PFRS 1, First-time Adoption of Philippines Financial Reporting Standards, Subsidiary as a first-time adopter.

The amendment permits a subsidiary that elects to apply paragraph D16(a) of PFRS 1 to measure cumulative translation differences using the amounts reported by the parent, based on the parent's date of transition to PFRS. This amendment is also applied to an associate or joint venture that elects to apply paragraph D16(a) of PFRS 1.

- Amendments to PFRS 9, Financial Instruments, Fees in the "10 per cent" test for derecognition of financial liabilities.

The amendment clarifies the fees that an entity includes when assessing whether the terms of a new or modified financial liability are substantially different from the terms of the original financial liability. These fees include only those paid or received between the borrower and the lender, including fees paid or received by either the borrower or lender on the other's behalf. An entity applies the amendment to financial liabilities that are modified or exchanged on or after the beginning of the annual reporting period in which the entity first applies the amendment.

The amendment is effective for annual reporting periods beginning on or after January 1, 2022 with earlier adoption permitted. The amendments are not expected to have a material impact on the Company.

- Amendments to PAS 41, Agriculture, Taxation in fair value measurements.

The amendment removes the requirement in paragraph 22 of PAS 41 that entities exclude cash flows for taxation when measuring the fair value of assets within the scope of PAS 41.



Effective beginning on or after January 1, 2023

 Amendments to PAS 12, Deferred Tax related to Assets and Liabilities arising from a Single Transaction

The amendments narrow the scope of the initial recognition exception under PAS 12, so that it no longer applies to transactions that give rise to equal taxable and deductible temporary differences.

The amendments also clarify that where payments that settle a liability are deductible for tax purposes, it is a matter of judgement (having considered the applicable tax law) whether such deductions are attributable for tax purposes to the liability recognized in the financial statements (and interest expense) or to the related asset component (and interest expense).

Amendments to PAS 8, Definition of Accounting Estimates

The amendments introduce a new definition of accounting estimates and clarify the distinction between changes in accounting estimates and changes in accounting policies and the correction of errors. Also, the amendments clarify that the effects on an accounting estimate of a change in an input or a change in a measurement technique are changes in accounting estimates if they do not result from the correction of prior period errors.

Amendments to PAS 1 and PFRS Practice Statement 2, Disclosure of Accounting Policies

The amendments provide guidance and examples to help entities apply materiality judgements to accounting policy disclosures. The amendments aim to help entities provide accounting policy disclosures that are more useful by:

- Replacing the requirement for entities to disclose their 'significant' accounting policies with a requirement to disclose their 'material' accounting policies, and
- Adding guidance on how entities apply the concept of materiality in making decisions about accounting policy disclosures

The amendments to the Practice Statement provide non-mandatory guidance. Meanwhile, the amendments to PAS 1 are effective for annual periods beginning on or after January 1, 2023. Early application is permitted as long as this fact is disclosed. The amendments are not expected to have a material impact on the Company.

Effective beginning on or after January 1, 2024

Amendments to PAS 1, Classification of Liabilities as Current or Non-current

The amendments clarify paragraphs 69 to 76 of PAS 1, *Presentation of Financial Statements*, to specify the requirements for classifying liabilities as current or non-current. The amendments clarify:

- What is meant by a right to defer settlement
- O That a right to defer must exist at the end of the reporting period
- That classification is unaffected by the likelihood that an entity will exercise its deferral right
- o That only if an embedded derivative in a convertible liability is itself an equity instrument would the terms of a liability not impact its classification



The amendments are effective for annual reporting periods beginning on or after January 1, 2023 and must be applied retrospectively. However, in November 2021, the International Accounting Standards Board (IASB) tentatively decided to defer the effective date to no earlier than January 1, 2024.

Effective beginning on or after January 1, 2025

■ PFRS 17, *Insurance Contracts*

PFRS 17 is a comprehensive new accounting standard for insurance contracts covering recognition and measurement, presentation and disclosure. Once effective, PFRS 17 will replace PFRS 4, *Insurance Contracts*. This new standard on insurance contracts applies to all types of insurance contracts (i.e., life, non-life, direct insurance and re-insurance), regardless of the type of entities that issue them, as well as to certain guarantees and financial instruments with discretionary participation features. A few scope exceptions will apply.

The overall objective of PFRS 17 is to provide an accounting model for insurance contracts that is more useful and consistent for insurers. In contrast to the requirements in PFRS 4, which are largely based on grandfathering previous local accounting policies, PFRS 17 provides a comprehensive model for insurance contracts, covering all relevant accounting aspects. The core of PFRS 17 is the general model, supplemented by:

- A specific adaptation for contracts with direct participation features (the variable fee approach)
- A simplified approach (the premium allocation approach) mainly for short-duration contracts

On December 15, 2021, the FRSC amended the mandatory effective date of PFRS 17 from January 1, 2023 to January 1, 2025. This is consistent with Circular Letter No. 2020-62 issued by the Insurance Commission which deferred the implementation of PFRS 17 by two (2) years after its effective date as decided by the IASB.

Deferred effectivity

 Amendments to PFRS 10, Consolidated Financial Statements, and PAS 28, Sale or Contribution of Assets between an Investor and its Associate or Joint Venture

The amendments address the conflict between PFRS 10 and PAS 28 in dealing with the loss of control of a subsidiary that is sold or contributed to an associate or joint venture. The amendments clarify that a full gain or loss is recognized when a transfer to an associate or joint venture involves a business as defined in PFRS 3. Any gain or loss resulting from the sale or contribution of assets that does not constitute a business, however, is recognized only to the extent of unrelated investors' interests in the associate or joint venture.

On January 13, 2016, the Financial Reporting Standards Council deferred the original effective date of January 1, 2016 of the said amendments until the IASB completes its broader review of the research project on equity accounting that may result in the simplification of accounting for such transactions and of other aspects of accounting for associates and joint ventures.

The Company continues to assess the impact of the new and amended accounting standards and interpretations effective subsequent to December 31, 2021 financial statements. Additional disclosures required by these amendments will be included in the consolidated financial statements when these amendments are adopted.



3. Management's Use of Judgments, Estimates and Assumptions

The Company's consolidated financial statements prepared under PFRSs require management to make judgments and estimates that affect amounts reported in the consolidated financial statements and related notes. Future events may occur which will cause the judgments and assumptions used in arriving at the estimates to change. The effects of any change in judgments and estimates are reflected in the consolidated financial statements as they become reasonably determinable.

Judgments and estimates are continually evaluated and are based on historical experience and other factors, including expectations of future events that are believed to be reasonable under the circumstances.

The Company based its assumptions and estimates on parameters available when the financial statements were prepared. Existing circumstances and assumptions about future developments, however, may change due to market changes or circumstances arising that are beyond the control of the Company. Such changes are reflected in the assumptions when they occur.

Judgments

In the process of applying the Company's accounting policies, management has made the following judgments, apart from those involving estimations, which have the most significant effect on the amounts recognized in the consolidated financial statements.

Going Concern Assessment

As discussed in Note 1, the Resolution significantly affected the Parent Company's free-to-air business in the Philippines which resulted in a net loss of ₱5,670 million and ₱13,531 million for the years ended December 31, 2021 and 2020, respectively, negative operating cash flows of ₱3,701 million for the year ended December 31, 2020, current assets as of December 31, 2021 and 2020 amounting to ₱13,103 million and ₱18,683 million, respectively, and current liabilities as of December 31, 2021 and 2020 amounting to ₱14,010 million and ₱28,399 million, respectively. There are also several factors that can continue to significantly affect the planned activities of the Company to ensure the continuing operations of the Company, including the impact of COVID-19. These factors have affected and may continue to affect the Company's ability to settle its liabilities as they fall due within the next 12 months.

To mitigate the impact of the denial of the franchise application and of COVID-19:

- 1. The Company has and will continue to pursue partnerships with various reputable companies that will allow the Parent Company to share its Free-to-Air produced content nationwide.
- 2. The Company continues to operate in other businesses that do not require a legislative franchise, such as, international licensing and distribution, digital and cable businesses, as well as, continue with the syndication of content through various streaming services.
- 3. The Company has adopted and continues to implement cost control measures, reducing general and administrative expenses (GAEX) or overhead, rationalizing capital expenditures, and streamlining its manpower requirements.
- 4. The Parent Company continues to service its loan obligations with the banks in accordance with the standstill agreement.
- 5. The Company continues to explore and intends to pursue all available remedies and courses of action, and will comply with relevant legal, regulatory and contractual requirements, to be able to sustain its current and future business operations, which do not necessarily involve broadcast only.



After considering the events resulting from the Resolution and the responses of the Company to address these uncertainties, management assessed that the Company will be able to maintain its positive cash position and settle its liabilities as they fall due within 12 months from the end of the reporting period. Accordingly, the consolidated financial statements are prepared on a going concern basis.

Revenue from Contracts with Customers. The Company applied the following judgments that significantly affect the determination of the amount and timing of revenue from contracts with customers:

a. Identifying Performance Obligations. The Company identifies performance obligations by considering whether the promised goods or services in the contract are distinct goods or services. A good or service is distinct when the customer can benefit from the good or service on its own or together with other resources that are readily available to the customer and the Company's promise to transfer the good or service to the customer is separately identifiable from the other promises in the contract.

Revenues earned from multiple element arrangements are split into separately identifiable performance obligations based on their relative stand-alone selling price to reflect the substance of the transaction.

In relation to the subscription business, Sky Cable offers bundled cable and broadband services and is assessed as two separate performance obligations. The performance obligations to deliver cable television and broadband services on a monthly basis qualify as performance obligations satisfied over time since the customer simultaneously receives and consumes the benefit provided by the Company's performance.

- b. Principal versus Agent Consideration. The Company enters into contracts with its customers. The Company determined that it controls the goods and services before they are transferred to customers, and it has the ability to direct their use. The following factors indicate that the Company controls the goods and services before they are being transferred to customers. Therefore, the Company determined that it is a principal in these contracts.
 - The Company is primarily responsible for fulfilling the promise to provide the specified goods and services.
 - The Company has inventory risk on the goods and services before these are transferred to the customer.
 - The Company has discretion in establishing the prices for the other party's goods or services
 and, therefore, the benefit that the Company can receive from those goods or services is not
 limited. It is incumbent upon the Company to establish the price of its services to be offered
 to its customers.
 - The Company's consideration in these contracts is the entire consideration billed to the service provider.

Based on the foregoing, the Company is considered the principal in its contracts with its customers. It has the primary obligation to provide the services to them.

c. Revenue Recognition. The Company recognizes revenue over time or at a point in time depending on its evaluation of when the customer obtains control of the promised goods or services.



The subscription revenue from cable and broadband service, because transfer of control is assessed to be over the contract period, is recognized monthly as the Company provides the service. The related installation service is not distinct from the cable and broadband service, revenue is recognized over the period the cable and broadband services are provided to the customer.

For licensing, judgment is exercised in determining whether the Company can recognize revenue outright or over the license period. The Company recognizes revenue over the license period if all of the following criteria are met; otherwise, revenue is recognized outright:

- the contract requires, or the customer reasonably expects, that the Company will undertake activities that significantly affect the intellectual property to which the customer has rights
- the rights granted by the license directly expose the customer to any positive or negative effects of the Company's activities
- those activities do not result in the transfer of a good or a service to the customer as those activities occur.

Revenues from other revenue streams are recognized at a point in time when control over goods or services is transferred.

Determination of Functional Currency. The Parent Company and all other subsidiaries, except for foreign subsidiaries, have determined that their functional currency is the Philippine peso. The Philippine peso is the currency of the primary economic environment in which the Parent Company and all other subsidiaries, except for foreign subsidiaries, operate. The Philippine peso is also the currency that mainly influences the sale of goods and services as well as the costs of selling such goods and providing such services.

Each foreign subsidiary determines its functional currency (i.e., USD, GBP, JPY, AUD, CAD, EUR or SGD). Thus, the accounts of foreign subsidiaries were translated to Philippine peso for purposes of consolidation to the Company's accounts.

Leases – Company as Lessee

The evaluation of whether an arrangement contains a lease is based on its substance. An arrangement is, or contains, a lease when the fulfillment of the arrangement depends on a specific asset or assets and the arrangement conveys the right to use the asset.

The Company has entered into lease arrangements as a lessor and as a lessee. Such contracts are accounted for as operating leases when the Company, as a lessee, has determined that the lessor retains substantial risks and benefits of ownership of these properties, and as a lessor, the Company retains substantially all the risks and benefits incidental to ownership of the assets.

The Company has entered into lease agreements covering certain property and equipment. Such contracts are accounted for as finance leases when the Company, as a lessee, has determined that it bears substantially all the risks and benefits incidental to ownership of said asset and as a lessor, it does not retain all the significant risks and rewards of ownership of the leased assets.

Bayan Telecommunications, Inc. (Bayantel) has entered into an agreement with Sky Cable for the grant of Indefeasible Right of Use (IRU) in certain capacities in the network. The arrangement is assessed as a transaction which contains a lease on the basis that fulfilment of the arrangement is dependent on the use of a specific asset or assets and arrangement conveys a right to use the asset. Sky Cable has accounted for the arrangement as a finance lease on the basis that the lease term is for the major part of the economic life of the asset of 25 years.



Determination of lease term of contracts with renewal and termination options. The Company has several lease contracts that include extension and termination options. The Company applies judgement in evaluating whether it is reasonably certain whether or not to exercise the option to renew or terminate the lease. That is, it considers all relevant factors that create an economic incentive for it to exercise either the renewal or termination. After the commencement date, the Company reassesses the lease term if there is a significant event or change in circumstances that is within its control and affects its ability to exercise or not to exercise the option to renew or to terminate (e.g., construction of significant leasehold improvements or significant customization to the leased asset).

The Company does not include the renewal period as part of the lease term for leases of office spaces and warehouses since these are not reasonably certain to be exercised and are subject to mutual agreement of both parties. Furthermore, the periods covered by termination options are included as part of the lease term only when they are reasonably certain not to be exercised.

Estimates and Assumptions

The key assumptions concerning the future and other key sources of estimation at the financial reporting date that have a significant risk of causing a material adjustment to the carrying amounts of assets and liabilities within the next financial year are discussed below.

Allowance for ECL

- a. Definition of Default and Credit-Impaired Financial Assets. Under PFRS 9, the Company defines a financial instrument as in default, which is fully aligned with the definition of credit-impaired, when it meets one or more of the following criteria:
 - *Quantitative Criteria*. The borrower is generally more than 60 to 90 days past due on its contractual payments, which is consistent with the Company's definition of default.
 - Qualitative Criteria. The borrower meets unlikeliness to pay criteria, which indicates the borrower is in significant financial difficulty. These are instances where:
 - a. The borrower is experiencing financial difficulty or is insolvent;
 - b. The borrower is in breach of financial covenant(s); or
 - c. It is becoming probable that the borrower will enter bankruptcy or other financial reorganization.

The criteria above have been applied to all financial instruments held by the Company and are consistent with the definition of default used for internal credit risk management purposes. The default definition has been applied consistently to model the probability of default (PD), loss given default (LGD) and exposure at default (EAD) throughout the Company's ECL calculation.

b. Simplified Approach for Trade and Other Receivables. The Company uses a provision matrix to calculate ECLs for trade and other receivables. The provision rates are based on days past due for groupings of various customer segments that have similar loss patterns.

The provision matrix is initially based on the Company's historical observed default rates. The Company calibrates the matrix to adjust the historical credit loss experience with forward-looking information. At every financial reporting date, the historical observed default rates are updated and changes in the forward-looking estimates are analyzed.

The assessment of the correlation between historical observed default rates, forecast economic conditions and ECLs is a significant estimate. The amount of ECLs is sensitive to changes in



circumstances and of forecast economic conditions. The Company's historical credit loss experience and forecast of economic conditions may also not be representative of customer's actual default in the future.

c. Macro-economic Forecasts and Forward-looking Information. Macro-economic forecasts are determined by evaluating a range of possible outcomes and using reasonable and supportable information that is available without undue cost and effort at the reporting date about past events, current conditions and forecasts of future economic conditions.

The Company takes into consideration different macro-economic variables to ensure linear relationship between internal rates and outside factors. Regression analysis was used to objectively determine which variables to use.

Predicted relationship between the key indicators and default and loss rates on various portfolios of financial assets have been developed based on analyzing historical data over the past 3 years. The methodologies and assumptions including any forecasts of future economic conditions are reviewed regularly.

In light of COVID-19 pandemic, the Company reviewed the conduct of its impairment assessment and ECL methodology. The Company also reassessed the framework for macroeconomic overlay, incorporating pandemic scenarios to ensure that changes in economic conditions are captured in the ECL calculations.

Provision for ECL amounted to ₱159 million, ₱1,411 million and ₱600 million in 2021, 2020 and 2019, respectively (see Notes 7 and 27). Trade and other receivables, net of allowance for ECL, amounted to ₱5.2 billion and ₱5.6 billion as at December 31, 2021 and 2020, respectively. Allowance for ECL amounted to ₱2.6 billion and ₱3.5 billion as at December 31, 2021 and 2020, respectively (see Note 7).

Estimated Useful Lives of Property and Equipment, Investment Properties and Intangible Assets. The useful life of each item of the Company's property and equipment, investment properties and intangible assets with finite life is estimated based on the period over which the asset is expected to be available for use. Estimation for property and equipment and investment properties is based on a collective assessment of industry practice, internal technical evaluation and experience with similar assets while for intangible assets with finite life, estimated life is based on the life of agreement covering such intangibles or based on expected future benefits. The estimated useful life of each asset is reviewed periodically and updated if expectations differ from previous estimates due to physical wear and tear, technical or commercial obsolescence and legal or other limits on the use of these assets. However, it is possible that future financial performance could be materially affected by changes in the estimates brought about by changes in the aforementioned factors. The amounts and timing of recording the depreciation and amortization for any year, with regard to the property and equipment, investment properties and intangible assets would be affected by changes in these factors and circumstances. A reduction in the estimated useful life of any of the property and equipment, investment properties or intangible assets would increase the recorded expenses and decrease noncurrent assets.

There were no changes in the estimated useful lives of property and equipment, other intangible assets and investment properties in 2021 and 2020.

In 2019, there was a change in useful life of the Company's cable channel from indefinite life (for 2018 and prior years) to remaining useful life of 10 years to reflect the expected pattern of economic benefits from the assets based on management's assessment.



This was accounted for prospectively starting 2019 as a change in accounting estimate, thereby increasing the amortization expense of the Company by ₱95 million and ₱92 million in 2020 and 2019, respectively, and ₱273 million for future periods.

The carrying values of depreciable property and equipment, investment properties and intangible assets with finite life are as follows (see Notes 10, 11 and 12):

	2021	2020
Property and equipment	₽19,546,200	₱18,429,162
Program rights	2,116,565	3,347,466
Movie in-process and filmed entertainment	991,222	1,071,277
Customer relationships	439,820	506,399
Cable channels	196,826	273,428
Story and publication, video rights, and record		
master	110,677	115,958
Production and distribution business - Middle East	3,000	3,217
Investment properties	1,294	5,184
Digital platforms	3	3

Amortization of Program Rights. The Company reviews its program rights inventory and plans for its usage across different platforms to maximize its benefits. The Company amortizes program rights based on usage or specific term.

Program rights amounted to ₱2.1 billion and ₱3.3 billion as at December 31, 2021 and 2020, respectively (see Note 12).

Impairment of Nonfinancial Assets. The Company assesses impairment on nonfinancial assets (enumerated in the following table other than inventories) whenever events or changes in circumstances indicate that the carrying amount of an asset may not be recoverable. The factors that the Company considers important which could trigger an impairment review include the following:

- significant under-performance relative to expected historical or projected future operating results;
- significant changes in the manner of use of the acquired assets or the strategy for overall business;
 and
- significant negative industry or economic trends.

The Company recognizes an impairment loss whenever the carrying amount of an asset exceeds its recoverable amount. The recoverable amount is computed using the value in use approach. Recoverable amounts are estimated for individual assets or, if it is not possible, for the cash-generating unit to which the asset belongs.

The Company determined the consequences of the Resolution passed by the House Committee on Legislative Franchises denying the franchise application of the Parent Company and the lapse of the franchise of ABS-CBN Convergence, as impairment indicators on its nonfinancial assets, including, among others, the Parent Company's towers, transmission, television, radio, movie and auxiliary equipment, program rights and inventories.



The carrying values of nonfinancial assets as at December 31, 2021 and 2020 are as follows (see Notes 9, 10, 11, 12, 14 and 15):

	2021	2020
Property and equipment	₽26,285,854	₽26,758,264
Program rights	2,116,565	3,347,466
Movie in-process and filmed entertainment	991,222	1,071,277
Customer relationships	439,820	506,399
Tax credits - net of allowance for impairment	380,701	478,831
Preproduction expenses	368,629	236,906
Cable channels	232,826	273,428
Investments in associates and joint venture	121,775	161,382
Story and publication, video rights, and record master	110,677	115,958
Production and distribution business - Middle East	3,000	3,217
Investment properties	1,294	141,112
Digital platforms	3	3

The Company recognized impairment losses amounting to ₱76 million and ₱0.6 billion, relating to its property and equipment, movie in-progress and filmed entertainment and tax credits, in 2021 and 2020, respectively (see Notes 10, 12 and 16).

Recoverability testing requires an estimation of the fair value of the cash-generating units to which certain nonfinancial assets are allocated. Certain nonfinancial assets have been allocated to one cash-generating unit which is also the operating entity. Estimating the recoverable amount of the cash-generating unit involves significant assumptions about the future results of the business such as revenue growth and gross margins in its cable and digital platform, advertising and syndication businesses, and discount rates which were applied to cash flow forecasts, including the impact of COVID-19. The cash flow forecasts were based on financial budgets approved by senior management of the Company covering a five-year period.

The impairment on nonfinancial assets is determined by comparing: (a) the carrying amount of the cash-generating unit; and (b) the higher of its fair value less cost of disposal or its value in use which is the present value of the annual projected cash flows for five years and the present value of the terminal value computed under the discounted cash flow method.

As of December 31, 2021 and 2020, the recoverable amount of certain assets was determined using its fair value less cost to sell or using income approach based on discounted cash flow techniques where expected cash flow from the use of the assets were projected and discounted using the appropriate discount rate reflective of the market expectations. The recoverable amount is most sensitive to the inputs used in the valuation which are lease income growth rate and discount rate.

The key assumptions used in the impairment test of nonfinancial assets to which the recoverable amount is most sensitive to are as follows:

a. Gross Revenue

On the average, gross revenue of the Parent Company over the next five years were projected to grow in line with the economy or with nominal Gross Domestic Product. This assumes that the market share of the Company in their respective industries will be flat on the assumption that the industries also grow at par with the economy. Historically, advertising spending growth had a direct correlation with economic growth. Perpetuity growth rates of 3.5% in 2021 and 3.3% in 2020 were assumed at the end of the five-year forecast period.



b. Operating Expenses

On the average, operating expenses were projected to increase at a single-digit growth rate and at a slower pace than revenue.

c. Gross Margins

Increased efficiencies over the next five years are expected to result in margin improvements.

d. Discount Rate

The discount rate used to arrive at the present value of future cash flows was the Parent Company's Weighted Average Cost of Capital (WACC). WACC was based on the appropriate weights of debt and equity, which were multiplied with the assumed costs of debt and equity.

The discount rates applied to the cash flow projections are 7.9% in 2021 and 6.7% in 2020.

Estimation of net realizable values. Net realizable values of inventories are assessed regularly based on the prevailing selling prices of inventories less the estimated cost necessary to sell. Increase in the net realizable value will increase the carrying amount of inventories but only to the extent of their original acquisition costs.

Merchandise inventories amounted to ₱386 million and ₱525 million as of December 31, 2021 and 2020, respectively. Inventory losses amounted to ₱83 million, ₱606 million and ₱57 million in 2021, 2020 and 2019, respectively (see Note 8).

Recoverability of Goodwill, Trademarks, Licenses and IP Block. The Company performs recoverability testing annually or more frequently when there are indications of impairment for goodwill and intangible assets with indefinite lives. Until December 31, 2018, the Company has identified that cable channels of CPI, trademarks, licenses and IP block have indefinite lives. Effective January 1, 2019, in view of the change in the expected pattern of economic benefits from the assets, the Company revised the estimated useful life and amortization method of cable channels from indefinite life to 10 years.

Recoverability testing requires an estimation of the value-in-use of the cash-generating units to which goodwill, trademarks, licenses and IP block to operate wireless business are allocated.

The impairment on goodwill, trademarks, licenses and IP block is determined by comparing: (a) the carrying amount of the cash-generating unit; and (b) the present value of the annual projected cash flows for five years and the present value of the terminal value computed under the discounted cash flow method.

The key assumptions used, after consideration of the impact of COVID-19, in the impairment test of goodwill, trademarks and licenses are as follows:

a. Gross Revenue

On the average, gross revenue of the subsidiaries over the next five years were projected to grow in line with the economy or with nominal Gross Domestic Product. This assumes that the market share of the subsidiaries in their respective industries will be flat on the assumption that the industries also grow at par with the economy. Historically, advertising spending growth had a direct correlation with economic growth. The Company assumed average perpetuity growth rate of 3.5% in 2021 and 1-4% in 2020 at the end of the five-year forecast period.



b. Operating Expenses

On the average, operating expenses were projected to increase at a single-digit growth rate and at a slower pace than revenue.

c. Gross Margins

Increased efficiencies over the next five years are expected to result in margin improvements.

d. Discount Rate

The discount rate used to arrive at the present value of future cash flows was the Company's Weighted Average Cost of Capital (WACC). WACC was based on the appropriate weights of debt and equity, which were multiplied with the assumed costs of debt and equity. The discount rates applied to the cash flow projections range from 7.2% to 8.0% in 2021 and from 8.0% to 9.5% in 2020.

Similar to the impact on nonfinancial assets of the lapse of the ABS-CBN Convergence's legislative franchise, the Company recognized impairment losses on its goodwill and license - wireless and theme park businesses amounting to $$\mathbb{P}577 million and $$\mathbb{P}985 million, respectively, in 2019 (see Note 12).

The carrying values of goodwill and intangible assets with indefinite useful lives as at December 31, 2021 and 2020 are as follows (see Note 12):

	2021	2020
Goodwill	₽4,743,970	₽4,729,250
Trademarks	1,111,784	1,111,784
IP block	37,804	37,804

Present Value of Pension Obligation and Other Employee Benefits. The cost of defined benefit obligation is determined using actuarial valuations. The actuarial valuation involves making assumptions such as discount rates and future salary increases, among others. Due to the complexity of the valuation, the underlying assumptions and its long-term nature, defined benefit obligations are highly sensitive to changes in these assumptions. All assumptions are reviewed at each financial reporting date.

In determining the appropriate discount rate, management considers the interest rates of government bonds that are denominated in the currency in which the benefits will be paid, with extrapolated maturities corresponding to the expected duration of the defined benefit obligation. Future salary increases are based on expected future inflation rates for the specific country.

Further details about the assumptions used are provided in Note 30.

Employee leave entitlements that is expected to be settled within one year from reporting date is classified as a current liability in the consolidated statement of financial position. Otherwise, this is classified as part of the noncurrent portion of other employee benefits liability. Accrued pension obligation and other employee benefits of the Company amounted to ₱7.0 billion as at December 31, 2021 and 2020 (see Note 30).

Taxes. Uncertainties exist with respect to the interpretation of complex tax regulations, changes in tax laws, and the amount and timing of future taxable income. Given the diversity of the Company's businesses and the long-term nature and complexity of existing contractual agreements or the nature of the business itself, changes in differences arising between the actual results and the assumptions made, or future changes to such assumptions, could necessitate future adjustments to tax income and expense already recorded. The Company establishes provisions, based on reasonable estimates, for possible



consequences of audits by the tax authorities under which the Company operates. The amount of such provisions is based on various factors, such as experience of previous tax audits and differing interpretations of tax regulations by the taxable entity and the responsible tax authority. Such differences in interpretation may arise for a wide variety of issues depending on the conditions prevailing in the respective domicile or to the operations of the Company.

Deferred tax assets are recognized for unused tax losses to the extent that it is probable that taxable profit will be available against which the losses can be utilized. Management's assessment of the deferred tax assets to be recognized involves significant judgments and is based on assumptions regarding the entities' current performance, future plans for the business and tax planning strategies. Management exercised judgment on the financial forecast used in determining the forecasted taxable income of the entities, including the timing of reversal of future taxable and deductible temporary differences.

As at December 31, 2021 and 2020, the Company recognized gross deferred tax assets amounting to ₱1,098 million and ₱1,715 million, respectively. From this amount, ₱857 million and ₱578 million as at December 31, 2021 and 2020, respectively, relates to significant subsidiaries that incurred net losses and/or are in a capital deficiency position. Management has determined that there is sufficient taxable profit against which these recognized deferred tax assets will be realized, after consideration of the impact of COVID-19. The Company did not recognize deferred tax assets from the Parent Company and certain subsidiaries amounting to ₱9,917 million and ₱9,944 million as at December 31, 2021 and 2020, respectively, as management believes that sufficient future taxable profit will not be available to allow these deferred tax assets to be utilized (see Note 29).

Provisions and Contingencies. The Company is currently involved in various legal proceedings and periodic examinations by tax authorities, which may result in taxation issues due to different interpretation and implementation of the relevant laws and regulations. Significant estimates and judgment are made by management regarding the outcome of these legal proceedings and tax examinations. The Company's estimate of the costs of the resolution of these claims has been developed in consultation with their external legal counsels and considering the correspondences with relevant tax authorities and any relevant historical and recent judgments issued by the court or tax authorities. Any change on these assumptions and the estimates may have a material impact on the Company's consolidated financial statements (see Note 37).

Leases - Estimating the Incremental Borrowing Rate. The Company cannot readily determine the interest rate implicit in the lease, therefore, it uses its incremental borrowing rate (IBR) to measure lease liabilities. The IBR is the rate of interest that the Company would have to pay to borrow over a similar term, and with a similar security, the funds necessary to obtain an asset of a similar value to the right-of-use asset in a similar economic environment. The IBR therefore reflects what the Company 'would have to pay', which requires estimation when no observable rates are available (such as for subsidiaries that do not enter into financing transactions) or when they need to be adjusted to reflect the terms and conditions of the lease (for example, when leases are not in the subsidiary's functional currency). The Company estimates the IBR using observable inputs (such as market interest rates) when available and is required to make certain entity-specific estimates (such as the subsidiary's stand-alone credit rating) (see Note 32).



4. Significant Acquisitions, Re-organization and Material Noncontrolling Interests

Significant Acquisitions and Re-organization

Subscription Agreement between Sky Cable, Sky Vision, Sampaquita Communications PTE LTD (Sampaquita) and the Parent Company

On December 18, 2017, Sky Cable, Sky Vision, Sampaquita and the Parent Company entered into a subscription agreement with the following salient provisions:

- The Parent Company agreed to subscribe to 162,373,928 PDRs for ₱9.6853 per PDR from Sky Vision.
- Sky Cable agreed to offer 314,910,225 shares to its shareholders from an increase in capital stock. Sky Vision agreed to subscribe to 288,338,018 offered shares and the Parent Company agreed to subscribe to 26,572,207 offered shares for ₱9.6853 per share.

The Parent Company and Sampaquita agreed that the following aggregate economic interests shall be maintained:

- ABS-CBN, Lopez Holdings Corporation, Lopez, Inc. and Sky Vision shall have an aggregate economic interest of at least 59.4% of the total issued share capital of Sky Cable on a fully diluted basis; and
- Sampaquita shall have an aggregate economic interest of 40% of the total issued share capital of Sky Cable on a fully diluted basis.

On December 19, 2017, the Parent Company and Sky Vision paid Sky Cable their respective subscription for shares. The Parent Company and Sampaquita also paid Sky Vision their subscription for PDRs. The payment of Sampaquita of P1.2 billion is recorded as "Deposits for future subscription" under "Trade and Other Payables" account. As at April 28, 2022, the PDR instruments remain unissued.

Material Noncontrolling Interests

Financial information of subsidiaries that have material noncontrolling interests is provided below.

Proportion of Equity Interest Held by Noncontrolling Interests

		Percent	tage
	Place of		
Company	Incorporation	2021	2020
Sky Cable Corporation and Subsidiaries	Philippines	40.6%	40.6%
Sapientis Holdings Corporation and Subsidiaries	Philippines	30.7%	30.7%
ABS-CBN Theme Parks and Resorts Holdings,			
Inc. and Subsidiaries	Philippines	27.0%	27.0%



Accumulated Earnings (Losses) of Material Noncontrolling Interests

Company	2021	2020
Sapientis Holdings Corporation and Subsidiaries	(P 2,416,545)	(₱2,516,768)
Sky Cable Corporation and Subsidiaries	1,921,071	1,835,110
ABS-CBN Theme Parks and Resorts Holdings, Inc. and		
Subsidiaries	(585,013)	(428,308)

Net Income (Loss) Attributable to Material Noncontrolling Interests

Company	Years Ended December 31		
	2021	2020	2019
Sky Cable Corporation and			
Subsidiaries	(₱63,351)	₽2,195	₽62,916
Sapientis Holdings Corporation and			
Subsidiaries	49,790	(32,630)	(807,197)
ABS-CBN Theme Parks and Resorts			
Holdings, Inc. and Subsidiaries	(17,776)	(43,941)	(275,699)

The summarized financial information of Sky Cable, Sapientis, and ABS-CBN Theme Parks are provided in the succeeding section. This information is based on amounts before intercompany eliminations and after fair value adjustments.

a. Sky Cable

Summarized Consolidated Statements of Financial Position

	2021	2020
Cash and cash equivalents	₽ 718,694	₽2,210,729
Other current assets	2,195,148	2,711,920
Goodwill	4,491,817	4,491,817
Trademarks	1,111,784	1,111,784
Customer relationships	439,819	506,399
Other noncurrent assets	16,263,177	15,622,703
Current liabilities	(5,083,954)	(7,179,925)
Noncurrent liabilities	(7,410,109)	(7,468,392)

Summarized Consolidated Statements of Comprehensive Income

	Years Ended December 31		
	2021	2020	2019
Revenue	₽8,482,817	₽9,603,622	₽9,661,228
Cost of services	(6,823,068)	(7,548,712)	(7,671,998)
General and administrative expenses	(1,444,953)	(2,015,125)	(1,680,305)
Finance costs	(256,954)	(271,609)	(301,158)
Other income - net	380,886	251,698	268,086
Income before income tax	338,728	19,874	275,853
Provision for (benefit from) income			
tax	483,050	5,962	103,508
Net income (loss)	(144,322)	13,912	172,345
Other comprehensive income (loss)	143,663	(212,352)	(75,122)
Total comprehensive income (loss)	(₽659)	(₱198,440)	₽97,223



Summarized Consolidated Statements of Cash Flows

	Years Ended December 31		
	2021	2020	2019
Operating	₽1,126,357	₽2,195,906	₽2,291,454
Investing	(3,287,376)	(2,993,715)	(2,542,322)
Financing	668,984	(385,527)	(254,179)
Net decrease in cash and cash			
equivalents	(₱1,492,035)	(₱1,183,336)	(₱505,047)

b. Sapientis

Summarized Consolidated Statements of Financial Position

	2021	2020
Cash and cash equivalents	₽2,584	₽2,615
Other current assets	951,862	849,756
Current liabilities	(5,955,358)	(6,015,409)
Noncurrent liabilities	(3,007,664)	(3,007,664)

Summarized Consolidated Statements of Comprehensive Income

	Years Ended December 31		
	2021	2020	2019
Revenue	₽_	₽_	₽_
Cost of services	_	(3,816)	(2,261)
General and administrative expenses	(5,843)	(102,151)	(2,257,959)
Noncash expenses	_	_	(76,080)
Finance costs	(417)	(774)	(2,091)
Other income - net	18,792	256	(562)
Income (loss) before income tax	12,532	(106,485)	(2,338,953)
Provision for (benefit from) income			
tax	(149,594)	(47)	281,362
Net income (loss)	162,126	(106,438)	(2,620,315)
Other comprehensive loss	_	_	(2,268)
Total comprehensive income (loss)	₽162,126	(₱106,438)	(₱2,622,583)

Summarized Consolidated Statements of Cash Flows

	Years Ended December 31		
	2021	2020	2019
Operating	(₱146,522)	(₱6,752)	(P 482,063)
Investing	150,168	7,194	(18,046)
Financing	(3,677)	(5,744)	499,019
Net decrease in cash and cash			
equivalents	(₽31)	(₱5,302)	(₱1,090)



c. ABS-CBN Theme Parks

Summarized Consolidated Statements of Financial Position

	2021	2020
Cash and cash equivalents	₽3,382	₽23,708
Other current assets	10,622	33,301
Current liabilities	(1,459,123)	(1,437,045)
Noncurrent liabilities	(18,597)	(17,765)

Summarized Consolidated Statements of Comprehensive Income

	Years Ended December 31					
	2021	2020	2019			
Revenue	₽–	₽82,996	₽462,197			
Cost of services	(322)	(806)	(68,874)			
General and administrative expenses	(35,068)	(266,797)	(1,335,770)			
Finance costs	(30,136)	(38,770)	(54,980)			
Other income - net	(372)	3,566	2,541			
Loss before income tax	(65,898)	(219,811)	(994,886)			
Provision for income tax	17	1,016	26,765			
Net loss	(65,915)	(220,827)	(1,021,651)			
Other comprehensive income	_	_	6,345			
Total comprehensive loss	(₱65,915)	(₱220,827)	(₱1,015,306)			

Summarized Consolidated Statements of Cash Flows

Years Ended December 31					
2021	2020	2019			
(₽20,326)	₽246,207	₽50,026			
_	(325)	12,729			
-	(240,000)	(72,325)			
(₱20,326)	₽5,882	(₱9,570)			
	2021 (₱20,326) - -	2021 2020 (₱20,326) ₱246,207 - (325) - (240,000)			

5. Segment Information

Segment information is prepared on the following bases:

Business Segments

For management purposes, the Company is organized into two business activities – Content Production and Distribution and Cable and Broadband. This segmentation is the basis upon which the Company reports its primary segment information.

- Content production and distribution comprise entertainment, news and current affairs, global operations, film and music production, cable channels, publishing, content distribution through digital platforms, and live events and concerts. This consists of local and global content creation and distribution through television and radio broadcasting.
- Cable and Broadband includes cable television and broadband services in Metro Manila and in certain provincial areas in the Philippines.



Geographical Segments

The Company operates in three major geographical areas namely, the Philippines, United States and Other Countries. In the Philippines, its home country, the Company is involved in content production and distribution and pay TV. In the United States and in other locations (which include Middle East, Europe, Australia, Canada and Japan), the Company operates its cable and satellite operations to bring its produced content outside the Philippines.

The Company does not have revenue from transactions with a single external customer amounting to 10% or more of the Company's revenues.

Inter-segment Transactions

Segment revenue, segment expenses and operating results include transfers among business segments and among geographical segments. The transfers are accounted for at competitive market prices charged to unrelated customers for similar services. Such transfers are eliminated upon consolidation.

The Executive Committee, the Company's chief operating decision maker, monitors operating results of its business segments separately for the purpose of making decisions about resource allocation and performance assessment. Segment performance is evaluated based on operating profit or loss and is measured consistently with operating profit and loss in the consolidated financial statements.

On a consolidated basis, the Company's performance is evaluated based on consolidated net income for the year, earnings before interest, taxes and depreciation and amortization (EBITDA) and EBITDA margin. EBITDA margin pertains to EBITDA divided by gross revenues.

EBITDA and EBITDA margin are non-PFRSs measures.

The Company recognized impairment losses amounting to ₱0.2 billion and ₱1.3 billion for Content Production and Distribution in 2021 and 2020, respectively (see Note 27).

The following table shows the reconciliation of the consolidated EBITDA to consolidated net income (loss):

		Years Ended December 31					
	2021	2020	2019				
Consolidated EBITDA	₽552,637	(₱6,240,828)	₽9,153,763				
Depreciation and amortization	(3,425,454)	(3,591,768)	(3,717,944)				
Finance costs*	(1,167,705)	(1,201,260)	(1,530,032)				
Amortization of intangible assets**	(1,000,713)	(1,340,496)	(1,451,179)				
Provision for income tax	(436,222)	(52,271)	(2,295,269)				
Impairment loss	(201,441)	(1,305,294)	(3,364,907)				
Interest income	8,515	201,101	560,421				
Consolidated net loss	(P 5,670,383)	(₱13,530,816)	(₱2,645,147)				

^{*}Excluding bank service charges



^{**}Excluding amortization of movie in-process and filmed entertainment and story and publication, video rights, and record master

Business Segment Data
The following tables present revenue and income information and certain asset and liability information regarding business segments for each of the three years in the period ended December 31:

	Content	Production and Distri	bution	C	able and Broadband			Eliminations			Consolidated	
	2021	2020	2019	2021	2020	2019	2021	2020	2019	2021	2020	2019
Revenue												
External sales	₽9,808,028	₽12,257,547	₽34,404,177	₽8,482,817	₽9,603,622	₽9,661,228	₽-	₽—	₽—	₽18,290,845	₱21,861,169	₱44,065,405
Inter-segment sales	1,460,748	2,511,745	4,442,563	_	_	_	(1,460,748)	(2,511,745)	(4,442,563)	_	_	_
Revenue deductions	(465,641)	(768,178)	(1,560,245)	_	_	_		326,766	329,682	(465,641)	(441,412)	(1,230,563)
Total revenue	₽10,803,135	₽14,001,114	₽37,286,495	₽8,482,817	₽9,603,622	₽9,661,228	(¥1,460,748)	(₱2,184,979)	(P 4,112,881)	₽17,825,204	₽21,419,757	₱42,834,842
Results												
Operating results	(¥6,373,170)	(P 13,621,708)	(P 776,812)	₽214,796	₽39,785	₽308,925	₱1,449,565	₽1,453,804	₽905,516	(P 4,708,809)	(P 12,128,119)	₽437,629
Finance costs	(979,098)	(1,193,658)	(1,512,691)	(256,954)	(271,609)	(301,158)	57,957	251,333	266,427	(1,178,095)	(1,213,934)	(1,547,422)
Foreign exchange gains (losses) - net	(218,474)	(278,531)	(211,884)	(12,648)	(87,211)	(77,680)	312,667	(17,054)	(22,690)	81,545	(382,796)	(312,254)
Interest income	63,028	221,252	568,370	3,444	31,541	56,277	(57,957)	(51,692)	(64,226)	8,515	201,101	560,421
Equity in net losses of associates and joint	00,020	221,202	500,570	٠,	51,511	30,277	(0.,50.)	(51,052)	(01,220)	0,010	201,101	500,121
ventures	(9,607)	(1,776,100)	(18,721)	_	_	_	_	1,728,466	_	(9,607)	(47,634)	(18,721)
Other income - net	890,170	451,087	1,150,671	390,090	307,368	289,489	(707,970)	(665,618)	(909,691)	572,290	92,837	530,469
Income tax	46,828	(46,309)	(2,191,761)	(483,050)	(5,962)	(103,508)	(/0/,///)	(005,010)	(>0>,0>1)	(436,222)	(52,271)	(2,295,269)
Net income (loss)	(P 6,580,323)	(₱16,243,967)	(₱2,992,828)	(₱144,322)	₽13,912	₽172,345	₽1,054,262	₽2,699,239	₽175,336	(P 5,670,383)	(₱13,530,816)	(P 2,645,147)
EBITDA										₽552,637	(P 6,240,828)	₱9,153,763
EBITDA Margin										3%	(29%)	21%
											<u> </u>	
Assets and Liabilities												
Operating assets	₽29,576,873	₱35,403,549	₽71,822,264	₽23,850,193	₽24,478,669	₱24,475,320	(₱2,291,965)	(P 2,886,225)	(£18,679,933)	₽51,135,101	₽56,995,993	₽77,617,651
Contract assets	35,472	53,750	53,914	_	_	_	-	_	_	35,472	53,750	53,914
Noncurrent assets held for sale	173,490	_	-	_	_	_	-	_	_	173,490	_	-
Investments in associates and joint ventures	15,801,696	15,957,614	20,930,038	1,562	1,562	1,562	(15,681,483)	(15,797,794)	(20,505,736)	121,775	161,382	425,864
Deferred tax assets	539,178	433,848	473,705	558,772	1,315,992	856,184	_	(34,788)	(182,782)	1,097,950	1,715,052	1,147,107
Total assets	₽46,126,709	₱51,848,761	₱93,279,921	₽24,410,527	₱25,796,223	₱25,333,066	(P 17,973,448)	(P 18,718,807)	(P 39,368,451)	₽52,563,788	₽58,926,177	₽79,244,536
Operating liabilities	₽15,090,327	₽14,881,647	₽16,619,324	₽6,742,944	₽6,710,426	₽6,634,394	(¥3,268,510)	(P 3,408,838)	(P 3,733,357)	₽18,564,761	₽18,183,235	₽19,520,361
Contract liabilities	123,837	64,392	436,165	642,105	692,484	628,485	_	_	_	765,942	756,876	1,064,650
Interest-bearing loans and borrowings	15,628,343	16,033,607	20,500,586	4,897,514	5,996,203	6,067,344	(270,000)	(542,556)	(541,331)	20,255,857	21,487,254	26,026,599
Deferred tax liability	249,762	353,639	458,355	_	_	_	_	_	_	249,762	353,639	458,355
Lease liabilities	76,999	173,468	878,309	561,162	777,616	239,215	(4,762)	(4,762)	(34,158)	633,399	946,322	1,083,366
Total liabilities	₽31,169,268	₽31,506,753	₽38,892,739	₽12,843,725	₱14,176,729	₽13,569,438	(3,543,272)	(₱3,956,156)	(P 4,308,846)	₽40,469,721	₽41,727,326	₽48,153,331
046												
Other Segment Information Capital expenditures:												
Property and equipment	₽266,443	₽1,101,867	₽1,588,089	₽3,132,446	₱3,233,871	₽2,489,861	₽-	₽_	₽_	₽3,398,889	₽4,335,738	₽4.077.950
Intangible assets	183,992	967,086	1,228,997	160,914	51,935	82,449	r-	r-	r- -	344,906	1,019,021	1,311,446
Depreciation and amortization	2,702,764	5,189,742	4,806,144	2,065,325	1,979,908	1,771,229	(224,447)	(1,409,098)	(1,214,473)	4,543,642	5,760,552	5,362,900
Noncash expenses other than	2,702,704	3,109,742	4,000,144	2,003,323	1,7/7,708	1,//1,429	(444,447)	(1,409,098)	(1,214,473)	4,343,042	5,700,552	3,302,900
depreciation and amortization	348,769	372,862	409,296	140,247	786,670	216,420	(311,742)	_	_	177,274	1,159,532	625,716
-	•	:	:	•	•	•	, , ,			•		•



Geographical Segment Data
The following tables present revenue and expenditure and certain asset information regarding geographical segments for each of the three years in the period ended December 31:

		Philippines			United States			Others			Eliminations			Consolidated	
-	2021	2020	2019	2021	2020	2019	2021	2020	2019	2021	2020	2019	2021	2020	2019
Revenue															
External sales	₱14,827,461	₽17,961,491	₱38,364,701	₽2,347,178	₽2,340,949	₱3,008,852	₽1,116,206	₽1,558,729	₽2,691,852	₽_	₽_	₽–	₽18,290,845	₱21,861,169	₱44,065,405
Inter-segment sales	1,460,748	2,511,745	4,442,563	_	_	_	_	_	_	(1,460,748)	(2,511,745)	(4,442,563)	_	_	_
Revenue deductions	(465,641)	(768,178)	(1,560,245)	_	_	_	_	_	_	_	326,766	329,682	(465,641)	(441,412)	(1,230,563)
Total revenue	₽15,822,568	₱19,705,058	₽41,247,019	₽2,347,178	₽2,340,949	₽3,008,852	₽1,116,206	₽1,558,729	₽2,691,852	(P 1,460,748)	(₱2,184,979)	(P 4,112,881)	₽17,825,204	₽21,419,757	₽42,834,842
Assets															
Operating assets	₽46,707,139	₱54,268,951	₱84,840,972	₽2,098,564	₽1,511,933	₽2,520,027	₽4,621,363	₱4,101,334	₽8,936,585	(\P2,291,965)	(P 2886,225)	(¥18,679,933)	₽51,135,101	₽56,995,993	₽77,617,651
Noncurrent assets held for sale	173,490	_	_	_	_	_	_	_	_		_	_	173,490	_	_
Contract assets	35,472	53,750	53,914	_	_	_	_	_	_	_	_	_	35,472	53,750	53,914
Investments in associates and joint ventures	15,803,258	15,959,176	20,931,600	_	_	_	_	_	_	(15,681,483)	(15,797,794)	(20,505,736)	121,775	161,382	425,864
Deferred tax assets - net	939,361	1,585,052	1,225,025	144,789	143,880	77,198	13,800	20,908	27,666		(34,788)	(182,782)	1,097,950	1,715,052	1,147,107
Total assets	₽63,658,720	₽71,866,929	₱107,051,511	₽2,243,353	₽1,655,813	₽2,597,225	₽4,635,163	₽4,122,242	₽8,964,251	(¥17,973,448)	(₱18,718,807)	(P 39,368,451)	₽52,563,788	₽58,926,177	₽79,244,536
Liabilities	D 0		D40 222 402	2012.010	D		DA 00	D2 (24 004		(Ta 4 (0 #40)	(70.0 40.0 0.00)	(70. 500.055)		D40400 004	740 #40 464
Operating liabilities	₽17,855,687	₽17,505,656	₱19,333,483	₽942,048	₽451,536	₽559,114	₽3,035,536	₽3,634,881	₱3,361,121	(P 3,268,510)	(₱3,408,838)	(₱3,733,357)	₽18,564,761	₽18,183,235	₽19,520,361
Contract liabilities	765,942	756,876	1,064,650	_	_	20.064	_	_	_	(250,000)	- (5.42.556)	- (5.41, 22.1)	765,942	756,876	1,064,650
Interest-bearing loans and borrowings	20,525,857	22,029,810	26,536,966	_	_	30,964	_	_	_	(270,000)	(542,556)	(541,331)	20,255,857	21,487,254	26,026,599
Deferred tax liability Lease liabilities	249,762 632,608	353,639 943,944	458,355 520,403	3,497	6.995	579,236	2,056	145	17,885	(4,762)	(4,762)	(34,158)	249,762 633,399	353,639 946,322	458,355 1,083,366
	,				- /		,								
Total liabilities	₽40,029,856	₱41,589,925	₽47,913,857	₽945,545	₽458,531	₽1,169,314	₽3,037,592	₽3,635,026	₽3,379,006	(3,543,272)	(P 3,956,156)	(P 4,308,846)	₽40,469,721	₱41,727,326	₽48,153,331
Other Segment Information															
Capital expenditures:															
Property and equipment	₽3,364,876	₽4,331,634	₽4,033,749	₽23,671	₽3,430	₱44,201	₽10,342	₽674	₽_	₽_	₽_	₽_	₽3,398,889	₽4,335,738	₱4,077,950
Intangible assets	344,906	1,019,021	1,311,446	,-/-	-		-	-	_	_	_	_	344,906	1,019,021	1,311,446
	,												,	, , ,	



6. Cash and Cash Equivalents and Short-term Investments

	2021	2020
Cash on hand and in banks	₽1,914,780	₱3,548,320
Cash equivalents	625,198	2,881,406
	₽2,539,978	₽6,429,726

Cash in banks earn interest at the respective bank deposit rates. Cash equivalents are short-term placements, which are made for varying periods of up to three months depending on the immediate cash requirements of the Company and earn interest at the respective short-term placement rates.

Cash deposits amounting to ₱11 million and ₱12 million as at December 31, 2021 and 2020, respectively, and with maturities of more than three months but less than one year are classified as "Short-term investments" in the consolidated statements of financial position.

Interest earned from cash and cash equivalents and short-term investments amounted to ₱9 million, ₱201 million and ₱560 million in 2021, 2020 and 2019, respectively.

7. Trade and Other Receivables

	2021	2020
Trade:		_
Airtime	₽2,801,968	₽2,844,668
Subscriptions	2,101,071	3,190,019
Others	1,113,547	992,924
Due from related parties (Note 23)	246,320	333,210
Advances to employees and talents (Note 23)	646,923	1,076,449
Others	803,737	584,310
	7,713,566	9,021,580
Less allowance for ECL	2,561,841	3,458,450
	₽5,151,725	₽5,563,130

Trade receivables are noninterest-bearing and are generally on 60 to 90-days term upon receipt of invoice by the customer.

Airtime receivables include unbilled airtime arising from advertisements which have been aired during the year. Invoicing normally takes around 7 days from airing.

Subscription receivables include unbilled subscription, where revenue has been accrued based on the rates in the subscription agreements multiplied by the number of subscribers based on the latest report from the cable providers.

For terms and conditions relating to due from related parties, refer to Note 23.

Advances to employees and talents are usually settled within one year (see Note 23).

Other trade receivables pertain to other revenue generated from the sale of goods and services and usually collected within one year.



Other receivables include interest receivable and receivables related to the sale of Amcara Broadcasting Network, Inc. (Amcara) amounting to \$\mathbb{P}259\$ million and is fully provided with allowance (see Note 14).

The aging analysis of the unbilled airtime and subscription receivables follows:

	2021	2020
Less than 30 days	₽89,452	₽89,615
31 to 90 days	85,576	84,673
	₽175,028	₽174,288

Allowance for ECL

Movements in the allowance for ECL are as follows:

_		Trade			
	Airtime	Subscriptions	Others	Nontrade	Total
Balance at January 1, 2020	₽342,847	₽1,516,872	₽361,842	₽296,536	₽2,518,097
Provisions (Note 27)	892	864,326	660	545,159	1,411,037
Write-offs and others	_	(461,006)	(7,701)	(1,977)	(470,684)
Balance at December 31, 2020	343,739	1,920,192	354,801	839,718	3,458,450
Provisions (Note 27)	_	147,711	7,748	3,941	159,400
Write-offs and others	(1,651)	(639,952)	(66,721)	(347,685)	(1,056,009)
Balance at December 31, 2021	₽342,088	₽1,427,951	₽295,828	₽495,974	₽2,561,841

8. Inventories

	2021	2020
At cost:		_
Office supplies	₽4,933	₽1,647
At net realizable value:		
Merchandise inventories	364,269	464,454
Materials, supplies and spare parts	16,753	58,804
	₽385,955	₽524,905

Merchandise inventory consists mainly of set-top boxes, records and other consumer products held for sale by the Parent Company and subsidiaries. Materials, supplies and spare parts comprise mainly of cable, construction and installation supplies of Sky Cable and the Parent Company's spare parts and supplies.

Cost of sales related to digital boxes amounting to ₱18 million, ₱260 million and ₱2,115 million in 2021, 2020 and 2019, respectively, is recorded as part of "Inventory costs" under the "Cost of sales" account in the consolidated statements of income (see Note 26). Total inventory costs recognized under "Cost of sales and services" amounted to ₱23 million, ₱334 million and ₱2,293 million in 2021, 2020 and 2019, respectively (see Note 26).

The cost of inventories carried at net realizable value amounted to ₱1,094 million and ₱1,106 million as at December 31, 2021 and 2020, respectively. Inventory losses amounted to ₱83 million, ₱606 million and ₱57 million in 2021, 2020 and 2019, respectively (see Note 27). The Company has no reversal of inventory write-downs in 2021, 2020 and 2019, respectively.



9. Contract Cost Assets and Contract Liabilities

	2021	2020
Contract cost assets (Note 15)	₽35,472	₽53,750
Contract liabilities	765,942	756,876

Incremental Costs to Obtain Contracts

Contract cost assets pertain to the incremental costs incurred by the Company in obtaining contracts with customers.

Sky Cable pays sales commission to its sales agents for each contract that they obtain from subscribers. This sales commission is considered incremental cost of obtaining the contract and has been capitalized in accordance with PFRS 15 since Sky Cable expects that sales commission is recoverable. This is amortized on a straight-line basis over the period the services are provided to the customer.

The amortization related to incremental costs to obtain contracts recorded in "Advertising and promotion" under "General and administrative expense" account in the consolidated statement of income amounted to ₱47 million, ₱27 million and ₱47 million in 2021, 2020 and 2019, respectively (see Note 27).

No impairment loss was recognized in 2021, 2020 and 2019.

Contract Liabilities

Contract liabilities pertain to the payments reforceived before broadcast, subscription fees billed and received in advance, nonrefundable installation service fee received in advance, payments received for distribution of music catalogue and advance payments from the industry partners of PII. These are recognized as revenue when the Company performs under the contract.

Out of the opening contract liabilities, total revenue recognized amounted to \$\frac{1}{2}219\$ million, \$\frac{1}{2}646\$ million and \$\frac{1}{2}461\$ million in 2021, 2020 and 2019, respectively. Contract liabilities are usually recognized as revenues within one year from receipt.

10. Property and Equipment

				1	December 31, 20	21		
						Right-of-use assets		
	Land and Land Improvements	Buildings and Improvements	Towers, Transmission, Television, Radio, Movie, and Auxiliary Equipment	Other Equipment	Construction in Progress	Towers, Transmission, Television, Radio, Movie, and Auxiliary Equipment	Buildings and Improvements	Total
Cost						•		
Balance at beginning of year	₽2,240,547	₽13,549,916	₽27,862,148	₽13,560,712	₽6,775,436	₽2,104,292	₽341,476	₽66,434,527
Additions	_	44,290	2,146,594	334,391	856,094	7,343	10,177	3,398,889
Disposals/retirements	(54,148)	(79,467)	(33,472)	(862,999)	_	(5,939)	(52,102)	(1,088,127)
Reclassifications	219,496	869,089	884,251	565,042	(2,537,878)			_
Reclassification to noncurrent assets held for sale								
(Note 31)	_	_	(63,627)	_	_	_	_	(63,627)
Translation adjustments	5,271	722	3,379	24,111	81	1,237	285	35,086
Balance at end of year	2,411,166	14,384,550	30,799,273	13,621,257	5,093,733	2,106,933	299,836	68,716,748

(Forward)



	December 31, 2021							
						Right-of-u	ise assets	
			Towers,			Towers,		
			Transmission,			Transmission,		
			Television,			Television,		
	Land	Buildings	Radio, Movie,			Radio, Movie,	Buildings	
	and Land	and	and Auxiliary	Other	Construction	and Auxiliary	and	
	Improvements	Improvements	Equipment	Equipment	in Progress	Equipment	Improvements	Total
Accumulated Depreciation,								
Amortization and								
Impairment								
Balance at beginning of year	₽48,145	₽9,038,953	₽ 19,909,587	₽9,345,349	₽ 691,012	₽372,150	₽271,067	₽39,676,263
Depreciation and amortization								
(Notes 25, 26 and 27)	16,697	327,757	1,870,731	994,713	_	196,818	18,338	3,425,054
Disposals/retirements	(320)	(50,000)	(19,428)	(589,345)	_	(5,939)	(52,102)	(717,134)
Impairment (Note 27)	_	_	_	_	75,859	_	_	75,859
Reclassification to noncurrent								
assets held for sale								
(Note 31)	_	_	(26,064)	_	_	_		(26,064)
Translation adjustments	_	613	2,934	21,118	_	(20,729)	(7,020)	(3,084)
Balance at end of year	64,522	9,317,323	21,737,760	9,771,835	766,871	542,300	230,283	42,430,894
Net Book Value	₽2,346,644	₽5,067,227	₽9,061,513	₽3,849,422	₽4,326,862	₽1,564,633	₽69,553	₽26,285,854

				I	December 31, 202	20		
						Right-of-u	se assets	
			Towers,		_	Towers,		
			Transmission,			Transmission,		
			Television,			Television,		
	Land	Buildings	Radio, Movie,			Radio, Movie,	Buildings	
	and Land	and	and Auxiliary	Other	Construction	and Auxiliary	and	
	Improvements	Improvements	Equipment	Equipment	in Progress	Equipment	Improvements	Total
Cost		•	• •			•	•	
Balance at beginning of year	₽2,224,315	₽13,018,483	₽25,768,241	₽12,877,039	₽8,248,022	₽856,056	₽1,023,253	₽64,015,409
Additions	_	27,421	1,434,926	597,569	979,181	1,238,947	57,694	4,335,738
Disposals/retirements	(1,016)	(399,773)	(380,835)	(258,999)	(70,341)	(15,084)	(687,729)	(1,813,777)
Reclassifications	21,928	925,664	1,062,237	370,907	(2,380,736)			
Translation adjustments	(4,680)	(21,879)	(22,421)	(25,804)	(690)	24,373	(51,742)	(102,843)
Balance at end of year	2,240,547	13,549,916	27,862,148	13,560,712	6,775,436	2,104,292	341,476	66,434,527
Accumulated Depreciation,								
Amortization and								
Impairment								
Balance at beginning of year	41,726	8,709,026	18,354,583	8,557,848	268,622	239,073	370,790	36,541,668
Depreciation and amortization								
(Notes 25, 26 and 27)	7,491	425,608	1,949,397	970,237	_	117,344	120,128	3,590,205
Disposals/retirements	(1,016)	(121,100)	(372,952)	(235,158)	_	(7,773)	(203,919)	(941,918)
Impairment (Note 27)		28,859		73,252	422,390			524,501
Translation adjustments	(56)	(3,440)	(21,441)	(20,830)	. –	23,506	(15,932)	(38,193)
Balance at end of year	48,145	9,038,953	19,909,587	9,345,349	691,012	372,150	271,067	39,676,263
Net Book Value	₽2,192,402	₽4,510,963	₽7,952,561	₽4,215,363	₽6,084,424	₽1,732,142	₽70,409	₽26,758,264

Construction in progress pertains to cost of building the production facilities which is expected to be completed in 2022 to 2024.

To address the impact of the denial of the franchise application (as discussed in Note 1), the Company has entered into an agreement with its existing lenders to provide for the creation of mortgage and security interest over certain assets of the Company. The carrying value of assets mortgaged to secure the long-term debt of ABS-CBN as at December 31, 2021 and 2020 amounted to ₱6,834 million and ₱7,254 million, respectively (see Note 18).

Unamortized borrowing costs capitalized as part of property and equipment amounted to ₱1,786 million and ₱1,814 million as at December 31, 2021 and 2020, respectively. Borrowing costs capitalized in 2021 and 2020 amounted to nil and ₱200 million, respectively. Borrowing cost capitalization rate in 2020 is 5.335% (nil in 2021).

The Company determined the consequences of the Resolution passed by the House Committee on Legislative Franchises denying the franchise application of the Parent Company and the lapse of the franchise of ABS-CBN Convergence, as impairment indicators on its nonfinancial assets. The Company



recognized impairment losses amounting to ₱76 million and ₱525 million, relating to its property and equipment in 2021 and 2020, respectively (see Note 27).

In 2021 and 2020, the Company sold certain property and equipment with carrying values of ₱509 million and ₱872 million, respectively. Gain on sale of properties amounted to ₱184 million in 2021 while the Company incurred loss on sale amounting to ₱280 million in 2020 (see Note 28).

11. Investment Properties

	December 31, 2021			
	Land	Building	Total	
Cost:				
Balance at beginning of year	₽135,928	₽7,803	₽143,731	
Disposal	_	(5,426)	(5,426)	
Reclassification to noncurrent				
assets held for sale				
(Note 31)	(135,928)	_	(135,928)	
Translation adjustments	·	483	483	
Balance at end of year	_	2,860	2,860	
Accumulated depreciation:				
Balance at beginning of year	_	2,619	2,619	
Depreciation (Note 27)	_	400	400	
Disposal	_	(1,572)	(1,572)	
Translation adjustments	_	119	119	
Balance at end of year	_	1,566	1,566	
Net book value	₽_	₽1,294	₽1,294	

	De	ecember 31, 2020	
	Land	Building	Total
Cost:			
Balance at beginning of year	₽171,644	₽ 43,961	₽215,605
Disposal	(33,874)	(33,874)	(67,748)
Translation adjustments	(1,842)	(2,284)	(4,126)
Balance at end of year	135,928	7,803	143,731
Accumulated depreciation:			
Balance at beginning of year	_	16,913	16,913
Depreciation (Note 27)	_	1,563	1,563
Disposal	_	(14,890)	(14,890)
Translation adjustments	_	(967)	(967)
Balance at end of year	_	2,619	2,619
Net book value	₽135,928	₽5,184	₽141,112

The Parent Company owns a parcel of land for capital appreciation purposes costing ₱136 million. These properties are located in Scout Borromeo St. and Scout Bayoran St., Brgy. South Triangle, Diliman, Quezon City, and Sgt. Esguerra Avenue corners Scout Bayoran Street and Scout Borromeo Street, within Barangay South Triangle, Diliman, Quezon City. The fair value of the land, based on the latest appraisal reports dated February 14 and 20, 2020, amounted to ₱1.6 billion as determined by an independent appraiser accredited by the Philippine SEC using the Sales Comparison Approach, which considers the sales of similar or substitute properties and related market data and establishes a value estimate by processes involving comparison. The fair value of this investment property is



categorized under Level 3 of the fair value hierarchy as the market for the identical or similar properties is not active. The highest and best use of the asset is as a commercial utility. For Sales Comparison approach, the higher the price per sqm., the higher the fair value. The significant unobservable input to valuation of the land is the price per square meter ranging from P115,00 to P250,000.

On November 25, 2020, ABS-CBN International sold its real estate property with a carrying value of \$\mathbb{P}53\$ million. This property pertains to a parcel of land purchased by ABS-CBN International, with a two-storey house constructed thereon, located in Redwood City, California, USA. The real property, which was acquired in July 2008 at a purchase price of US\$1.4 million (\mathbb{P}67 million), was intended to be held by ABS-CBN International as investment properties. To fund the acquisition, ABS-CBN International obtained a loan from Citibank, North America amounting to US\$1 million (\mathbb{P}50 million) for which the property was pledged as collateral (see Note 18).

Rental income derived from the investment properties amounted to nil in 2021, ₱1 million in 2020 and ₱3 million in 2019. Direct operating expenses, which consist mainly of depreciation, amounted to ₱0.4 million, ₱2 million and ₱2 million in 2021, 2020 and 2019, respectively.



12. Goodwill, Program Rights and Other Intangible Assets

			Movie	Story and Publication,				Production and			
			In-Process	Video Rights,			Cable	Distribution	Business	Digital	
		Program	and Filmed	and Record		Customer	Channels -	Business -	Process Re-	Platforms and	
	Goodwill	Rights	Entertainment	Master	Trademarks	Relationships	CPI	Middle East	engineering	IP Block	Total
Balance as at January 1, 2021	₽4,729,250	₽3,347,466	₽1,071,277	₽115,958	₽1,111,784	₽506,399	₽273,428	₽3,217	₽235,768	₽37,807	₽11,432,354
Additions	_	146,572	37,420	_	_	_	_	_	160,914	_	344,906
Amortization (see Notes 25, 26 and 27)	_	(888,251)	(117,475)	(5,281)	_	(66,579)	(40,602)	_	-	_	(1,118,188)
Disposals and others	_	(489,222)	_	_	_	_	_	_	-	_	(489,222)
Translation adjustments	14,720			_			_	(217)			14,503
Balance as at December 31, 2021	4,743,970	2,116,565	991,222	110,677	1,111,784	439,820	232,826	3,000	396,682	37,807	10,184,353
Less current portion	_	617,136	82,194	2,466	_	_	_	_	_	_	701,796
Noncurrent portion	₽4,743,970	₽1,499,429	₽909,028	₽108,211	₽1,111,784	₽439,820	₽232,826	₽3,000	₽396,682	₽37,807	₽9,482,557
Balance as at January 1, 2020	₽4,742,164	₽4,421,023	₽1,072,891	₽121,353	₽1,111,784	₽563,636	₽367,974	₽47,743	₽183,833	₽38,957	₱12,671,358
Additions	_	107,682	811,231	48,173	_	_	_	_	51,935	_	1,019,021
Amortization (see Notes 25, 26 and 27)	_	(1,181,239)	(736,777)	(53,568)	_	(57,237)	(94,546)	(6,324)	_	(1,150)	(2,130,841)
Impairment (see Note 27)	-	_	(76,068)	_	_	_	_	(37,943)	_	_	(114,011)
Translation adjustments	(12,914)	_	_	-	_	_	_	(259)	_	_	(13,173)
Balance as at December 31, 2020	4,729,250	3,347,466	1,071,277	115,958	1,111,784	506,399	273,428	3,217	235,768	37,807	11,432,354
Less current portion	_	859,244	149,300	2,526	_	_	_	_	_	_	1,011,070
Noncurrent portion	₽4,729,250	₽2,488,222	₽921,977	₽113,432	₽1,111,784	₽506,399	₽273,428	₽3,217	₽235,768	₽37,807	₽10,421,284



Goodwill

Goodwill arose from the following acquisitions and business combination:

	2021	2020
Sky Cable	₽4,491,817	₽4,491,817
ABS-CBN International*	252,153	237,433
	₽4,743,970	₽4,729,250

^{*}Includes translation adjustments

The Company recognized impairment losses on its goodwill related to CTI, ABS-C and Sapientis in 2019 due to the lapse of the franchise of ABS-C on March 17, 2020, which was considered as an adjusting subsequent event in 2019.

Program Rights and Other Intangible Assets

Program rights include the acquired rights of the Company to air foreign and local films or programs for a certain period of time. As at December 31, 2021, the remaining useful life of program rights range from one to 24 years. Licenses with finite life include franchise of KidZania brand in the Philippines, acquired in 2012, by PII. License is fully impaired as of December 31, 2021 and 2020. In 2021, the Company cancelled its contract for certain program rights and recognized loss on extinguishment amounting to ₱80 million which is included in "Production costs" account in the consolidated income statement (see Note 25).

The customer relationships acquired in a business combination relate to the core subscribers of the following:

- Sky Cable postpaid, prepaid and platinum, broadband and other subscribers at conversion date who have sustained their relationship with Sky Cable for more than a year
- Destiny Cable, Incorporated (DCI), Solid Broadband Corporation and UNI Cable TV, Inc. cable postpaid, prepaid and broadband subscribers
- Tri-Isys postpaid internet subscribers

The cable channels include Lifestyle Channel, Cinema One, and Myx Channel acquired by CPI from Sky Vision. Until 2018, based on the Company's analysis of all the relevant factors, there is no foreseeable limit to the period over which this business is expected to generate net cash inflows for the Company and therefore, these were assessed to have an indefinite life. The carrying amount is net of previously recognized amortization amounting to ₱115 million. In 2019, the Company reassessed the useful life of the cable channel based on industry trends and changed it from indefinite to remaining useful life of 10 years to reflect the expected pattern of economic benefits from the assets. This was accounted prospectively as a change in accounting estimate, thereby increasing the amortization expense of the Company by ₱96 million and ₱92 million in 2020 and 2019 and ₱273 million for the future periods.

Production and distribution business for Middle East operations represent payments arising from the sponsorship agreement between Arab Digital Distribution (ADD) and ABS-CBN Middle East. This agreement grants the Company the right to operate in the Middle East with ADD as sponsor for a period of 25 years. The related contract expired in 2021 and management recognised impairment loss amounting to ₱38 million due to the uncertainty in contract renewal and adverse financial position of the major customer in 2020.



Costs of other intangible assets with indefinite life are as follows:

	2021	2020
Trademarks	₽1,111,784	₽1,111,784
IP Block	37,804	37,804
	₽1,149,588	₽1,149,588

Other intangible assets assessed to have indefinite life include trademarks and licenses to operate the wireless business. Trademarks pertain to DCI and Sky Cable distinctive sign to promote and distinguish its products and services from those of other entities. Based on the Company's analysis of all the relevant factors, there is no foreseeable limit to the period over which the business is expected to generate net cash inflows for the Company and therefore, these were assessed to have an indefinite life.

In 2019, the Company recognized impairment losses amounting to \$\frac{1}{2}965\$ million, relating to its telecommunication license. This is as a result of the lapse of the legislative franchise of ABS-C on March 17, 2020.

13. Financial Assets at Fair Value through Other Comprehensive Income

	2021	2020
Quoted equity securities	₽-	₽25,317
Non-listed ordinary common and quoted club shares	41,658	36,529
	₽41,658	₽61,846

Investment in quoted equity securities represents the Parent Company's investment in Manila Electric Company common shares. Investments in quoted club shares mainly comprise of proprietary investments in Wack Wack Golf and Country Club, Manila Polo Club and others.

In 2021, the Company sold its investment in equity securities. The fair value on the date of sale is \$\text{P473}\$ million and the accumulated gain recognized in other comprehensive income of \$\text{P446}\$ million was transferred to retained earnings.

In 2020, the Parent Company sold various of its investment in equity securities. The fair value on the date of sale is ₱236 million and the accumulated gain recognized in other comprehensive income of ₱136 million was transferred to retained earnings.

Quoted equity securities generated dividends amounting to P7.2 million, P7.9 million and P9.2 million in 2021, 2020 and 2019, respectively (see Note 28).

Movements in this account follow:

	2021	2020
Balance at beginning of year	₽61,846	₽263,126
Unrealized fair value gain	452,425	34,462
Sale of investment	(472,613)	(235,742)
Balance at end of year	₽41,658	₽61,846



14. Investments in Associates and Joint Ventures

		Percentage of Ownership	
Entity	Principal Activities	2021	2020
Associates:			
Star Cinema Productions, Inc.			
(Star Cinema)	Services	45.0	45.0
The Flagship, Inc. (Flagship)	Services	40.0	40.0
Joint ventures:			
A CJ O Shopping Corporation			
(A CJ O)	Home shopping	50.0	50.0
Daum Kakao Philippines Corporation			
(Daum Kakao)	Services	50.0	50.0
ALA Sports Promotions International,			
Inc. (ALA Sports)	Boxing promotions	44.0	44.0
ails and movement in the account are as	follows:		
		2021	2020

	2021	2020
Acquisition costs –		_
Balance at beginning of year	₽853,049	₽1,035,049
Return of investment in joint venture	-	(182,000)
Balance at end of year	853,049	853,049
Accumulated equity in net losses –		_
Balance at beginning of year	(644,022)	(596,388)
Equity in net loss during the year	(9,607)	(47,634)
Balance at end of year	(653,629)	(644,022)
Accumulated impairment loss –		<u> </u>
Balance at beginning of year	(47,645)	(12,797)
Impairment of investment in joint venture	` '	
(see Note 27)	(30,000)	(34,848)
Balance at end of year	(77,645)	(47,645)
	₽121,775	₽161,382
Investments in:		
Joint ventures	₽18,597	₽58,204
Associates	103,178	103,178
	₽121,775	₽161,382

All the associates and joint ventures are incorporated and have principal place of business in the Philippines. The associates and joint ventures have no contingent liabilities or capital commitments as at December 31, 2021 and 2020.



a. Investments in Joint Ventures

i. A CJ O

The joint venture operates O Shopping Channel which broadcasts company-produced shopping programs 24/7 via Sky Cable and Destiny Cable. It also airs programs through ABS-CBN's Channel 2.

On June 25, 2020, the stockholders and BOD of the Company approved a plan of liquidation and cessation of operations effective December 31, 2020. In November 2020, the Company discontinued its operations to prevent further losses.

ii. ALA Sports

The primary purpose of ALA Sports, which was incorporated in December 2013, is to organize, stage and promote boxing matches, and provide, distribute and market products and services that are otherwise connected to the operations of said business, in the Philippines and other territories.

iii. Daum Kakao

In 2015, the Parent Company entered into a joint venture agreement with Kakao Corporation to form a joint venture corporation, Daum Kakao. The primary purpose of Daum Kakao, which was incorporated in February 2015, is to engage in and provide KakaoTalk services developed and/or customized for users in the Philippines for mobile devices, including marketing and sales promotions. The joint venture agreement also includes a put option in favor of the Parent Company for the joint venture partner to purchase all of the Parent Company's stocks in Daum Kakao within 60 days after the second year of Daum Kakao's registration.

On July 29, 2016, the stockholders and the BOD of Daum Kakao approved the resolution to cease business operations and dissolve the corporation, subject to approval of SEC, effective August 30, 2016. Thereafter, the Parent Company recognized ₱3 million impairment loss from its investment in Daum Kakao in 2016.

In 2017, in view of the developments in Daum Kakao, the stockholders and the BOD of Daum Kakao revoked its previous resolution on cessation and dissolution of the corporation, and thereafter approved the continuance of its business operations.

The Philippine SEC has approved Daum Kakao's decrease in its capital stock from ₱900 million to ₱86 million on January 31, 2019. As of April 28, 2022, Daum Kakao has returned capital of ₱364 million to the joint venturers.

Combined financial information of the joint ventures follows:

	2021	2020
Current assets	₽229,216	₽250,824
Noncurrent assets	67,243	73,758
Current liabilities	(117,122)	(120,262)
Noncurrent liabilities	<u>-</u>	(5,681)
Net equity	₽179,337	₽198,639



Years Ended December 31 2021 2020 2019 Revenue ₽2,679 ₽276,365 ₽499,259 Costs and expenses (21,980)(538,584)(372,583)(₱19<u>,</u>301) (₱39,325) Net loss (₱96,218) Equity in net losses of joint ventures (₱9,607) (₱47,634) (₱18,721)

Below is the reconciliation of the summarized financial information of the joint ventures to the carrying amount of the Parent Company's investments therein:

			2021	
		ALA		
	A CJ O	Sports	Daum Kakao	Total
Net assets of joint ventures	₽89,557	₽58,137	₽31,643	₽179,337
Interest of the Parent Company in the				
net assets of the joint ventures	50%	44%	50%	
	44,779	25,580	15,822	86,180
Accumulated impairment loss	(34,848)	(30,000)	(2,735)	(67,583)
Carrying amount of investments in				
joint ventures	₽9,931	(₽4,420)	₽13,087	₽18,597
			2021	
		ALA		
	A CJ O	Sports	Daum Kakao	Total
Net assets of joint ventures	₽108,394	₽58,875	₽31,370	₽198,639
Interest of the Parent Company in the				
net assets of the joint ventures	50%	44%	50%	
	54,197	25,905	15,685	95,787
Accumulated impairment loss	(34,848)	_	(2,735)	(37,583)
Carrying amount of investments in	•			
joint ventures	₽19,349	₽25,905	₽12,950	₽58,204

b. Investments in Associates

In 2015, the Parent Company entered into an agreement with certain individuals to form Flagship, a holding company with interests on entities engaged in the business of producing and co-producing motion pictures and providing visual effects and post-production services. In 2021 and 2020, the Company did not recognize equity in net income of Flagship because it is immaterial.

Investment in the other associate, Star Cinema, has been reduced to zero due to accumulated equity in net losses. The net cumulative unrecognized net losses amounted to ₱17 million as at December 31, 2021 and 2020.

On January 24, 2019, the Company sold its 49% ownership in Amcara.

Combined financial information of associates follows:

	2021	2020
Current assets	₽ 138,670	₽138,670
Noncurrent assets	26,886	26,886
Current liabilities	(62,378)	(62,378)
Net equity	₽103,178	₽103,178



15. Other Current Assets

	2021	2020
Creditable withholding and prepaid taxes	₽2,444,579	₽3,215,324
Restricted cash (Note 18)	620,368	695,471
Advances to suppliers	408,542	674,858
Preproduction expenses	368,629	236,906
Prepayments:		
Licenses	93,833	109,152
Rent	61,062	57,513
Subscription	34,751	66,268
Insurance	13,534	3,564
Transponder services	6,428	6,428
Contract cost assets (Note 9)	35,472	53,750
Other prepayments	52,137	23,142
	₽4,139,335	₽5,142,376

Restricted cash pertains to funds intended for debt repayment due within the next 12 months and is not available for any disbursement transactions other than its specified purpose (see Note 18).

Advances to suppliers are generally applied against future billings within next year.

Other prepayments mainly pertain to sponsorship and royalties.

16. Other Noncurrent Assets

	2021	2020
Creditable withholding taxes and tax credits - net of		_
allowance for impairment	₽1,922,095	₽ 478,831
Deposits and bonds - net of allowance for		
impairment of ₱27 million and ₱15 million as of		
December 31, 2021 and 2020, respectively	360,015	428,353
Others	147,493	77,166
	₽2,429,603	₽984,350

Tax credits represent claims from the government arising from airing of government commercials, advertisements and cablecast services. Pursuant to PD No. 1362, these will be collected in the form of tax credits which the Company can use in paying for import duties and taxes on its broadcasting and cable equipment. The tax credits cannot be used to pay for any other tax obligation to the government. The Company expects to utilize these tax credits within the next six years until 2027.

On January 9, 2012, the Department of Finance issued a favorable ruling on the request of the Parent Company to utilize the tax credits in the payment of duties and taxes on the importation of digital terrestrial television boxes which will be subsequently distributed or made available to its customers and end-users.



Allowance for impairment of tax credits amounted to ₱379 million as at December 31, 2021 and 2020.

Deposits and bonds pertain to advance payments which serves as either down payment or earnest money to show the Company's interest (reservation) in acquiring right of use over one's property or services from another property for a certain period of time.

Others include the present value of the unguaranteed residual value relating to the exclusive right granted to a telecommunications company for the use of certain portions of the Sky Cable's fiber optic core facilities.

17. Trade and Other Payables

	2021	2020
Trade	₽1,740,961	₽1,175,965
Accrued expenses:		
Production costs and other expenses	3,720,212	3,584,739
Salaries and other employee benefits (Note 30)	1,277,988	1,741,210
Taxes	513,799	354,249
Interest	262,445	239,139
Customer deposits	1,400,163	984,451
Deposits for future subscription (Notes 4 and 22)	1,360,416	1,360,416
Dividend payable	44,481	44,481
Due to related parties (Note 23)	34,696	33,180
Others	252,016	309,002
	₽10,607,177	₽9,826,832

Trade payables are noninterest-bearing and are normally settled on 30 to 90-day term.

Accrued expenses are normally settled within the next financial year.

Accrued production costs and other expenses represent accruals for various expenses related to the production of programs.

Customer deposits refer to advanced payments from customers without outstanding contracts with the Company.

Deposits for future subscription include deposits from Sampaquita (see Note 4) and from eligible SPP participants (see Note 22).

For terms and conditions relating to due to related parties, refer to Note 23.

Other current liabilities include statutory liabilities which are payable within the next financial year.



18. Interest-bearing Loans and Borrowings

		2021			2020	
	Current	Noncurrent		Current	Noncurrent	
Borrower	Portion	Portion	Total	Portion	Portion	Total
Parent Company	₽1,942,037	₽13,686,305	₽15,628,342	₽16,033,608	₽–	₽16,033,608
Sky Cable	62,845	4,564,670	4,627,515	1,019,850	4,433,796	5,453,646
_	₽2,004,882	₽18,250,975	₽20,255,857	₽17,053,458	₽4,433,796	₽5,453,646

Parent Company

The details of interest-bearing loans and borrowings of the Parent Company are as follows:

		2021			2020	
	Current	Noncurrent		Current	Noncurrent	
	Portion	Portion	Total	Portion	Portion	Total
Term loans:						
Loan agreements	₽1,942,037	₽13,686,305	₽15,628,342	₽16,033,608	₽-	₽16,033,608

a. Loan Agreements

(i) On October 29, 2010, the Parent Company signed a syndicated loan for ₱10 billion with Allied Banking Corporation, Allied Savings Bank, Banco de Oro (BDO) Unibank, Inc., BDO Unibank, Inc. - Trust and Investment Group, Bank of the Philippine Islands (BPI), Insular Life Assurance Company Ltd., Philippine National Bank (PNB), PNB Life Insurance, Inc., Security Bank Corporation (Security Bank) (collectively, the "Lenders"), BPI Capital Corporation (the "Lead Arranger"), BDO Capital & Investment Corporation and Security Bank (collectively, the "Arrangers") and PNB Capital & Investment Corporation and Insular Life Assurance Company Ltd. (collectively the "Co-Arranger"). BPI - Asset Management and Trust Group served as the loan's facility agent. The loan was used to refinance existing indebtedness and fund working capital requirements.

The loan is unsecured and unsubordinated with interest at 3-month PDST-F plus 0.65% per annum for the floating rate portion and 7-year PDST-F plus 0.65% per annum for the fixed rate portion.

On November 9, 2010, the Parent Company availed the amount of \$\mathbb{P}6,906\$ million from the syndicated loan to prepay existing debt facilities, namely, the Senior Credit Agreement (SCA) facility, the BDO facility, the \$\mathbb{P}800\$ million Syndicated Loan facility and the Combined facility agreements.

On January 30, 2014 and October 30, 2014, the BOD approved the refinancing of the fixed rate portions of the syndicated loan, which amounted to ₱4,850 million in principal. Thereafter, on February 28, 2014 and November 10, 2014, the Company entered into loan agreements with local banks for principal amounts of ₱1,650 million and ₱3,200 million, respectively. The loans are intended to refinance existing indebtedness and to fund working capital requirements.

The ₱1,650 million loan, which was availed from Security Bank, bears interest of 4.25% per annum and a term of four years. The ₱3,200 million loan, which was secured from BPI, bears interest of 3.88% per annum and a term of three years. Transaction cost incurred in availing the 2014 loans amounted to ₱105 million.

On February 9, 2016, the Parent Company entered into a loan agreement with Unionbank of the Philippines for a principal amount of \$\frac{1}{2}4,750\$ million. The loan, which refinanced the



remaining portion of the syndicated loan, bears interest of 5.00% payable semi-annually with a term of ten years. Transaction cost incurred in availing the loan amounted to ₱24 million.

On May 13, 2016, the Parent Company entered into a loan agreement with BPI to refinance the ₱3,200 million loan availed from BPI in 2014. The loan bears interest of 5.00% payable quarterly with a term of ten years. Transaction cost incurred in availing the loan amounted to ₱16 million.

On April 26, 2017, the Parent Company entered into a loan with Unionbank of the Philippines for a principal amount of ₱1,600 million for a term of 10 years. The loan, which was used to finance the settlement of the ₱1,650 million loan from Security Bank, bears interest of 4.25% per annum for first year, and 5.15% per annum for succeeding years until maturity. Transaction costs incurred in availing the loan amounted to ₱8 million.

- (ii) On March 7, 2014, the Company secured a ₱1 billion loan from Philippine American Life and General Insurance Company to partially finance its capital expenditure requirements and general working capital requirements. The loan has a term of ten years and a fixed rate of 5.40% per annum. Transaction cost incurred in availing the loan amounted to ₱5 million. This was prepaid in November 2019 resulting to a loss of ₱2.5 million.
- (iii) On March 1, 2018, the Parent Company entered into a loan with BPI for a principal amount of \$\mathbb{P}6\$ billion to refinance maturing debt and general working capital requirements. The loan bears interest of 5.75% payable quarterly with a term of seven years.
- (iv) On May 21, 2019, the Parent Company entered into a loan with Unionbank for a principal amount of ₱5 billion to partially finance its capital expenditures and general working capital requirements. The loan has a term of ten years and a fixed rate of 6.74% per annum, payable quarterly.
- (v) On July 30, 2020, the Parent Company prepaid a portion of its principal with BPI and Unionbank amounting to ₱1.8 billion and ₱2.2 billion, respectively.
- (vi) On August 20, 2021, the Parent Company prepaid a portion of its principal with BPI and Unionbank amounting to ₱93.8 million and ₱114.4 million, respectively.
- (vii) On February 16, 2022, the Parent Company prepaid a portion of its principal with BPI and Unionbank amounting to ₱322.6 million and ₱396.8 million, respectively.

For the remainder of 2022, the expected proceeds from the sale of investment properties classified as noncurrent assets held for sale as of December 31, 2021 will be used to prepay a portion of its principal with BPI and Unionbank amounting to \$\mathbb{P}450.4\$ million and \$\mathbb{P}554.0\$ million, respectively. First tranche of estimated date of payment will be on May 31, 2022 and the remaining will be until December 31, 2022.

Based on the Company's assessment, the modifications in the contractual cash flows as a result of the actual and expected prepayments of its principal are not substantial. The difference of the net present value of the revised cash flows and the carrying amount of the original loan is recognized in the consolidated statement of income amounting to \$\text{P23.1 million}\$.

The loan agreements contain provisions regarding the maintenance of certain financial ratios and limiting, among others, the payment of dividends, making investments, the issuing or selling of



the Company's capital stock or some of its subsidiaries, the selling or exchange of assets, the creation of liens and the effecting of mergers.

Part of the Parent Company's existing loan covenant with its creditors require it to possess a valid government license/franchise to operate certain businesses. The non-renewal of the franchise therefore had an adverse impact on the Parent Company's ability to comply with this loan provision (the "Franchise Expiration Default'). To address this, the Company entered into an agreement with its existing lenders in 2020 (the "Omnibus Security and Intercreditor Agreement") to provide for the creation of a mortgage and security interest over certain assets of the Company, the opening and maintenance of Debt Service Reserve Account, pre-payment of the \$\mathbb{P}4.0\$ billion of its loans, and an amendment of existing loan agreements. The lenders agree that, upon satisfaction of the necessary conditions under the Omnibus Security and Intercreditor Agreement (the "Standstill Effective Date") and during the effectivity period of the standstill as specified in the Omnibus Security and Intercreditor Agreement, it shall not declare an event of default to the extent that it relates to the Franchise Expiration Default.

As of December 31, 2020, certain conditions under the Omnibus Security and Intercreditor Agreement were not satisfied. This resulted in the classification of the Parent Company's loans to current liabilities as of December 31, 2020 as provided for under PAS 1, *Presentation of Financial Statements*. The creditor banks executed the waiver for the financial ratio on May 14, 2021 and May 21, 2021. Moreover, on May 31, 2021, all the conditions specified under the Omnibus Security and Intercreditor Agreement were satisfied and accordingly, the Standstill Effective Date Notice was executed by all parties. These are considered as non-adjusting subsequent events for the consolidated financial statements as of December 31, 2020.

As of December 31, 2021, the Parent Company received waivers from its creditor banks waiving the compliance with the relevant financial ratios for each of the quarters for the year ended December 31, 2021 and extends to each of the quarters in the year ending December 31, 2022. As a result of the receipt of these waivers as of December 31, 2021, the portion of the loans payable of the Parent Company which are payable in 2023 onwards were classified as non-current liabilities.

As of April 28, 2022, as a result of the execution of the Standstill Effective Date Notice and the receipt of waivers for the quarterly period starting from July 1, 2021 until December 31,2022, the principal payment schedule remains as stipulated in the original loan agreements (i.e. the earliest maturity date is on 2025). Management believes that it will be able to satisfy the requirements of the creditor banks to retain the existing payment schedules, under the relevant loan agreements.

The Omnibus Security and Intercreditor Agreement amended certain provisions of the loan agreements, which include, among others, the provision of collateral for the Parent Company's loans and changes in the affirmative and negative covenants in relation to sale of assets. The disclosure on the assets pledged as collateral are in Note 10. It also required maintaining debt reserve service account for debt repayment amounting to ₱620.4 million and ₱695.5 million as of December 31, 2021 and 2020, respectively (see Note 15).

Unamortized debt issue cost, presented as a deduction from the Company's outstanding loan, amounted to ₱45 million and ₱82 million as at December 31, 2021 and 2020, respectively.

Amortization of debt issue costs amounted to ₱13 million, ₱16 million and ₱12 million for the years ended December 31, 2021, 2020 and 2019, respectively (see Note 28).



b. Bonds Payable

On January 23, 2014, the Philippine SEC approved the Parent Company's offering of debt securities in the aggregate principal amount of up to \$\textstyle{1}0\$ billion to be issued in one or two tranches, as approved by the BOD on November 29, 2013. The first tranche comprised of fixed rate bonds amounting to \$\textstyle{1}5\$ billion and an overallotment option of \$\textstyle{1}1\$ billion with BDO Capital & Investment Corporation, BPI Capital and Hongkong and Shanghai Banking Corporation as joint-issue managers. The term of the bonds is seven years with a fixed interest rate of 5.335% per annum. Interest on the bonds shall be payable quarterly in arrears starting on May 10, 2014 for the first interest payment date.

On February 10, 2014, the Parent Company listed the ₱6 billion worth of retail bonds in the Philippine Dealing and Exchange Corporation. The bonds were rated PRS Aaa by the Philippine Rating Services Corporation on December 27, 2013.

On August 13, 2019, the Parent Company exercised its early redemption option on the ₱6 billion retail bonds. As a result, the Parent Company incurred ₱78 million in prepayment cost and accelerated deferred financing costs lodged under "Finance costs" in the consolidated statements of income.

Amortization of debt issue costs amounted to ₱7 million in 2019 (see Note 28).

Breakdown of the Parent Company's term loans as at December 31, 2021 and 2020 follows:

Noncurrent portion	₽13,686,305	₽_
Less current portion	1,942,037	16,033,608
	15,628,342	16,033,608
Less unamortized transaction costs	45,231	82,077
Principal	₽ 15,673,573	₽16,115,685
	2021	2020

Debt issue costs as at December 31 are amortized over the term of the loans using the effective interest method as follows:

Year	2021	2020
Within one year	₽15,624	₽82,077
More than 1 year but less than 2 years	9,854	_
More than 2 years	19,753	_
	₽45,231	₽82,077

Amortization of debt issue costs for the years ended December 31, 2021, 2020 and 2019 amounted to ₱12 million, ₱16 million and ₱21 million, respectively (see Note 28).

Repayments of loans based on nominal values are scheduled as of December 31 follows:

Year	2021	2020
Within one year	₽1,957,661	₽16,115,685
More than 1 year but less than 2 years	233,921	_
More than 2 years	13,481,991	_
	₽15,673,573	₽16,115,685



Sky Cable

The details of interest-bearing loans and borrowings of the Sky Cable are as follows:

	December 31, 2021		December 31, 2020			
	Current Portion	Noncurrent Portion	Total	Current Portion	Noncurrent Portion	Total
Term loans:						
Unsubordinated loan	₽62,845	₽ 4,564,670	₽4,627,515	₽67,441	₽4,433,796	₽4,501,237
Loan agreement	_	_	_	952,409	_	952,409
	₽62,845	₽4,564,670	₽4,627,515	₽1,019,850	₽4,433,796	₽5,471,544

a. Unsubordinated Loan

On October 17, 2013, Sky Cable executed an unsecured and unsubordinated loan agreement with BPI and Security Bank for ₱1,800 million with interest at 7-year PDST-F plus 1% per annum subject to a floor rate of 5.40% and Robinsons Bank for ₱200 million with interest at 10-year PDST-F plus 0.9% per annum subject to a floor rate of 5.40%. The proceeds were used to repay the existing short-term loan of Sky Cable with BPI amounting to ₱1,850 million. The remaining ₱150 million was allocated for working capital purposes.

On January 16, 2017, Sky Cable executed a loan agreement with BPI for ₱873 million for a term of 7 years, with interest rate of 5.40% per annum for the first 4 years from the issue date and the higher between the PDST-F plus 1.25% and 5.0% floor rate per annum until the date of maturity. The proceeds were used to refinance the existing loan of Sky Cable with BPI amounting to ₱900 million.

On February 1, 2017, Sky Cable executed a loan agreement with Security Bank for ₱873 million for a term of 7 years, with a fixed interest rate of 5.40% per annum until maturity date. The proceeds were used to refinance the existing loan of Sky Cable with Security Bank amounting to ₱900 million.

On January 15, 2018, Sky Cable executed a loan agreement with BDO for ₱2 billion for a term of 10 years, with a fixed interest rate of 5.80% per annum until the first interest rate repricing date, 5.80% per annum until the second interest rate repricing date, and interest rate based on the prevailing PDST-R2 or a fixed interest rate until date of maturity, that will be mutually agreed upon by Sky Cable and BDO. The proceeds will be used to finance Sky Cable's capital expenditures.

On January 15, 2018, Sky Cable executed another loan agreement with BDO, for the purpose of refinancing PCC's outstanding loan obligation, amounting to \$\mathbb{P}762\$ million for a term of 7 years, with an interest rate of higher of the sum of the prevailing 3-month PDST-R2 rate and the prevailing BSP Term Deposit Facility Rate until the first interest rate repricing date, and the higher of the sum of the prevailing 3-month PDST-R2 rate and the prevailing BSP Term Deposit Facility Rate divided by 0.95 until maturity date.

b. Loan Agreement

On January 25, 2016, Sky Cable secured a \$\mathbb{P}\$1 billion loan from Rizal Commercial Banking Corporation to partially finance its capital expenditure requirements, investments and/or debt refinancing. The loan has a term of five years and a fixed rate of 4.60% per annum. Sky Cable fully paid the loan as of December 31, 2021.



c. Advances from STT

On December 23, 2021, STT granted Sky Cable a USD4.0million loan with an interest of 3.50% payable in 2 years. Debt issue costs incurred from this transaction amounted to ₱1.5 million and was deferred, and will be amortized until 2023 using the effective interest method. Interest expense amounted to ₱0.2 million in 2021.

As at December 31, 2021 and 2020, Sky Cable is in compliance with the provisions and all of the financial ratios required by its creditors in the agreement.

Unamortized debt issue costs, presented as a deduction from the unsubordinated loan, amounted to ₱15 million and ₱19 million as at December 31, 2021 and 2020, respectively. Using the effective interest method, unamortized debt issue costs as at December 31, 2021 to be amortized are presented below:

Year	Amount
2022	₽4,070
2023	4,176
2024	2,887
2025 and onwards	3,552
	₽14,685

Amortization of debt issue costs amounted to ₱5 million, ₱5 million and ₱7 million in 2021, 2020 and 2019, respectively (see Note 28).

Based on nominal values, the schedule of debt repayments of the unsubordinated loans is as follows:

Year	Amount
2022	₽67,350
2023	451,346
2024 and onwards	4,123,504

ABS-CBN International

On August 19, 2008, ABS-CBN International availed of a loan from Citibank, North America amounting to US\$1 million (\$\pm\$50 million). The loan has a term of 20 years and can be prepaid starting on the 15th year. The loan bears interest at a fixed rate per annum of 5.75%, which Cost of Funds rate is based on the applicable term Libor Swap Rate.

The investment property acquired for which the loan was availed was pledged as collateral (see Note 11).

On November 25, 2020, the ABS-CBN International fully prepaid its principal with Citibank, North America amounting to ₱50 million.

Play Innovations

Play Innovations, Inc. availed of various short-term loans from BPI to finance the construction of Kidzania theme park. The principal amount of the loans totaled $$\mathbb{P}240 million as at December 31, 2019 bearing an annual fixed interest rate of 6%.

On June 18, 2020, the Play Innovations, Inc. fully settled its short-term loan with BPI amounting to ₱240 million.



19. Obligations for Program Rights

This account represents liabilities to foreign and local film suppliers for program rights purchased by the Company. The liabilities are noninterest-bearing and are payable in equal monthly, quarterly or semiannual installments over a period of one to four years. The amounts presented in the consolidated statements of financial position represent the face amounts of the obligations, net of unamortized discounts, which represent the difference between the face amounts and the fair values of the obligations upon initial recognition.

The schedule of repayments as at December 31 is as follows:

2021			2020			
	Unamortized		Gross	Unamortized		
	Gross Value	Discount C	Carrying Value	Value	Discount	Carrying Value
Within one year	₽131,120	₽6,353	₽124,767	₽246,167	₽12,607	₽233,560
More than one year to four years	159,084	_	159,084	367,349	6,353	360,996
	₽290,204	₽6,353	₽283,851	₽613,516	₽18,960	₽594,556

20. Convertible Note

On February 14, 2011, ABS-CBN, Lopez, Inc, Lopez Holdings, Sky Vision, Sky Cable, STT Communications Ltd. (STTC) and Sampaquita, entered into a Subscription and Purchase Agreement (SPA) wherein Sampaquita agreed to purchase PDRs from ABS-CBN and Lopez Holdings and to subscribe to originally issued PDRs from Sky Vision and convertible note to be issued by Sky Cable.

On March 30, 2011, ABS-CBN completed the sale of 143,107,174 PDRs with underlying Sky Cable shares to Sampaquita for ₱1,816 million. Simultaneously, Sampaquita completed the subscription of originally issued 149,711,934 PDRs with underlying Sky Cable shares from Sky Vision for ₱1,450 million and Sky Cable convertible note for ₱250 million.

On May 12, 2011, Sky Cable, as provided in the SPA dated February 14, 2011, completed the issuance of the \$\frac{1}{2}\$50 million note to Sampaquita convertible into 25,812,403 shares of Sky Cable at the option of Sampaquita any time from issue date to maturity date, which is 10 years from date of issuance.

The convertible note bears 0% interest rate for the first three years, subject to adjustment every three years upon mutual agreement of the parties, provided that the interest rate shall not exceed 10% per annum. The interest rate shall be agreed upon by Sky Cable and Sampaquita at least 30 days prior to the commencement of each 3-year period. If no such agreement is reached, the interest rate for the succeeding period shall be the same as the interest rate for the preceding 3-year period. Such interest shall accrue from and including the first day of such interest period but not including the last day of such interest period. In 2017, Sampaquita and Sky Cable agreed to retain the interest rate at 0% for the next three-year period.

The convertible note was accounted for under split accounting. The equity component of the convertible note amounting to ₱27 million (net of transaction costs of ₱2 million and tax of ₱12 million) was recognized as part of noncontrolling interests in the consolidated financial statements. The liability component is presented separately as "Convertible note" in the consolidated statements of financial position.

The carrying value of the convertible note amounted to ₱173 million and ₱243 million as at December 31, 2021 and 2020, respectively.



Accretion of the convertible note recognized as part of interest expense in the consolidated statements of income amounted to ₱11 million, ₱17 million and ₱17 million in 2021, 2020, and 2019, respectively (see Note 28).

21. Other Noncurrent Liabilities

	2021	2020
Customers' deposits	₽272,580	₽300,056
Deferred credits	9,674	2,573
Others	33,807	38,265
	₽316,061	₽340,894

Customers' deposits represent deposits on set-top boxes and modems upon subscription and are refunded to the customers upon termination of service.

Others include outstanding transmission liability and other long-term payables.

22. Equity

Capital Stock

Details of authorized and issued capital stock as at December 31, 2021 and 2020 are as follows:

	Number of Shares	Amount
-	(Amounts in Th	
	Except Number o	of Shares)
Authorized -		
Common shares - ₱1.0 par value	1,300,000,000	₽1,300,000
Preferred shares - ₱0.2 par value	1,000,000,000	200,000
Issued -		
Common shares	872,123,642	₽872,124
Preferred shares	1,000,000,000	200,000

Below is the Parent Company's track record of the registration of securities:

Date of SEC Order

Rendered Effective or		Authorized		Issue
Permit to Sell	Event	Capital Stock	Issued Shares	Price
	Registered and Listed Shares			
	(Original Shares)	₽200,000	111,327,200	₽1.00
March 31, 1992	Initial Public Offering (Primary)	200,000	12,428,378	15.00
	Secondary *	200,000	18,510,517	15.00
	ESOP*	200,000	1,403,500	15.00
June 16, 1993	40% stock dividends	200,000	49,502,074	1.00
August 18, 1994	50% stock dividends	500,000	86,620,368	1.00
July 25, 1995	100% stock dividends	1,500,000	259,861,104	1.00
July 2, 1996	50% stock dividends	1,500,000	259,861,104	1.00
January 7, 2014	Issuance	1,500,000	57,836,900	43.125
January 7, 2014	Issuance	1,500,000	34,702,140	43.225
*Included in the 111,327,2	00 shares existing at the time of the IPO			

The Parent Company's total number of common stockholders is 5,975 and 6,542 as at December 31, 2021 and 2020, respectively.

Preferred Shares. The account consists of 1 billion cumulative, voting, non-participating, redeemable and nonconvertible preferred shares with a par value of ₱0.20 per share.

The Parent Company's total number of preferred shareholders is 197 as at December 31, 2021 and 2020.

Share-based Payment Transactions

Lopez Holdings (LPZ) ESPP. Lopez Holdings, a commonly controlled entity, has an Employee Stock Purchase Plan (LPZ ESPP) that was approved by its BOD and stockholders on February 28, 2011. The terms of LPZ ESPP, include among others, a limit as to the number of shares a qualified regular employee, officer or qualified director of Lopez Holdings and Lopez, Inc. or a qualified officer of Lopez Holdings' subsidiaries and associates, may purchase and the manner of payment based on equal semi-monthly installments over a period of two years through salary deductions. The stock options vest after two years from the grant date. All qualified participants are given until 10 years from grant date to exercise the stock options.

The primary terms of the grant are as follows:

Grant date	May 2011
Number of options granted allocable to the Company	21,974,257
Offer price per share	₽4.573
Option value per share	₽1.65

The fair value of equity-settled share options granted is estimated as at the date of grant using the Black-Scholes Option Model, taking into account the terms and conditions upon which the options were granted. The following table lists the inputs to the model used for the option grants:

Expected volatility	42.6%
Weighted average share price	₽4.573
Risk-free interest rate	4.3%
Expected life of option	5 years
Dividend yield	2.5%

The expected volatility reflects the assumption that the historical volatility is indicative of future trends, which likewise, may not necessarily be the actual outcome. The expected life of the options is based on historical data and is not necessarily indicative of exercise patterns that may occur. No other features of options grant were incorporated into the measurement of the fair value of the options.

Total number of options exercisable under ESPP is nil.

ABS-CBN Stock Purchase Plan and Executive Stock Purchase Plan (SPP). From January 22, 2018 to February 9, 2018, the Parent Company offered to eligible participants its SPP Program where employees may subscribe to the Parent Company's shares up to a maximum of 5% of total authorized shares.

Participants eligible in the SPP are non-managers, managers and up, board members and selected artists with at least one year of tenure. Non-managers may subscribe up to a maximum of 2,000 shares per participant while managers and artists may subscribe up to a maximum of shares



equivalent to 2.5 months of their monthly salary or income. Members of the BOD may subscribe up to 100,000 shares. The subscription price for the first 2,000 shares will be at a 15% discount on the closing price as at the offer date or 45-day weighted closing prices, whichever is lower. There will be no discount on the subscription price for the shares subscribed in excess of 2,000 shares. The subscription price will be paid in five years (see Note 17).

On February 28, 2018, the Company accepted the total SPP subscription from participants of 11,391,500 common shares. As of December 31, 2021 and 2020, remaining SPP subscription from participants is at 3,300,177 common shares and 4,333,717 common shares, respectively.

The primary terms of the grant are as follows:

Grant date	February 28, 2018
Number of options granted	11,391,500
Offer price per share	₽29.50
Option value per share	₽2.22

The fair value of equity-settled share options granted is estimated as at the date of grant using the Black-Scholes Option Model, taking into account the terms and conditions upon which the options were granted. The following table lists the inputs to the model used for the option grants:

Expected volatility	22.38%
Weighted average share price	₽29.50
Risk-free interest rate	4.71%
Expected life of option	5 years
Dividend yield	1.89%

The expected volatility reflects the assumption that the historical volatility is indicative of future trends, which likewise, may not necessarily be the actual outcome. The expected life of the options is based on historical data and is not necessarily indicative of exercise patterns that may occur. No other features of options grant were incorporated into the measurement of the fair value of the options.

As at December 31, 2021 and 2020, there are no exercisable shares under SPP.

The SPP does not have a dilutive effect because the average market price of the common shares during the period is less than the exercise price under the option.

Retained Earnings

Unappropriated retained earnings available for dividend distribution is adjusted to exclude the Parent Company's accumulated equity in net earnings of subsidiaries, associates and joint ventures amounting to ₱18,983 million and ₱18,835 million as at December 31, 2021 and 2020, respectively.

Further, the Parent Company's loan agreement with its creditors limits the declaration of dividends up to 50% of the net income after tax for the immediately preceding financial year. This limitation has been in effect since 2004 resulting in an accumulation of unappropriated retained earnings (see Note 18).

On February 28, 2019, the BOD approved the declaration of cash dividend of ₱0.55 per common share or an aggregate amount of ₱477 million to all common stockholders of record as at March 14, 2019, payable on or before March 26, 2019. On the same date, the BOD also approved the declaration and payment of ₱0.004 per share cash dividend or an aggregate amount of ₱4 million on



the Parent Company's preferred shares with a record date set for March 14, 2019 and payable on or before March 26, 2019.

On February 27, 2013, the Company's BOD approved the appropriation of retained earnings of \$\mathbb{P}16,200\$ million, including the specific projects and timeline. The appropriated retained earnings is set aside for capital expenditures particularly for the purchase of Parent Company's property and equipment needed for business operations and expansion over a period of five years. On May 27, 2021, the Company's BOD approved the release from appropriation, retained earnings of \$\mathbb{P}16,200\$ million set aside for capital expenditures.

Treasury Shares and PDRs Convertible to Common Shares

Details of treasury shares and PDRs convertible to common shares held by the Parent Company as at December 31, 2021 and 2020 are as follows:

		PDRs		
	Treasury	Convertible to		
	Shares C	ommon Shares	Total	Amount
Balance at beginning and				_
end of year	21,322,561	27,828,645	49,151,206	₽1,638,719

PDRs convertible to common shares represents ABS-CBN Holdings PDRs held by the Parent Company, which are convertible into ABS-CBN shares. Each PDR grants the holders, upon payment of the exercise price and subject to certain other conditions, the delivery of one ABS-CBN share or the sale of and delivery of the proceeds of such sale of one ABS-CBN share. The ABS-CBN shares are still subject to ownership restrictions on shares of corporations engaged in mass media and ABS-CBN may reject the transfer of shares to persons other than Philippine nationals. The PDRs were listed in the PSE on October 7, 1999 and may be exercised at any time from said date. Any cash dividends or other cash distributions in respect of the underlying ABS-CBN shares shall be applied by ABS-CBN Holdings, issuer of PDRs, towards payment of operating expenses and any amounts remaining shall be distributed pro-rata among outstanding PDR holders.

23. Related Party Transactions

Parties are considered to be related if one party has the ability, directly or indirectly, to control the other party or exercise significant influence over the other party in making financial and operating decisions. Parties are also considered to be related if they are subject to common control.

The Company's BOD has the overall responsibility in ensuring that transactions with related parties are handled in a sound and prudent manner, with integrity and in compliance with applicable laws and regulations. The BOD approves material related party transactions prior to entering into said transactions should it be determined that all related party transactions within the 12-month period meet the aggregate threshold for material related party transactions which is 10% of the Company's total assets based on its latest audited financial statements. Related party transactions that involves exclusive contracts regardless of amounts or provided by a related party servicing 30% or more of its business with the Company shall be reviewed and approved by a board-level Risk Management Committee.



Transactions with Related Parties

In addition to the related party transactions discussed in Note 4, significant transactions of the Company with its associates, joint ventures and related parties are presented below:

		Year	s Ended Decembe	er 31
	Nature	2021	2020	2019
Associate and Joint Venture				
Revenue of Parent Company and subsidiaries from other related parties	Rent and utilities, print revenue and other services	₽–	₽12,252	₽14,508
Expenses and charges paid for by the Parent Company which are reimbursed by A CJ O and Amcara	Rent and utilities	_	1,175	17,977
Airtime revenue from A CJ O	Airtime fees	_	16	32,504
Entities under Common Control				
Expenses paid by the Company to Goldlink Securities and Investigative Services, Inc. (Goldlink) and other related parties	Service fees and utilities expenses	81,678	101,578	127,914
Expenses and charges paid for by the Parent Company which are reimbursed by the concerned related parties	Rent and utilities	13,260	10,788	10,780
Revenue of subsidiaries from other related parties	Service fees	10,310	2,715	32,549

The related receivables from related parties, presented under "Trade and other receivables" account and payables to related parties, presented under "Trade and other payables" account in the consolidated statements of financial position, are as follows:

	Relationship*	Terms	Conditions	2021	2020
Due from (see Note 7)					_
Iloilo-Negros Air Express Company (INAEC)	Affiliate under common control	30 days upon receipt of billings; noninterest-bearing	Unsecured, no impairment	₽103,004	₽97,531
ALA Sports	Joint Venture	30 days upon receipt of billings; noninterest-bearing	Unsecured, with impairment of ₱1.6 million in 2021	80,128	80,745
ABS-CBN Lingkod Kapamilya**	Corporate social responsibility sector of ABS-CBN	30 days upon receipt of billings; noninterest-bearing	Unsecured, no impairment	23,491	29,417
A CJ O	Joint Venture	30 days upon receipt of billings; noninterest-bearing	Unsecured, with impairment of \$\text{P0.2 million in} 2021\$	12,986	3,453
Star Cinema	Associate	30 days upon receipt of billings; noninterest-bearing	Unsecured, no impairment	8,343	8,343
First Philippine Holdings Corporation (FPHC)	Affiliate	30 days upon receipt of billings; noninterest-bearing	Unsecured, no impairment	3,964	3,886
Knowledge Channel Foundation, Inc.	Affiliate under common control	30 days upon receipt of billings; noninterest-bearing	Unsecured, no impairment	2,929	2,929
Goldlink (Forward)	Affiliate under common control	30 days upon receipt of billings; noninterest-bearing	Unsecured, no impairment	2,897	_



	Relationship*	Terms	Conditions	2021	2020
Rockwell Land Corporation (Rockwell Land)	Affiliate under common control	30 days upon receipt of billings; noninterest-bearing	Unsecured, no impairment	₽1,870	₽16
First Gas Power Corp.	Affiliate under common control	30 days upon receipt of billings; noninterest-bearing	Unsecured, no impairment	1,540	1,540
Daum Kakao	Joint venture	30 days upon receipt of billings; noninterest-bearing	Unsecured, with impairment of \$\text{P0.3 million in} 2021\$	1,315	1,315
Lopez, Inc.	Parent	30 days upon receipt of billings; noninterest-bearing	Unsecured, no impairment	716	472
ABS-CBN Holdings Corporation	Stockholder	30 days upon receipt of billings; noninterest-bearing	Unsecured, no impairment	315	6,380
Others	Affiliates under common control	30 days upon receipt; noninterest-bearing	Unsecured, no impairment	2,822	97,183
Total				₽246,320	₽333,210

^{*}Affiliate pertains to various entities under common control of Lopez, Inc., ultimate parent company

^{**} The Company has common officers and directors with ABS-CBN Lingkod Kapamilya.

	Relationship*	Terms	Conditions	2021	2020
Due to (see Note 17)					
Beyond Cable Holdings,	Affiliate	30 days upon receipt of	Unsecured	₽16,690	₽16,690
Inc.		billings; noninterest-bearing			
Lopez Holdings	Affiliate	30 days upon receipt of	Unsecured	12,786	12,786
		billings; noninterest-bearing			
Others	Affiliates	30 days upon receipt of	Unsecured	5,220	3,704
		billings; noninterest-bearing			
Total				₽34,696	₽33,180

^{*}Affiliate pertains to various entities under common control of Lopez, Inc., ultimate parent company

- a. The Parent Company owns the program rights being aired in UHF Channel 23 of Amcara. Prior to the issuance of cease and desist order of NTC, the Parent Company had an existing blocktime agreement with Amcara for its provincial operations.
- b. Advances to employees and talents amounted to ₱647 million and ₱1,076 million as at December 31, 2021 and 2020, respectively (see Note 7).
- c. The Parent Company has advances to ALA Sports amounting to ₱80 million and ₱81 million as at December 31, 2021 and 2020, respectively.
- d. Other transactions with related parties include cash advances for working capital requirements.

The Company's Board of Directors reviews and approves those material transactions with related parties which are 10% or higher than the Company's total assets, ensuring that these transactions are in the best interest of the Corporation, after considering all the relevant facts and circumstances available.

Terms and Conditions of Transactions with Related Parties

Except for transactions identified in the previous section as interest-bearing, outstanding balances as at financial reporting date are generally unsecured, interest-free and settlement occurs in cash, and are collectible or payable on demand. In 2021, the Company recognized provision for ECL relating to amounts owed by related parties amounting to ₱2 million. For the years ended December 31, 2020 and 2019, the Company did not record any provision for ECL relating to amounts owed by related parties. This assessment is undertaken each financial year by examining the financial position of the related party and the market in which the related party operates.



Compensation of Key Management Personnel of the Company

Years Ended December 31 2021 2020 2019 Compensation (see Notes 25, 26 ₽991,597 ₱1,062,401 ₱1,468,394 and 27) Pension benefits (see Note 30) 46,145 42,407 75,289 36,740 Termination benefits 201,495 63,077 95,052 Vacation leaves and sick leaves 29,665 113,322 ₽1,265,164 ₱1,240,338 ₱1,720,082

24. Revenues

Set out below is the disaggregation of the Company's revenues:

	Years Ended December 31			
	2021	2020	2019	
Subscription revenue	₽10,485,651	₽12,546,837	₽13,698,311	
Advertising revenue	5,292,997	7,060,993	22,942,377	
Income from film exhibition	71,066	123,191	1,402,693	
Royalty income	58,707	82,748	358,329	
Service fee revenue	36,001	27,382	39,698	
Sponsorship revenue	23,721	87,905	436,637	
Installation service revenue	3,324	152,078	101,296	
Sale of goods	2,984	406,171	2,692,424	
Admission revenue / ticket sales	383	16,891	162,737	
Ancillary rights and other revenues	1,432,983	755,451	790,925	
Total revenue from contracts with				
customers	17,407,817	21,259,647	42,625,427	
Channel lease and other rental				
income	417,387	160,110	209,415	
Total revenues	₽17,825,204	₽21,419,757	₽42,834,842	

25. Production Costs

	Years Ended December 31		
	2021	2020	2019
Personnel expenses and talent fees			
(see Notes 23 and 30)	₽3,005,110	₽5,337,013	₽6,677,671
Facilities-related expenses			
(see Notes 23 and 32)	889,107	1,723,868	1,956,882
Amortization of program rights			
(see Note 12)	786,422	1,024,425	1,088,968
Depreciation and amortization			
(see Note 10)	694,998	780,092	1,024,410
Travel and transportation	282,064	371,434	987,308
Set requirements	221,689	354,831	358,851

(Forward)



	Years Ended December 31		
	2021	2020	2019
Catering and food expenses	₽116,847	₽116,893	₽230,288
License and royalty	33,458	59,741	469,977
Other program expenses			
(see Note 23)	1,122,947	542,529	341,443
	₽7,152,642	₽10,310,826	₽13,135,798

Personnel expenses include talent fees, salaries and other employee benefits.

Other program expenses consist of production expenses including, but not limited to, prizes and other expenses related to the promotional activities of various projects during the year.

The Company incurred expenses of ₱377.0 million in 2021and ₱571.8 million in 2020 relating to ongoing efforts to mitigate risks of COVID-19 to production personnel and financial assistance, which are recorded in various line items in production costs.

26. Cost of Sales and Services

Cost of services consists of the following:

	Years Ended December 31		
_	2021	2020	2019
Facilities-related expenses			
(see Notes 23 and 32)	₽2,406,094	₽2,820,643	₽3,373,365
Depreciation and amortization			
(see Note 10)	2,043,450	1,911,461	1,787,828
Personnel expenses (see Notes 23 and 30)	1,458,953	1,570,718	1,791,139
Programming costs	673,848	1,112,711	1,735,839
Bandwidth costs	650,423	818,951	722,975
Amortization of program rights			
(see Note 12)	101,829	156,814	195,342
Taxes and licenses	73,776	70,078	88,265
Stationery and office supplies	64,118	57,144	94,969
Amortization of other intangible assets			
(see Note 12)	45,883	94,546	98,248
Transportation and travel	45,397	60,817	265,527
License fees and royalties	34,908	29,961	46,753
Set requirements	11,660	6,722	16,066
Inventory costs (see Note 8)	5,428	57,120	173,589
Freight and delivery	4,106	9,093	66,013
Catering and food expenses	3,761	4,866	30,421
Amortization of deferred charges	19	19	1,383
Installation costs	_	78	439
Others (see Note 23)	266,645	354,833	522,765
	₽7,890,298	₽9,136,575	₽11,010,926

Personnel expenses include salaries, bonuses, retirement and separation pay and other employee benefits.

Amortization of movie in-process and filmed entertainment are recorded as part of "Cost of services" under each applicable expense account.



Cost of sales consists of the following:

	Years Ended December 31		
	2021	2020	2019
Inventory costs (see Note 8)	₽17,884	₽276,684	₽2,119,203
Others	22,662 8,0	8,023	17,477
	₽40,546	₽284,707	₽2,136,680

Personnel expenses include salaries, bonuses, retirement and separation pay and other employee benefits.

27. General and Administrative Expenses

	Years Ended December 31		
	2021	2020	2019
Personnel expenses (see Notes 22, 23			
and 30)	₽3,439,490	₽5,863,918	₽6,371,136
Depreciation and amortization			
(see Notes 10 and 11)	687,006	900,215	905,706
Contracted services	703,040	1,171,668	890,342
Facilities-related expenses			
(see Notes 23 and 32)	514,528	923,056	1,125,417
Taxes and licenses	448,948	563,100	553,561
Research and survey	336,626	211,809	426,419
Transportation and travel	229,754	432,349	658,532
Provision for impairment losses (see			
Notes 10, 12, 14)	118,309	699,692	3,331,266
Provision for ECL (see Note 7)	159,400	1,411,037	599,976
Advertising and promotion (see Note 9)	133,190	146,621	532,812
Inventory losses (see Note 8)	83,132	605,602	56,951
Amortization of other intangible assets			
(see Note 12)	66,579	64,712	68,621
Entertainment, amusement and recreation	23,063	94,252	108,414
Donations and contributions	12,146	111,823	202,627
Others	495,316	615,914	282,029
	₽7,450,527	₽13,815,768	₽16,113,809

Personnel expenses include salaries, bonuses, retirement and separation pay and other employee benefits.

Others consist mainly of amortization of other deferred charges, catering and food expenses, stationery and office supplies, noncapitalized fixed assets, and dues, subscription and periodicals.

The Company incurred expenses of ₱54.6 million in 2021 and ₱257.3 million in 2020 relating to projects for COVID-19 prevention and "Pantawid Pag-ibig".



28. Other Income and Expenses

Finance Costs

	Years Ended December 31		
	2021	2020	2019
Interest expense (see Notes 18, 20			
and 32)	₽1,149,831	₽1,180,429	₽1,423,504
Amortization of debt issue costs			
(see Note 18)	17,874	20,831	25,740
Loss on early redemption of term loan			
and bonds payable (see Note 18)	_	_	80,788
Bank service charges	10,390	12,674	17,390
	₽1,178,095	₽1,213,934	₽1,547,422

The following are the sources of the Company's interest expense:

	Years Ended December 31		
	2021	2020	2019
Long-term debt (see Note 18)	₽1,101,591	₽1,097,029	₽1,224,850
Lease liabilities (see Note 32)	37,717	66,039	70,432
Convertible note (see Note 20)	10,523	17,361	17,088
Bonds payable (see Note 18)	_	_	111,134
	₽1,149,831	₽1,180,429	₽1,423,504

Other Income

	Years Ended December 31		
	2021	2020	2019
Gain (loss) on sale of property and			
equipment (see Note 10)	₽ 184,484	(₱279,519)	₽27,870
Leasing operations (see Note 32)	115,711	118,163	166,851
Dividend income	7,245	7,862	9,183
Others - net	264,850	246,331	326,565
	₽572,290	₽92,837	₽530,469

Others mainly consist of income from installation services, unclaimed deposits, service fees and other miscellaneous income.

29. Income Tax and Registration with the Philippine Economic Zone Authority (PEZA)

The components of consolidated net deferred tax assets and liabilities of the Company are as follows:

	2021	2020
Deferred tax assets - net:		
Allowance for ECL	₽396,307	₽ 687,234
Accrued pension obligation and other		
employee benefits	270,295	616,345
Excess of the purchase price over the fair value		
of net assets acquired	(268,423)	(258,795)

(Forward)



	2021	2020
NOLCO	₽217,435	₽262,851
Accrued expenses	173,678	77,366
Lease liabilities	114,018	95,012
Contract liabilities	90,360	114,313
MCIT	20,393	30,861
Allowance for inventory obsolescence	19,402	21,635
Customers' deposits	18,780	25,277
Net unrealized foreign exchange loss	3,218	31,825
Allowance for impairment loss on property		
and equipment	2,684	2,780
Unearned revenue	912	3,993
Others	38,891	4,355
	₽1,097,950	₽1,715,052
Deferred tax liabilities -		
Capitalized interest, duties, and taxes	₽ 177,459	₽ 221,498
Imputed discount	70,447	84,536
Right-of-use asset - net	1,856	47,605
	₽249,762	₽353,639

The details of the deductible temporary differences, NOLCO and MCIT of the Parent Company and certain subsidiaries for which no deferred tax assets were recognized are as follows:

	2021	2020
NOLCO	₽16,579,004	₽14,641,705
Allowance for ECL	11,807,830	10,887,970
Accrued pension obligation and others	5,665,268	5,191,740
Contract liabilities	2,619,702	203,922
Allowance for impairment loss	1,496,258	68,839
Allowance for decline in value of inventories	733,407	778,232
Unearned revenue	460,483	477,750
MCIT	46,318	222,477
Lease liabilities	65,853	61,815
Allowance for impairment loss on property and		
equipment	53,873	92,444

Management believes that it is not probable that taxable income will be available against which these temporary differences, NOLCO and MCIT will be utilized.

NOLCO amounting to ₱593 million and ₱201 million have expired in 2021 and 2020, respectively. NOLCO amounting to ₱128 million and ₱91 million were claimed as deduction against taxable income in 2021 and 2020, respectively.

MCIT amounting to ₱175 million have expired and were written off in 2021. MCIT amounting to ₱49 million were claimed as deduction against regular corporate income tax in 2020.



MCIT amounting to ₱67 million can be claimed as tax credit against future RCIT as follows:

Year Paid	Expiry Dates	Amount
2019	December 31, 2022	₽21,653
2020	December 31, 2023	11,676
2021	December 31, 2024	33,382
		₽66,711

On September 30, 2020, the BIR issued Revenue Regulations No. 25-2020 implementing Section 4(bbbb) of "Bayanihan to Recover As One Act" which states that the NOLCO incurred for taxable years 2020 and 2021 can be carried over and claimed as a deduction from gross income for the next five (5) consecutive taxable years immediately following the year of such loss.

As of December 31, 2021, the Group has incurred NOLCO before taxable year 2021 which can be claimed as deduction from the regular taxable income for the next three (3) consecutive taxable years, as follows:

Year Incurred	Availment Period	Amount
2019	2020 to 2022	₽887,530
		₽887,530

As of December 31, 2021, the Group has incurred NOLCO in taxable year 2021 which can be claimed as deduction from the regular taxable income for the next five (5) consecutive taxable years pursuant to the Bayanihan to Recover As One Act, as follows:

Year Incurred	Availment Period	Amount
2020	2021 to 2025	₽12,866,900
2021	2022 to 2026	3,694,314

As at December 31, 2021 and 2020, deferred tax liability on undistributed earnings of ABS-CBN Global, holding company of the Parent Company's foreign subsidiaries, amounting to ₱1,023 million and ₱785 million, respectively, has not been recognized because the Parent Company has control over such earnings, which have been earmarked for expansion in the Company's foreign operations and are not expected to reverse in the foreseeable future.

The reconciliation of statutory tax rate to effective tax rates applied to income before income tax is as follows:

	Years Ended December 31		
	2021	2020	2019
Statutory tax rate	25%	30%	30%
Additions to (reduction in) income taxes			
resulting from the tax effects of:			
Interest income subjected to final tax	0	(2)	(48)
Nondeductible interest expense	(5)	(3)	(1)
Change in unrecognized deferred tax			
assets and change in tax rate	(28)	(25)	(637)
Effective tax rates	(8%)	-%	(656%)



The income tax on profits of overseas subsidiaries have been calculated at the rates of tax prevailing in the countries where such subsidiary operates, based on existing legislation, interpretations and practices in respect thereof.

CREATE bill

President Rodrigo Duterte signed into law on March 26, 2021 the Corporate Recovery and Tax Incentives for Enterprises ("CREATE") Act to attract more investments and maintain fiscal prudence and stability in the Philippines. Republic Act 11534 or the CREATE Act introduces reforms to the corporate income tax and incentives systems. It took effect 15 days after its complete publication in the Official Gazette or in a newspaper of general circulation or April 11, 2021.

The following were the key changes to the Philippine tax law pursuant to the CREATE Act which had an impact on the Company:

- Effective July 1, 2020, RCIT rate is reduced from 30% to 25% for domestic and resident foreign corporations.
- MCIT rate reduced from 2% to 1% of gross income effective July 1, 2020 to June 30, 2023.
- Imposition of improperly accumulated earnings tax was repealed.

As clarified by the Philippine Financial Reporting Standards Council in its Philippine Interpretations Committee Q&A No. 2020-07, the CREATE Act was not considered substantively enacted as of December 31, 2020 even though some of the provisions have retroactive effect to July 1, 2020. The passage of the CREATE Act into law on March 26, 2011 was considered as a non-adjusting subsequent event. Accordingly, current and deferred taxes as of and for the year ended December 31, 2020 was computed and measured using the applicable income tax rates as of December 31, 2020 (i.e., 30% RCIT, 2% MCIT) for financial reporting purposes.

Applying the provisions of the CREATE Act, the Company would have been subjected to lower minimum corporate income tax rate of 1% effective July 1, 2020.

- Based on the provisions of Revenue Regulations (RR) No. 05-2021 dated April 08, 2021 issued by the BIR, the prorated CIT rate of the Company for CY2020 is 27.5%. It resulted in lower provision for current income tax for the year ended December 31, 2020, and higher creditable withholding taxes as of December 31, 2020 by ₱3.5 million. The effect of CREATE was reflected in the Parent Company and respective subsidiaries' 2020 annual income tax return. However, for financial reporting purposes, the changes were recognized in the 2021 financial statements.
- There was no impact in the recognized provision for deferred tax for the year then ended December 31, 2020 since no deferred tax assets were recognized in excess of the recognized deferred tax liabilities during the year.

Registration with the PEZA

On July 14, 2009, the PEZA approved the application of Big Dipper for registration as an Ecozone Information Technology (IT) Enterprise to provide digital film archiving, digital central library, content licensing and transmission at the 3rd Floor, Eugenio Lopez, Jr. Communications Center, Eugenio Lopez Drive, Quezon City.

On January 28, 2016, the PEZA approved the application of ABS-CBN Studios, Inc. for registration as an IT Export Enterprise for IT-enabled film and television content production at Barangay Sto. Cristo and Kaybanban, San Jose del Monte City, Bulacan which is an IT park to be known as "Horizon IT Park".



On January 22, 2018, the PEZA approved the application of Rosetta Holdings Corporation for registration as an Ecozone Developer to establish, develop, administer, manage and operate the Horizon IT Park.

Registration with the Board of Investments

On April 8, 2015, the Board of Investments approved PII's project as a New Operator of Tourism Entertainment Complex – Educational Theme Park and was granted income tax holiday for four years beginning April 2015. Total income tax holiday incentives availed by PII amounted to ₱3 million for the year ended December 31, 2019.

30. Pension and Other Employee Benefits

Accrued pension obligation and other employee benefits consist of:

	2021	2020
Pension obligation	₽5,555,875	₽5,498,092
Other employee benefits	1,454,392	1,550,836
	₽7,010,267	₽7,048,928

These are presented in the consolidated statements of financial position as follows:

	2021	2020
Current (see Note 17)	₽159,306	₽89,973
Noncurrent	6,850,961	6,958,955
	₽ 7,010,267	₽7,048,928

a. Pension Plan

The Company's pension plans are composed of funded (Parent Company and Sky Cable) and unfunded (other subsidiaries), noncontributory and actuarially computed defined benefit pension plans, except for ABS-CBN International (contributory), covering substantially all of its employees. The benefits are based on years of service and compensation during the last year of employment. Actuarial valuation is performed every year-end and latest actuarial valuation report is as of December 31, 2021.

The following tables summarize the components of consolidated net pension expense recognized in the consolidated statements of income and accrued pension obligation recognized in the consolidated statements of financial position:

Net Pension Expense

Years	Ended	December	31
-------	-------	-----------------	----

	Tears Ended December 31		
	2021	2020	2019
Current service cost	₽455,118	₽520,257	₽570,511
Net interest cost	186,390	214,644	253,384
Past service cost	_	30,997	_
Net pension expense	₽641,508	₽765,898	₽823,895



Accrued Pension Obligation

	2021	2020
Present value of obligation	₽6,144,753	₽6,466,823
Fair value of plan assets	(588,878)	(968,731)
Accrued pension obligation	₽ 5,555,875	₽5,498,092

Consolidated changes in the present value of the defined benefit obligation are as follows:

	2021	2020
Defined benefit obligation at beginning of year	₽6,466,823	₽6,989,191
Current service cost	455,118	520,257
Interest cost	214,638	279,087
Actuarial losses (gains) arising from:		
Change in financial assumptions	(662,599)	676,393
Change in demographic assumptions		_
Experience adjustments	363,763	(402,985)
Benefits paid*	(692,990)	(1,614,484)
Past service cost	_	30,997
Net released obligation due to employee transfers	_	(11,633)
Defined benefit obligation at end of year**	₽ 6,144,753	₽6,466,823

^{*} includes benefits paid out of Company's operating fund amounting to P344 million and P773 million for 2021 and 2020, respectively

Changes in the fair value of plan assets of the Parent Company and Sky Cable are as follows:

	2021	2020
Fair value of plan assets at beginning of year	₽968,731	₽1,903,907
Interest income included in net interest cost	28,248	64,443
Benefits paid from retirement fund	(318,174)	(841,852)
Return on plan assets excluding amount included in		
net interest cost	(89,927)	(157,767)
Fair value of plan assets at end of year	₽588,878	₽968,731

Income tax effect of re-measurement gains and losses on defined benefit plan presented in OCI amounted to ₱93 million, (₱87 million) and (₱203 million) in 2021, 2020 and 2019 respectively.

The Parent Company and Sky Cable expects no contributions to be made to the retirement fund in 2022.

The major categories of the fair value of total plan assets are as follows:

	2021	2020
Investment in fixed/floating rate treasury note	₽146,237	₽223,644
Investment in government securities and bonds	11,189	22,605
Investment in stocks	428,677	717,780
Others	2,775	4,702
	₽588,878	₽968,731



^{**} includes benefit payable to retrenched employees amounting to P301 million as of December 31, 2020

The ranges of principal assumptions used in determining pension benefit obligations for the Company's plans are shown below:

	December 31	Ja	nuary 1
	2021	2021	2020
Discount rate	4.89%-5.18%	3.45%-4.05%	4.70%-5.39%
Future salary rate increases	3.0%-6.0%	4.0%-6.4%	4.0%-6.0%

ABS-CBN

The pension fund is actively managed by the retirement committee, composed of five members, four of whom are executive staff of the Parent Company and beneficiaries of the plan.

The retirement committee of the beneficial trust fund uses an investment approach with the objective of maximizing the long-term expected return of plan assets. The plan's investment portfolio seeks to achieve regular income, long-term capital growth and consistent performance over its own portfolio benchmark. In order to attain this objective, the Trustee's mandate is to invest in a diversified portfolio of fixed income and equities. The investment portfolio consists of investment in equity and fixed income securities of 99% and 1% as at December 31, 2021, respectively, and 88% and 12% as at December 31, 2020, respectively. The Parent Company did not contribute to the plan in 2021 and 2020.

On July 27, 2010, the retirement committee of the retirement fund approved the following:

- a. Acquisition of ABS-CBN securities to fully fund the retirement fund deficiency;
- b. Allow the acquisition of Lopez Holdings shares and shares of other listed companies;
- c. Migrate to an investment management account arrangement in lieu of a "Trusteed" arrangement with BDO; and
- d. Appoint an investment officer of the retirement plan.

The fair value of ABS-CBN's plan assets as at December 31, 2021 and 2020 are as follows:

	2021	2020
Fixed Income:		
Short-term	₽3,439	₽93,899
Equities:		
Investment in shares of stock and other		
securities of related parties	422,362	712,100
	₽425,801	₽805,999

Short-term Fixed Income. Short-term fixed income investment includes investments in short term UITF including money market funds and short-term funds in 2021 and 2020.

Equities. These pertain to investments in shares of stock and other securities of related parties and other companies listed in the PSE.

Investments in Shares of Stock and Other Securities of Related Parties. These pertain to investments in ABS-CBN PDRs and common shares and Lopez Holdings and Rockwell Land common shares.



December 31, 2021 Unrealized Cost Fair Value Gain (Loss)

Number of **Shares** ₽1,515,862 **(₽1,099,817)** ABS-CBN Holdings PDRs 34,903,160 ₽416,045 ABS-CBN Common 24,052 6,317 501,320 (17,735)35,404,480 ₽1,539,914 ₽422,362 (1,117,552)

	December 31, 2020			
	Number of			Unrealized
	Shares	Cost	Fair Value	Gain (Loss)
ABS-CBN Holdings PDRs	34,903,160	₽1,515,862	₽439,780	(₱1,076,082)
ABS-CBN Common	501,320	24,052	5,855	(18,197)
Lopez Holdings	65,996,580	227,173	245,507	18,334
Rockwell Land	13,609,433	27,433	20,958	(6,475)
	115,010,493	₽1,794,520	₽712,100	(₱1,082,420)

As at December 31, 2021 and 2020, the value of each ABS-CBN PDRs held by the retirement fund is at ₱11.92 and ₱12.60, respectively.

Total loss from investments in shares of stock and other securities of related parties amounted to ₱1,118 million and ₱1,082 million in 2021 and 2020, respectively.

Sky Cable and PCC

Sky Cable's retirement benefit fund is being maintained by trustee banks, BDO and Rizal Commercial Banking Corporation.

The fair value of Sky Cable's plan assets as at December 31, 2021 and 2020 are as follows:

	2021	2020
Short-term fixed income	₽2,775	₽6,516
Investment in medium and long-term fixed income:		
Government securities	142,799	127,931
Corporate bonds and debt securities	11,189	22,605
Unit investment trust fund	511	2,575
Investment in shares of stock of First Gen		
Corporation (First Gen)	_	1,080
Preferred shares	5,803	2,025
	₽163,077	₽162,732

Short-term Fixed Income. Short-term fixed income investment includes time deposit, special deposit account and special savings account with average interest rate of 3.3% as at December 31, 2021 and 2020.

Medium and Long-term Fixed Income. Investment in medium and long-term fixed income include Philippine peso-denominated bonds, such as government securities, corporate bonds, notes and debt securities.

Investment in Government Securities. Investment in government securities include treasury bills and fixed-term treasury notes bearing interest ranging from 1.82% to 6.25% and 2.45% to 6.25% as at December 31, 2021 and 2020, respectively. These securities are fully guaranteed by the government of the Republic of the Philippines. Total gain (loss) from investments in government securities amounted to (P1) million and P3 million for the years ended December 31, 2021 and 2020, respectively.



Investment in Corporate Bonds. These pertain to ₱11 million and ₱22 million unsecured bonds with terms ranging from 5 to 10 years as at December 31, 2021 and 2020, respectively. Yield to maturity rate ranges from 3.29% to 7.51% with gains (losses) of ₱90 thousand and ₱64 thousand in 2021 and 2020, respectively.

Investment in Debt Securities. This refers to a nil and \$\mathbb{P}\$1 million unsecured subordinated note with a term of 5 years and yield to maturity of nil and 6.7% as at December 31, 2021 and 2020, respectively.

Investments in Shares of Stock of First Gen. These refer to investments in preferred shares of First Gen which is listed in the PSE.

Total cost and fair value of investments in shares of stock of First Gen amounted to nil and ₱1 million as at December 31, 2021 and 2020. Total gain from these investments amounted to ₱80 thousand 2020.

Investments in Shares. These refer to investments in shares of stock other than those of the related parties.

b. Other Employee Benefits

Other employee benefits consist of accumulated employee sick and vacation leave entitlement.

Net Benefit Expense

	Years Ended December 31		
	2021	2020	2019
Current service cost	₽90,580	₽133,736	₽157,455
Interest cost	51,661	95,385	207,643
Net actuarial loss (gain)	(177,443)	(29,238)	119,870
Net benefit expense (income)	(P 35,202)	₽199,883	₽484,968

Consolidated changes in the present value of the defined benefit obligation are as follows:

	2021	2020
Defined benefit obligation at beginning of year	₽1,550,836	₽2,054,986
Current service cost	90,580	133,736
Interest cost	51,661	95,385
Actuarial gain	(177,443)	(29,238)
Benefits paid	(61,242)	(704,033)
Defined benefit obligation at end of year	₽1,454,392	₽1,550,836

The sensitivity analysis below has been determined based on reasonably possible changes of each significant assumption on the defined benefit obligation as at the end of the reporting period, assuming all other assumptions were held constant.



	2021	2020
	Increase (Decrease) in	Increase (Decrease) in
	Defined Benefit Obligation	Defined Benefit Obligation
Discount rate:		
Increase by 1%	(P 458,769)	(₽ 311,052)
Decrease by 1%	454,983	359,923
Future salary increases:		
Increase by 1%	₽ 479,275	₽370,784
Decrease by 1%	(502,840)	(326,484)

Shown below is the maturity analysis of the undiscounted benefit payments:

	December 31,	December 31,
Year	2021	2020
One year	839,088	641,755
More than one year but less than five years	1,916,645	1,833,988
More than five years but less than ten years	3,997,240	3,316,015
Beyond ten years	11,415,906	12,165,353

The average duration of the defined benefit obligation at the end of the period ranges from 13 to 22 years.

31. Noncurrent Assets Held for Sale

In 2021, the Company classified certain transmitter equipment and land under investment properties amounting to ₱37 million and ₱136 million, respectively, as noncurrent assets held for sale (see Notes 10 and 11). The sale is expected to be completed within a year from the reporting date. In February 2022, the Company sold its transmitter equipment for ₱99 million.

Noncurrent assets held for sale are included as part of "Content Production and Distribution" business segment until December 31, 2021 (see Note 5).

32. Commitments

Deal Memorandum with DirecTV

On June 1, 2005, the Parent Company and ABS-CBN International entered in to a 25-year Deal Memorandum (Memorandum) with DirecTV in which the Parent Company granted DirecTV the exclusive right via satellite, internet protocol technology and satellite master antenna television system or similar system, to display, exhibit, perform and distribute certain programs of the Parent Company that are listed in the Memorandum. ABS-CBN International may engage in any marketing plan mutually agreed by both parties. All costs under any mutually agreed marketing plans shall be shared equally between DirecTV and ABS-CBN International.

As provided in the Memorandum, all rights, title and interest in and to the content, discrete programs or channels not granted to DirecTV are expressly reserved by the Parent Company. All programming decisions with respect to the programs shall be in the Parent Company's commercially reasonable discretion, including the substitution or withdrawal of any scheduled programs, provided that the Parent Company agrees that the programs will consist substantially of the same content and genre provided for in the Memorandum.



The Memorandum also provides that subscription revenues, computed as the current and stand-alone retail price per month for a subscription to The Filipino Channel multiplied by the average number of subscribers, shall be divided equally between DirecTV and ABS-CBN International.

ABS-CBN International's subscription revenue earned from subscribers that have migrated to DirecTV amounted to ₱270 million, ₱386 million and ₱721 million in 2021, 2020 and 2019, respectively.

Partnership Agreements

In 2020 and 2021, the Company has continued partnerships with various reputable companies that will allow the Company to broaden the reach of its Free-to-Air content for a period of 2 to 5 years.

Purchase Commitments

Sky Cable has commitments with various program suppliers for a period of 1 to 5 years. Channel license fees are based on fixed and variable rates. Estimated fees for the next four years are as follows:

Year	Amount*
Within one year	₽280,924
After one year but not more than five years	58,371

^{*}Includes variable fees based on the number of active subscribers as at December 31, 2021.

Network Sharing Agreement

On May 28, 2013, ABS-CBN announced its network sharing agreement with Globe Telecom, Inc. (Globe). This partnership enables ABS-CBN to deliver ABS-CBN content and offer traditional telecommunication services on mobile devices. Through the network-sharing agreement, Globe will provide capacity and coverage on its existing cellular mobile telephony network to ABS-C on a nationwide basis. The parties may also share assets such as servers, towers, and switches. The network sharing agreement with Globe expired on November 30, 2018 and was no longer renewed.

Lease Commitments

As Lessor. The Parent Company has entered into commercial property leases on its building, consisting of the Parent Company's surplus office buildings. These non-cancelable leases have remaining non-cancelable lease terms of 3 to 5 years. All leases include a clause to enable upward revision of the rental charge on a predetermined rate.

Future minimum rental receivable under non-cancelable operating leases are as follows:

	2021	2020
Within one year	₽5,424	₽5,308
After one year but not more than five years	3,874	281
	₽9,298	₽5,589

As Lessee. The Parent Company and subsidiaries lease office facilities, space, equipment and IRU granted by various telecommunication companies. These lease agreements include extension and termination options. These options are negotiated by management to provide flexibility in managing the leased-asset portfolio and align with the Company's business needs. Management exercises significant judgement in determining whether these extension and termination options are reasonably certain to be exercised.



The following are the amounts recognized in the Company's consolidated statement of income in 2021 and 2020:

	2021	2020
Depreciation expense of right-of-use asset		_
(see Note 10)	₽215,156	₽237,472
Interest expense on lease liability (see Note 28)	37,717	66,039
Expenses relating to short-term leases (included under		
"Facilities-related expense" in cost of services)	66,190	86,880
Expenses relating to short-term leases (included under		
"Facilities-related expense" in general and		
administrative expenses)	16,138	74,775
Total amount recognized in the consolidated statement		_
of comprehensive income	₽335,201	₽465,166

The rollforward analysis of right-of-use (ROU) asset in 2021 and 2020 follows:

	2021	2020
Cost:		
Balance at beginning of year	₽ 2,445,768	₽1,879,309
Additions	17,520	1,296,641
Disposals	(58,041)	(702,813)
Translation adjustments	1,522	(27,369)
Balance at end of year	2,406,769	2,445,768
Accumulated Depreciation: Balance at beginning of year Additions Disposals Translation adjustments	643,217 215,156 (58,041) (27,749)	609,863 237,472 (211,692) 7,574
Balance at end of year	772,583	643,217
	₽1,634,186	₽1,802,551

The rollforward analysis of lease liability in 2021 and 2020 follows:

	2021	2020
Balance at beginning of year	₽946,322	₽1,083,366
Additions	10,177	688,377
Interest expense	37,717	66,039
Interest paid	(37,717)	(66,039)
Termination	(43,180)	(534,150)
Payments	(284,948)	(255,131)
Translation adjustments	5,028	(36,140)
Balance at end of year	633,399	946,322
Less current portion	172,727	310,088
	₽460,672	₽636,234

As a result of management's plan to reduce expenses and improve its financial results, the Company terminated various leases in order to preserve cash. As a result of the termination, the Company recognized losses recorded under other income (loss) amounting to \$\mathbb{P}97.8\$ million in 2020 (see Note 28).



33. Financial Risk Management Objectives and Policies

The Company's principal financial instruments comprise cash and cash equivalents, short-term investments, investments in equity securities and club shares and interest-bearing loans and borrowings. The main purpose of these financial instruments is to raise funds for the Company's operations. The Company has various other financial assets and liabilities such as trade receivables and trade payables, which arise directly from its operations.

It is, and has been throughout the year under review, the Company's policy that no trading in financial instruments shall be undertaken.

The main risks arising from the Company's financial instruments are cash flow interest rate risk, foreign currency risk, credit risk and liquidity risk. The BOD reviews and agrees on the policies for managing each of these risks and they are summarized below.

Cash Flow Interest Rate Risk

The Company's exposure to the risk for changes in market interest rates relates primarily to the Company's debt obligations with floating interest rates.

To manage this mix in a cost-efficient manner, it is the Company's policy to enter into interest rate swaps whenever the need arises. As at December 31, 2021 and 2020, there are no freestanding derivative contracts.

Interest on financial instruments classified as floating rate is repriced at intervals of three months. Interest on financial instruments classified as fixed rate is fixed until the maturity of the instrument. The other financial instruments of the Company that are not included in the above tables are noninterest-bearing and are therefore not subject to interest rate risk.

Foreign Currency Risk

It is the Company's policy to enter into cross currency swaps whenever the need arises to manage foreign currency risk and eliminate the variability of cash flows due to changes in the fair value of the foreign-currency denominated debt with maturity of more than one year.

As at December 31, 2021 and 2020, there are no freestanding derivative contracts and the Company's long-term loan obligations are generally in Philippine currency.

The Company, however, has transactional currency exposures. Such exposure arises when the transaction is denominated in currencies other than the functional currency of the operating unit or the counterparty.



The following tables show the Company's significant foreign currency-denominated financial assets and liabilities and their Philippine peso equivalents as at December 31, 2021 and 2020:

_							Orig	ginal Currency							
	USD	EUR	JPY	CAD	GBP	AUD	AED S	Swiss Franc (CHF)	Norway Kroner (NOK)	Denmark Kroner (DKK)	Sweden Kroner (SEK)	Saudi Arabia Riyal (SAR)	Taiwan Dollar (TWD)	Israeli New Shekel (ILS)	Peso Equivalent
December 31, 2021 Financial assets:															
Cash and cash equivalents Trade and other receivables	54,704 239,423	1,199 212	21,093 295	1,032 9,948	307 950	1,873 722	567 63	<u> </u>	270 90	_ _	75 110	2 83	36	58 3	3,011,810 12,719,753
	294,127	1,411	21,388	10,980	1,257	2,595	630		360		185	85	36	61	15,731,563
Financial liabilities: Trade and other payables Obligations for program rights	347,384 1,121	1,418 -	14,619 -	153	2,449 -	491 -	2,309 -	- -	53	- -	170 -	215	12 -	3 -	18,034,645 57,168
	348,505	1,418	14,619	153	2,449	491	2,309	_	53	_	170	215	12	3	18,091,813
Net foreign currency-denominated financial assets (liabilities)	(54,378)	(7)	6,769	10,827	(1,192)	2,104	(1,679)		307		15	(130)	24	58	(2,360,250)
December 31, 2020 Financial assets:															
Cash and cash equivalents	43,632	146	21,025	1,032	302	1,836	551	_	270	_	75	2	_	_	2,257,968
Trade and other receivables	15,590	37	_	9,845	729	335	56	_	38	_	1	_	24	_	1,199,274
	59,222	183	21,025	10,877	1,031	2,171	607	_	308	_	76	2	24	_	3,457,242
Financial liabilities:															
Trade and other payables	8,325	256	14,318	51	2,133	79	2,257	_	1	_	60	132	_	_	596,195
Obligations for program rights	351	-	-	_	-			_			-		_	_	16,835
N. C.	8,676	256	14,318	51	2,133	79	2,257		1		60	132			613,030
Net foreign currency-denominated financial assets (liabilities)	50,546	(73)	6,707	10,826	(1,102)	2,092	(1,650)	_	307	_	16	(130)	24	-	2,844,212



In translating the foreign currency-denominated monetary assets and liabilities into Philippine peso amounts, the Company used the following exchange rates:

Currency	2021	2020
USD	51.00	48.02
EUR	57.99	58.83
JPY	.44	0.46
CAD	40.35	37.47
GBP	69.02	64.86
AUD	37.04	36.53
AED	13.87	13.08
NOK	5.78	5.57
SEK	5.63	5.85
SAR	13.58	12.80
TWD	1.84	1.71
ILS	16.46	14.92

The following tables demonstrate the sensitivity of the Company's income before income tax to a reasonably possible change in foreign exchange rates, with all other variables held constant. There is no impact on the Company's equity other than those already affecting the net income.

	2	021	2020			
	Increase		Increase			
	(Decrease)		(Decrease)			
	in ₱ to Foreign	Effect on	in ₱ to Foreign	Effect on		
	Currency	Income Before	Currency	Income Before		
	Exchange Rate	Income Tax	Exchange Rate	Income Tax		
USD	0.8%	₽43,681	0.1%	₽3,108		
	-0.3%	(15,970)	-0.5%	(17,736)		
EUR	0.7%	959	0.8%	(33)		
	-0.8%	(1,126)	-0.4%	19		
JPY	0.6%	18	0.4%	13		
	-1.0%	(30)	-0.4%	(13)		
CAD	1.0%	4,500	0.5%	1,926		
	-0.4%	(1,898)	-0.8%	(3,065)		
GBP	1.1%	(812)	0.8%	(550)		
	-0.6%	426	-1.0%	682		
AUD	0.9%	776	1.4%	1,081		
	-0.8%	(682)	-1.1%	(868)		
AED	0.8%	(78)	0.1%	(29)		
	-0.3%	32	-0.6%	130		
NOK	1.1%	19	1.5%	25		
	-0.8%	(14)	-1.7%	(29)		
SEK	0.8%	1	1.3%	1		
	-1.1%	(1)	-0.7%	(1)		
SAR	0.8%	(15)	0.1%	(2)		
	-0.4%	6	-0.6%	10		
ILS	1.2%	11	0.6%	6		
	-0.4%	(4)	-0.5%	(4)		



The change in currency rate is based on the Company's best estimate of expected change considering historical trends and experiences. Positive change in currency rate reflects a weaker peso against foreign currency.

The Company computes for the percentages of changes in exchange rates for the foreign currency-denominated accounts by comparing the year-end closing rates or existing foreign currency exchange rates with the forward foreign currency exchange rates two months before and after financial reporting date. The Company assumes the trend for the six months period to be its exposure on foreign currency fluctuations.

Credit Risk

The Company is exposed to credit risk from its operational and financing activities. On the Company's credit risk arising from operating activities, the Company only extends credit with recognized and accredited third parties. The Company implements a pay before broadcast policy to new customers. In addition, receivable balances are monitored on an ongoing basis. Such determination takes into consideration the age of the receivable and the current solvency of the individual accounts.

The Company holds deposits in connection with its subscription contracts amounting to ₱273 million and ₱300 million as at December 31, 2021 and 2020, respectively (see Note 21). There is no requirement for collateral over the Company's other trade receivables since the Company trades only with recognized and accredited counterparties, thus, maximum exposure to credit risk is equal to the carrying value of the financial instruments.

With regard to the Company's financing activities, as a general rule, the Company transacts these activities with counterparties that have a long credit history in the market and outstanding relationship with the Company. The policy of the Company is to have the BOD accredit these banks and/or financial institutions before any of these financing activities take place.

With respect to credit risk arising from the financial assets of the Company, exposure to credit risk arises from default of the counterparty, with a maximum exposure equal to the carrying amount of these instruments.

Credit Risk Exposures. The table below shows the maximum exposure to on- and off-balance sheet credit risk exposures of the Company, without considering the effects of collateral, credit enhancements and other credit risk mitigation techniques as at December 31:

	2021	2020
Financial assets at amortized cost:		_
Cash and cash equivalents (excluding cash on hand)	₽2,488,075	₽6,325,254
Short-term investments	10,818	11,680
Trade and other receivables - net	5,151,725	5,563,130
Deposits	307,891	350,808
Financial asset at FVOCI	41,658	61,846
	₽8,000,167	₽12,312,718



Credit Quality per Class of Financial Asset. The credit quality of financial assets is being managed by the Company using internal credit ratings. The following tables show the credit quality by class of financial assets based on the Company's credit rating system as at December 31, 2021 and 2020:

			Decembe	er 31, 2021		
	Neither F					
	High	Moderate	Low	not Impaired	Impaired	Total
Financial assets at amortized cost:						
Cash and cash equivalents:						
Cash in banks	₽1,862,877	₽_	₽_	₽_	₽_	₽1,862,877
Cash equivalents	625,198	_	_	_	_	625,198
Short-term investments	10,818	_	_	_	_	10,818
Trade receivables:						
Airtime	917,148	292,082	24,759	1,414,681	153,298	2,801,968
Subscriptions	172,197	3,008	85,944	411,973	1,427,949	2,101,071
Others	18,373	· –	8,726	584,810	501,638	1,113,547
Nontrade receivables	196,922	105,117	85,919	585,798	476,904	1,450,660
Due from related parties	_	_	_	244,268	2,052	246,320
Deposits	307,891	_	_	_	_	307,891
Financial assets at FVOCI	41,658	-	-	_	_	41,658
	₽4,153,082	₽400,207	₽205,348	₽3,241,530	₽2,561,841	₽10,562,008

			Decembe	r 31, 2020		
	Neither I	Past Due nor Im	Past Due but			
	High	Moderate	Low	not Impaired	Impaired	Total
Financial assets at amortized cost:						
Cash and cash equivalents:						
Cash in banks	₽3,443,848	₽_	₽-	₽_	₽–	₽3,443,848
Cash equivalents	2,881,406	_	_	_	_	2,881,406
Short-term investments	11,680	_	_	_	_	11,680
Trade receivables:						
Airtime	408,312	129,063	23,891	2,124,279	159,123	2,844,668
Subscriptions	258,699	_	83,485	567,803	2,280,032	3,190,019
Others	113,045	_	28,104	293,053	558,722	992,924
Nontrade receivables	81,596	42,311	25,838	1,050,441	460,573	1,660,759
Due from related parties	_	_	_	333,210	_	333,210
Deposits	350,808	_	_	_	_	350,808
Financial assets at FVOCI	61,846	_	_	_	-	61,846
	₽7,611,240	₽171,374	₽161,318	₽4,368,786	₽3,458,450	₽15,771,168

The credit quality of the financial assets was determined as follows:

High Credit Quality

This includes deposits or placements to counterparties with good credit rating or bank standing. For receivables, this covers, as at financial reporting date, accounts of good paying customers, with good credit standing and with no history of account treatment for a defined period. This also includes claims from Elite subscribers, advance payers, airtime and channel lease with advance payment arrangements, related parties with offsetting arrangement and existing employees.

Moderate Credit Quality

For receivables, this covers accounts of standard paying customers, those whose payments are within the credit term, and new customers for which sufficient credit history has not been established. This also includes claims from Superior subscribers, airtime and channel lease and related parties without offsetting arrangement.



Low Credit Quality

For receivables, this covers accounts of slow paying customers and those whose payments are received upon demand at financial reporting date. This also includes claims from Special subscribers.

Trade Receivables

These represent amounts collectible from advertising agencies, advertisers or trade customers arising from the sale of airtime, subscription, services and/or goods in the ordinary course of business.

Airtime. This account refers to revenue generated from the sale of time or time block within the onair broadcast hours on television and radio.

Subscriptions. This account refers to revenue generated from regular subscriber's fees for either: (1) access to programs aired through DTH and cable television systems, or (2) direct sale of publications to subscribers.

Others. This account refers to other revenue generated from the sale of goods and services.

Set out below is the information about the credit risk exposure of the Company's trade using a provision matrix:

			December	31, 2021					
		Days Past	t Due						
	Current	<30 Days	30-60 days	61-90 days	Credit impaired	Total			
	(In Thousands)								
Expected credit loss	3-11%	16-24%	46-49%	100%	100%				
Estimated total gross carrying amount									
at default	₽2,148,798	₽569,152	₽114,222	₽82,117	₽3,102,297	₽6,016,586			
Expected credit loss	575,659	161,252	38,165	35,707	1,255,084	2,065,867			
	₽1,573,139	₽407,900	₽76,057	₽46,410	₽1,847,213	₽3,950,719			

		December 3	31, 2020				
	Days Past Due						
Current	<30 Days	30-60 days	61-90 days C	redit impaired	Total		
		(In Thous	ands)				
2-9%	10-37%	31-94%	50-100%	100%			
₽1,621,476	₱262,970	₽137,643	₽167,851	₱4,837,671	₽7,027,611		
198,215	38,177	27,634	42,543	2,312,163	2,618,732		
₽1,423,261	₽224,793	₽110,009	₽125,308	₽2,525,508	₽4,408,879		
	2-9% ₱1,621,476 198,215	Current <30 Days 2-9% 10-37% ₱1,621,476 ₱262,970 198,215 38,177	Days Past Due Current <30 Days 30-60 days 2-9% 10-37% 31-94% ₱1,621,476 ₱262,970 ₱137,643 198,215 38,177 27,634	Current <30 Days 30-60 days 61-90 days C (In Thousands) 2-9% 10-37% 31-94% 50-100% ₱1,621,476 ₱262,970 ₱137,643 ₱167,851 198,215 38,177 27,634 42,543	Days Past Due Current <30 Days 30-60 days 61-90 days Credit impaired (In Thousands) 2-9% 10-37% 31-94% 50-100% 100% ₱1,621,476 ₱262,970 ₱137,643 ₱167,851 ₱4,837,671 198,215 38,177 27,634 42,543 2,312,163		

Nontrade Receivables

These represent claims, arising from sources other than the sale of airtime, subscriptions, services and goods in the ordinary course of business, that are reasonably expected to be realized in cash.

The following tables show the aging analysis of past due but not impaired receivables per class that the Company held as at December 31, 2021 and 2020. A financial asset is past due when a counterparty has failed to make a payment when contractually due.



-		~ -		
Decem	her	31	. 21	12.1

	Neither Past	Past Due but n	Past Due but not Impaired			
	Due nor	Less than 30	30 Days			
	Impaired	days	and Over	Impaired	Allowance	Total
Trade receivables:		-				
Airtime	₽1,233,989	₽276,752	₽949,139	₽342,088	(\pm\342,088)	₽2,459,880
Subscriptions	261,150	31,526	380,444	1,427,951	(1,427,951)	673,120
Others	27,099	26,531	764,089	295,828	(295,828)	817,719
Nontrade receivables	385,583	16,992	554,163	493,922	(493,922)	956,738
Due from related parties	_	_	244,268	2,052	(2,052)	244,268
	₽1,907,821	₽351,801	₽2,892,103	₽2,561,841	(P 2,561,841)	₽5,151,725

			December	31, 2020		
	Neither Past	Past Due but no	ot Impaired			
	Due nor	Less than 30	30 Days			
	Impaired	days	and Over	Impaired	Allowance	Total
Trade receivables:						
Airtime	₽561,289	₽175,516	₽1,764,124	₽343,739	(P 343,739)	₽2,500,929
Subscriptions	342,184	5,881	921,762	1,920,192	(1,920,192)	1,269,827
Others	141,149	100,121	396,853	354,801	(354,801)	638,123
Nontrade receivables	145,572	113,134	562,335	839,718	(839,718)	821,041
Due from related parties	_	_	333,210	_		333,210
	₽1,190,194	₽394,652	₽3,978,284	₽3,458,450	(P 3,458,450)	₽5,563,130

Liquidity Risk

The Company seeks to manage its funds through cash planning on a weekly basis. This undertaking specifically considers the maturity of both the financial investments and financial assets and projected operational disbursements. As part of its liquidity risk management, the Company regularly evaluates its projected and actual cash flows. As a general rule, cash balance should not go below roughly two months of operational exigencies amidst occasional fluctuation of cash inflows.

It is the Company's objective to maintain a balance between continuity of funding and flexibility through the use of bank credit and investment facilities. As such, the Company continuously assesses conditions in the financial markets for opportunities to pursue fund raising activities such as the ₱6 billion bond issuance in 2014 and refinancing of loans from 2016 to 2019. Currently, the debt maturity profile of the Company ranges from 0.251.5 to 7 years. Also, the Company places funds in the money market only when there are surpluses from the Company's requirements. Placements are strictly made based on cash planning assumptions and as much as possible, covers only a short period of time. The Parent Company was not able to comply with certain provisions of the loan agreements as of December 31, 2020 which resulted in the current classification of its interest-bearing loans payable. As of December 31, 2021, the Parent Company has obtained consent and approval from the existing lenders to waive the provisions of the loan agreement requiring the financial covenants up to December 31, 2022. Discussions on how the Company addressed this and the related liquidity risk are in Notes 3 and 18. The tables below summarize the maturity profile of the Company's financial assets and liabilities based on contractual undiscounted payments.

		10,818 - - - 2,459,880 - - - 673,120 - - - 817,719 - - - 956,738 - - -						
	***	less than	less than	• .		Total		
Cash and cash equivalents	₽2,539,978	₽_	₽_	₽_	₽_	₽2,539,978		
Short-term investment	10,818	_	_	_	_	10,818		
Trade receivables:								
Airtime	2,459,880	_	_	_	_	2,459,880		
Subscription	673,120	_	_	_	_	673,120		
Others	817,719	_	_	_	_	817,719		
Nontrade receivables	956,738	_	_	_	_	956,738		
Due from related parties	244,268	_	_	_	_	244,268		
	7,702,521	-	-	-	-	7,702,521		



			December	31, 2020		
	Within One Year	1 year but less than 2 years	2 years but less than 3 years	3 years to 4 years	More than Four Years	Total
Trade and other payables*	9,970,499	_	_	_	_	9,970,499
Obligations for program rights	131,120	159,084	_	_	_	290,204
Lease liabilities	173,646	155,127	153,352	154,788	2,527	639,440
Interest-bearing loans and borrowings	1,021,972	686,606	1,922,399	6,876,966	9,858,989	20,366,932
Customers' deposits	2,189	61,154	z91,116	108,841	· · · -	263,300
-	11,299,426	1,061,971	2,166,867	7,140,595	9,861,516	31,530,375
Net	(P 3,596,905)	(¥1,061,971)	(P 2,166,867)	(P 7,140,595)	(P 9,861,516)	(P 23,827,854)

^{*}Excluding customers' deposits, accrued taxes and other payables to government agencies.

	December 31, 2020					
	Within	1 year but less than	2 years but less than	3 years to	More than	T-4-1
	One Year	2 years	3 years	4 years	Four Years	Total
Cash and cash equivalents	₽6,429,726	₽–	₽–	₽–	₽–	₽6,429,726
Short-term investment	11,680	_	_	_	_	11,680
Trade receivables:						
Airtime	2,500,929	_	_	_	_	2,500,929
Subscription	1,269,827	_	_	_	_	1,269,827
Others	638,123	_	_	_	_	638,123
Nontrade receivables	1,086,412	_	_	_	_	1,086,412
Due from related parties	67,839	_	_	_	_	67,839
	12,004,536	_	_	_	_	12,004,536
Trade and other payables*	9,229,925	_	_	_	_	9,229,925
Obligations for program rights	246,167	367,349	_	_	_	613,516
Lease liabilities	49,863	55,378	7,716	208,741	84,934	406,632
Interest-bearing loans and borrowings	18,536,669	863,131	475,374	1,825,825	2,635,834	24,336,833
Customers' deposits	_	2,189	61,154	91,116	108,841	263,300
	28,062,624	1,288,047	544,244	2,125,682	2,829,609	34,850,206
Net	(¥16,058,088)	(P 1,288,047)	(P 544,244)	(P 2,125,682)	(P 2,829,609)	(P 22,845,670)

^{*}Excluding customers' deposits, accrued taxes and other payables to government agencies.

Capital Management

The Company's capital structure pertains to the mix of long-term sources of funds. When the Company expands, it needs capital, and that capital can come from debt or equity.

The primary objective of the Company's capital management is to ensure that it maintains healthy capital ratios and strong credit ratings while viably supporting its business to maximize shareholder value. No changes were made in capital management objectives, policies or processes in 2021, 2020 and 2019.

The Company's approach focuses on efficiently allocating internally generated cash for operational requirements and investments to grow the existing business.

The Company has obtained consent and approval from the existing lenders to waive the provisions of the loan agreement requiring the financial covenants until December 31, 2022 (see Note 18).

2021 Financial Ratios	Required	1st Quarter	2nd Quarter	3rd Quarter	4th Quarter
Loan Agreement					
Debt to equity	Less than or equal to 2.50	2.68	3.01	3.18	3.35
Debt service coverage ratio	Greater than or equal to 1.20	(2.87)	(3.01)	(1.17)	1.85
_	-				
2020 Financial Ratios	Required	1st Quarter	2nd Quarter	3rd Quarter	4th Quarter
Loan Agreement					
Debt to equity	Less than or equal to 2.50	1.58	1.76	1.77	2.44
Debt service coverage ratio	Greater than or equal to 1.20	7.76	8.07	3.70	0.91



The following table shows the financial ratios that Sky Cable is required to maintain in accordance with the Fixed Rate Corporate Notes Facility Agreement for the loans:

Financial ratios	Required
Total liabilities to equity	Maintain at all times not exceeding 2:1
Debt service coverage ratio	Maintain at least 1.5 times

34. Financial Assets and Financial Liabilities

The following tables set forth the carrying amounts and estimated fair values of consolidated financial assets and liabilities recognized as at December 31, 2021 and 2020. There are no material unrecognized financial assets and liabilities as at December 31, 2021 and 2020.

		Dec	ember 31, 2021		
	Carrying				
	Amount	Fair Value	Level 1	Level 2	Level 3
Financial Assets					
Financial assets at amortized cost:					
Deposits (included under "Other noncurrent					
assets" account in the consolidated					
statements of financial position)	₽307,891	₽298,530	₽–	₽–	₽298,530
Financial assets at FVOCI	44.450	44 < 20		44 650	
	41,658	41,658		41,658	
	₽349,549	₽340,188	₽_	₽41,658	₽298,530
Financial Liabilities					
Other financial liabilities at amortized cost:					
Interest-bearing loans and borrowings	₽20,255,857	₽21,500,414	₽–	₽–	₽21,500,414
Obligations for program rights	283,851	290,204	_	290,204	_
Convertible note	172,693	192,753	_	_	192,753
Customers' deposits (included as part of					
"Other noncurrent liabilities")	272,580	241,735	_	_	241,735
	₽20,984,981	₽22,225,106	₽-	₽290,924	₽21,934,902
		Dec	cember 31, 2020		
	Carrying				
	Amount	Fair Value	Level 1	Level 2	Level 3
Financial Assets					
Financial assets at amortized cost:					
Deposits (included under "Other noncurrent					
assets" account in the consolidated			_	_	
statements of financial position)	₽350,808	₽341,447	₽_	₽_	₽341,447
Financial assets at FVOCI	61,846	61,846	25,317	13,325	23,204
	₽412,654	₽403,293	₽25,317	₽13,325	₽364,651
Financial Liabilities					
Other financial liabilities at amortized cost:			_	_	
Interest-bearing loans and borrowings	₽26,026,599	₽28,214,833	₽_	₽_	₱28,214,833
Obligations for program rights	744,906	780,334	_	780,334	250265
Convertible note	238,305	258,365	_	_	258,365
Customers' deposits (included as part of	277 202	246.420			246.420
"Other noncurrent liabilities")	377,283	346,438		- P700 22.1	346,438
	₽27,387,093	₽29,599,970	₽–	₽780,334	₱28,819,636



Fair Value of Financial Instruments

The following methods and assumptions were used to estimate the fair value of each class of financial instrument for which it is practicable to estimate such value:

Cash and Cash Equivalents, Short-term Investments, Trade and Other Receivables and Trade and Other Payables. Due to the short-term nature of transactions, the fair values of these instruments approximate the carrying amounts as at financial reporting date.

Deposits. Fair value of these instruments is computed by discounting future cash flows using the risk-free interest rates for similar type of instruments adjusted for credit risk.

Financial assets at FVOCI. The fair values of publicly-traded instruments were determined by reference to market bid quotes as at financial reporting date while fair value of golf club shares have been determined by reference to the price of most recent transaction at the end of reporting period. The fair values of the non-listed equity investments have been estimated using a discounted cashflow model. The valuation requires management to make certain assumptions about the model inputs, including forecast cash flows, the discount rate, credit risk and volatility. The probabilities of the various estimates within the range can be reasonably assessed and are used in management's estimate of fair value for these non-listed equity investments.

Interest-bearing Loans and Borrowings. Fair value was computed based on the following:

	Fair Value Assumptions
Term loans	Estimated fair value is based on the discounted value of future
	cash flows using the applicable risk-free rates for similar types
	of loans adjusted for credit risk. The interest rates used to
	discount the future cash flows have ranged from 1.0% to 4.8%
	in 2021 and 1.0% to 3.0% in 2020.

Obligations for Program Rights. Estimated fair value is based on the discounted value of future cash flows using the applicable risk-free rates for similar types of loans adjusted for credit risk.

Convertible Note. In 2021 and 2020, fair value was computed based on the discounted value of future cash flows using the applicable BVAL rate plus 1% credit spread, respectively.

Customers' Deposits. The fair values were calculated by discounting the expected future cash flows using the applicable BVAL rates ranging from 2.7% to 4.2% in 2021 and prevailing BVAL rates plus applicable credit spread ranging 0.99% to 3.95% in 2020.

There were no transfers between levels in the fair value hierarchy as at December 31, 2021 and 2020.

Offsetting of Financial Assets and Financial Liabilities

There is no offsetting of financial assets and financial liabilities as at December 31, 2021 and 2020.



35. EPS Computations

Basic EPS amounts are calculated by dividing the net income (loss) for the period attributable to common shareholders by the weighted average number of common shares outstanding (net of PDRs) during the period.

The following table presents information necessary to calculate EPS:

	Years Ended December 31			
	2021	2020	2019	
Net loss attributable to equity holders of the			_	
Parent Company	(P 5,638,992)	(₱13,456,161)	(₱1,624,858)	
Dividends on preferred shares	(4,000)	(4,000)	(4,000)	
(a) Net income (loss) attributable to common equity holders of the Parent				
Company	(₽ 5,642,992)	(₱13,460,161)	(₱1,628,858)	
(b) Weighted average number of shares outstanding:				
At beginning and end of year	822,972,436	822,972,436	822,972,436	
Basic/diluted EPS (a/b)	(P 6.857)	(₱16.356)	(₱1.979)	

The Company has no dilutive potential common shares outstanding, therefore basic EPS is the same as diluted EPS.

36. Note to Consolidated Statements of Cash Flows

	Years Ended December 31			
	2021	2020	2019	
Noncash investing activities:			_	
Acquisitions of program rights				
on account	₽-	₽161,038	₱428,104	
Additions to ROU	₽17,520	₽1,296,641	₽397,524	

Changes in liabilities arising from financing activities:

	January 1,		Noncash	December 31,
	2021	Net cash flows	changes	2021
Term loans	₽ 21,487,254	(₽1,261,535)	₽30,138	₽20,255,857
Lease liabilities	946,322	(284,948)	(27,975)	633,399
Interest payable (Note 17)	239,139	(1,116,002)	1,139,308	262,445
Dividends payable (Note 17)	44,481	_		44,481
Deposits for future subscription				
(Note 17)	1,360,416	_	_	1,360,416
Total liabilities from financing activities	₽24,077,612	(₽2,662,485)	₽1,141,471	₽22,556,821



	January 1, 2020	Net cash flows	Noncash changes	December 31, 2020
Term loans	₽26,026,599	(P 4,560,130)	₽20,785	₽21,487,254
Lease liabilities	1,083,366	(255,131)	118,087	946,322
Interest payable (Note 17)	281,622	(1,205,551)	1,163,068	239,139
Dividends payable (Note 17)	304,192	_	(259,711)	44,481
Deposits for future subscription				
(Note 17)	1,351,614	_	8,802	1,360,416
Total liabilities from financing activities	₽29,047,393	(P 6,020,812)	₽1,051,031	₽24,077,612

	January 1, 2019	Net cash flows	Noncash changes	December 31, 2019
	•			
Term loans	₽28,197,080	(₱2,212,020)	₽ 41,539	₽26,026,599
Obligations under finance leases	1,030,649	(364,129)	416,846	1,083,366
Interest payable (Note 17)	309,525	(1,454,269)	1,426,366	281,622
Dividends payable (Note 17)	286,024	(460,487)	478,655	304,192
Deposits for future subscription				
(Note 17)	1,287,014	_	64,600	1,351,614
Total liabilities from financing activities	₽31,110,292	(₱4,490,905)	₽2,428,006	₽29,047,393

Noncash changes include effect of accrual of dividends and interests, amortization of debt issue costs and the accretion of interest on finance leases.

37. Contingent Liabilities and Other Matters

- a. In relation to the consolidation of Sky Cable and Home Cable in 2004, a competitor television broadcasting company (complainant) filed a case before the NTC for unlawful merger and unlawful cross-ownership and common control and operations of telecommunications companies and cable companies with a prayer for cease and desist order. As at April 28, 2022, the hearing of this case is ongoing before the NTC. Management believes that the case filed by the complainant is without legal basis and would not have a material impact on the consolidated financial statements.
- b. The Company is also subject to periodic examinations by tax authorities and has other legal cases in the ordinary course of business, which are pending in courts or under protest. In consultation with its legal counsel, management believes that the outcome of these examinations and cases are not material to affect the Company's financial position and financial performance.

Disclosure of additional details beyond the present disclosures may seriously prejudice the Company's position. Thus, as allowed by PAS 37, *Provisions, Contingent Liabilities and Contingent Assets*, only general descriptions were provided.

38. Other Matters and Events After Reporting Period

COVID-19 Outbreak

The COVID-19 not only affected the health of people but also had severe effects to the economy and various businesses. The pandemic has affected the Company in terms of economic and social aspects and work from home set up brought about by the government-imposed lockdown and alert levels in the country.



Refer to Notes 1 and Note 3 for additional discussions of how management considered the impact of COVID-19 to certain financial statement accounts.

Events after Reporting Period

On January 20, 2022, the Board approved the sale of its treasury shares and PDRs held by ABS-CBN, to interested qualified institutional buyers. On January 21, 2022, a block sale of 21,322,561 ABS-CBN common shares and 11,507,379 PDRs was completed at a price of ₱15.23 for each common share and for each PDR. The purchaser for the common shares and PDRs was ABS-CBN's principal shareholder, Lopez, Inc. at a total purchase price of ₱500 million.





SyCip Gorres Velayo & Co. Tel: (632) 8891 0307 6760 Ayala Avenue 1226 Makati City Philippines

Fax: (632) 8819 0872 ey.com/ph

INDEPENDENT AUDITOR'S REPORT ON SUPPLEMENTARY SCHEDULES

The Board of Directors and Stockholders **ABS-CBN** Corporation **ABS-CBN Broadcast Center** Sgt. Esguerra Ave. corner Mother Ignacia Street Quezon City

We have audited in accordance with Philippine Standards on Auditing, the consolidated financial statements of ABS-CBN Corporation and its subsidiaries (the Company) as at December 31, 2021 and 2020 and for each of the three years in the period ended December 31, 2021, and have issued our report thereon dated April 28, 2022. Our audits were made for the purpose of forming an opinion on the basic consolidated financial statements taken as a whole. The schedules listed in the Index to the Supplementary Schedules are the responsibility of the Group's management. These schedules are presented for the purpose of complying with the Revised Securities Regulation Code Rule 68, and are not part of the basic consolidated financial statements. These schedules have been subjected to the auditing procedures applied in the audit of the basic consolidated financial statements and, in our opinion, fairly states, in all material respects, the information required to be set forth therein in relation to the basic consolidated financial statements taken as a whole.

SYCIP GORRES VELAYO & CO.

Dyle S. Barcia Diole S. Garcia

CPA Certificate No. 0097907

Tax Identification No. 201-960-347

BOA/PRC Reg. No. 0001, August 25, 2021, valid until April 15, 2024

SEC Partner Accreditation No. 1768-A (Group A)

September 3, 2019, valid until September 2, 2022

SEC Firm Accreditation No. 0001-SEC (Group A)

Valid to cover audit of 2021 to 2025 financial statements of SEC covered institutions BIR Accreditation No. 08-001998-102-2021, September 16, 2021, valid until September 15, 2024 PTR No. 8853496, January 3, 2022, Makati City

April 28, 2022



ABS-CBN CORPORATION AND SUBSIDIARIES

INDEX TO THE SUPPLEMENTARY SCHEDULES

Annex A: Reconciliation of Retained Earnings Available for Dividend Declaration

Annex B: Map Showing the Relationships Between and Among the Company and its Ultimate

Parent Company, Middle Parent, Subsidiaries or Co-subsidiaries, Associates, Wherever

Located or Registered

Annex C: Supplementary Schedules Required by Annex 68-J

Schedule	Contents
A	Financial Assets
В	Amounts Receivable from Directors, Officers, Employees, Related Parties, and Principal Stockholders (Other than Related parties)
С	Amounts Receivable from Related Parties which are Eliminated during the Consolidation of Financial Statements
D	Long-Term Debt
E	Indebtedness to Related Parties
F	Guarantees of Securities of Other Issuers
G	Capital Stock





SyCip Gorres Velayo & Co. Tel: (632) 8891 0307 6760 Ayala Avenue 1226 Makati City Philippines

Fax: (632) 8819 0872 ey.com/ph

INDEPENDENT AUDITOR'S REPORT ON COMPONENTS OF FINANCIAL SOUNDNESS INDICATORS

The Board of Directors and Stockholders **ABS-CBN** Corporation **ABS-CBN Broadcast Center** Sgt. Esguerra Ave. corner Mother Ignacia Street **Quezon City**

We have audited in accordance with Philippine Standards on Auditing, the consolidated financial statements of ABS-CBN Corporation and its subsidiaries (the Company) as at December 31, 2021 and 2020 and for each of the three years in the period ended December 31, 2021, and have issued our report thereon dated April 28, 2022. Our audits were made for the purpose of forming an opinion on the basic consolidated financial statements taken as a whole. The Supplementary Schedule on Financial Soundness Indicators, including their definitions, formulas, calculation, and their appropriateness or usefulness to the intended users, are the responsibility of the Company's management. These financial soundness indicators are not measures of operating performance defined by Philippine Financial Reporting Standards (PFRS) and may not be comparable to similarly titled measures presented by other companies. This schedule is presented for the purpose of complying with the Revised Securities Regulation Code Rule 68 issued by the Securities and Exchange Commission, and is not a required part of the basic consolidated financial statements prepared in accordance with PFRS. The components of these financial soundness indicators have been traced to the Company's consolidated financial statements as at December 31, 2021 and 2020 and for each of the three years in the period ended December 31, 2021 and no material exceptions were noted.

SYCIP GORRES VELAYO & CO.

Dide S. Barcia

CPA Certificate No. 0097907

Tax Identification No. 201-960-347

BOA/PRC Reg. No. 0001, August 25, 2021, valid until April 15, 2024

SEC Partner Accreditation No. 1768-A (Group A)

September 3, 2019, valid until September 2, 2022

SEC Firm Accreditation No. 0001-SEC (Group A)

Valid to cover audit of 2021 to 2025 financial statements of SEC covered institutions BIR Accreditation No. 08-001998-102-2021, September 16, 2021, valid until September 15, 2024 PTR No. 8853496, January 3, 2022, Makati City

April 28, 2022



ABS-CBN CORPORATION and SUBSIDIARIES Schedule A. Financial Assets December 31, 2021

Name of Issuing Entity and Description of Each Issue	Number of Shares or Principal Amount of Bonds and Notes		Shown in the nce Sheet	Quotatio	ed on Market ns at end of ng period	Income ro & accr	
Loans and Receivables :							
(Amounts in Thousands)							
Cash and Cash Equivalents							
Cash on hand and in banks		₽	1,914,780	₽	1,914,780	₽	7,916
Cash equivalents			625,198		625,198		490
Short-term investments			10,818		10,818		109
Subtotal			2,550,796		2,550,796		8,515
Trade and other receivables (excluding advances Airtime Subscriptions Others Advances to employees and talents Due from related parties (see Note 23) Others Allowance for doubtful accounts	, to заррнегзу		2,801,968 2,101,071 1,113,547 646,923 246,320 803,737 (2,561,841)		2,801,968 2,101,071 1,113,547 646,923 246,320 803,737 (2,561,841)		- - - - -
Subtotal			5,151,725		5,151,725		-
Deposits			360,015		360,015		-
Financial Assets at Fair Value through Other Con	nprehensive Income		41,658		41,658		-
Total	-	₽	8,104,194	₽	8,104,194	₽	8,515

ABS-CBN CORPORATION and SUBSIDIARIES

Schedule B. Amounts Receivable from Directors, Officers, Employees, Related Parties and Principal Stockholders (Other than Affiliates)

December 31, 2021

	Balance at		Dedu	ctions			
	beginning of		Amounts	Amounts			Balance at end
Name and Designation of debtor	period	Additions	collected	written off	Current	Not current	of period

NONE

Note: Receivables from officers and employees are within the ordinary course of business.

ABS-CBN CORPORATION and SUBSIDIARIES
Schedule C.1 Amounts Receivable from Related Parties which are eliminated during Consolidation of Financial Statements
December 31, 2021

			DE	DUCTIONS							
		Balance at				Amounts	Amounts			Ва	alance at end
Name and Designation of debtor	begii	nning of period		Additions		Collected	Written Off		Current		of Period
(Amounts in Thousands)											
ABS-CBN CORPORATION	₽	15,752,723	₽	6,616,297	₽	(7,131,465)	₱ -	₽	15,237,555	₽	15,237,555
ABS-CBN FILM PRODUCTIONS, INC.		459,858		237,499		(301,594)	-		395,763		395,763
ABS-CBN GLOBAL CARGO CORPORATION		35		(21)		-	-		14		14
ABS-CBN GLOBAL LTD.		2,354,929		2,793,963		(343,784)	-		4,805,108		4,805,108
ABS-CBN INTEGRATED AND STRATEGIC PROPERTY HOLDINGS. INC.		8,396		146,840		(135,376)	-		19,860		19,860
ABS-CBN SHARED SERVICE CENTER PTE. LTD ROHQ		340,785		1,326,125		(1,210,980)	-		455,930		455,930
ABS-CBN STUDIOS, INC.		42		49		-	-		91		91
ABS-CBN THEME PARKS AND RESORTS HOLDINGS, INC.		25,300		(1)		-	-		25,299		25,299
ABS-CBN THEMED EXPERIENCES, INC.		177		43		(43)	-		177		177
CINESCREEN, INC.		-		-		-	-		-		-
CREATIVE PROGRAMS, INC.		519,401		411,970		(383,148)	-		548,223		548,223
ICONNECT CONVERGENCE, INC.		231,191		282,545		(354,350)	-		159,386		159,386
SAPIENTIS HOLDINGS CORPORATION		260,591		(41,873)		-	-		218,718		218,718
SARIMANOK NEWS NETWORK, INC.		314,474		992,905		(820,316)	-		487,063		487,063
SKY CABLE CORPORATION		379,982		125,176		(331,600)	-		173,558		173,558
SKY VISION CORPORATION		97,080		-		-	-		97,080		97,080
THE BIG DIPPER DIGITAL CONTENT & DESIGN, INC.		3,642,981		599,524		(706,055)	-		3,536,450		3,536,450
TV FOOD CHEFS, INC.		5,881		2,646		(7,959)	-		568		568
	₽	24,393,826	₽	13,493,687	₽	(11,726,670)	₽ -	₽	26,160,843	₽	26,160,843

ABS-CBN CORPORATION and SUBSIDIARIES
Schedule C.2 Amounts Payable from Related Parties which are eliminated during Consolidation of Financial Statements
December 31, 2021

			DEDUCTION	ONS						
	Bala	nce at beginning			Amounts				Ва	alance at end
Name and Designation of creditor		of period	Additions	Amounts Paid	Written Off		Current	Non Current		of Period
(Amounts in Thousands)										
ABS STUDIOS, INC.	₽	(1,073,908)	(11,153)	₱ 1,418	₽ .	₽	(1,083,643) 🧚	-	₽	(1,083,643)
ABS-CBN CENTER FOR COMMUNICATION ARTS, INC		(8,793)	-	-	-		(8,793)	-		(8,793)
ABS-CBN CORPORATION		(6,552,719)	(25,811,030)	23,365,684	-		(8,998,065)	-		(8,998,065)
ABS-CBN FILM PRODUCTIONS, INC.		(63,492)	(304,594)	298,848	-		(69,238)	-		(69,238)
ABS-CBN GLOBAL CARGO CORPORATION		(2,282)	(92)	-	-		(2,374)	-		(2,374)
ABS-CBN GLOBAL LTD.		(13,258)	(846,607)	647,727	-		(212,138)	-		(212,138)
ABS-CBN INTEGRATED AND STRATEGIC PROPERTY HOLDINGS. INC.		(17,947)	(173,827)	174,087	-		(17,687)	-		(17,687)
ABS-CBN SHARED SERVICE CENTER PTE. LTD ROHQ		(7,108)	(1,443,444)	1,447,791	-		(2,761)	-		(2,761)
ABS-CBN THEME PARKS AND RESORTS HOLDINGS, INC.		(1,343,843)	(76,572)	-	-		(1,420,415)	-		(1,420,415)
ABS-CBN THEMED EXPERIENCES, INC.		(325,538)	(3,280)	533	-		(328,285)	-		(328,285)
CAPTAN SERVICES		(41,506)	(3,685)	-	-		(45,191)	-		(45,191)
CINESCREEN, INC.		(54,840)	(122,361)	121,522	-		(55,679)	-		(55,679)
CREATIVE PROGRAMS, INC.		(622,520)	(715,114)	907,422	-		(430,212)	-		(430,212)
ICONNECT CONVERGENCE, INC.		(281,969)	(685,646)	853,712	-		(113,903)	-		(113,903)
PANAY MARINE, LTD.		(794,441)	(67,810)	-	-		(862,251)	-		(862,251)
PROFESSIONAL SERVICES FOR TELEVISION & RADIO, INC.		(5,016)	-	-	-		(5,016)	-		(5,016)
ROSETTA HOLDINGS CORPORATION		(1,980,364)	(32,689)	1,679	-		(2,011,374)	-		(2,011,374)
SAPIENTIS HOLDINGS CORPORATION		(5,866,033)	10,656	-	-		(5,855,377)	-		(5,855,377)
SARIMANOK NEWS NETWORK, INC.		(19,525)	(1,278,986)	1,277,801	-		(20,710)	-		(20,710)
SKY CABLE CORPORATION		(612,724)	(1,152,430)	1,280,821	-		(484,333)	-		(484,333)
SKY VISION CORPORATION		(62,882)	-	-	-		(62,882)	-		(62,882)
THE BIG DIPPER DIGITAL CONTENT & DESIGN, INC.		(227,479)	(383,364)	433,762	-		(177,081)	-		(177,081)
THE CHOSEN BUN, INC.		(40,314)	-	-	-		(40,314)	-		(40,314)
TV FOOD CHEFS, INC.		(3,476)	(4,594)	1,730	-		(6,340)	-		(6,340)
	₽	(20,021,977)	(33,106,622)	₱ 30,814,537	₽	₽	(22,314,062) ₱	ž <u>-</u>	₽	(22,314,062)

ABS-CBN CORPORATION and SUBSIDIARIES Schedule D. Intangible Assets - Other Assets December 31, 2021

							I	Deductions				
					Г				0	ther changes		
		Beginning		Additions		Charged to Cost	Cha	arged to other		additions		Ending
Description		balance		at cost		and Expenses	acco	unts (Disposal)	(0	deductions)		balance
(Amounts in Thousands)												
(Amounts in Thousands)	₽	4 720 250	₽		₽	•	₽		₽	14 720	₽	4 742 070
Goodwill	-	4,729,250	-	-	-	_		-	-	= 1,7 = 0	-	4,743,970
Program Rights		3,347,466		146,572		(888,251)		(409,203)		(80,019)		2,116,565
Movie In- Process and Filmed Entertainment		1,071,277		37,420		(117,475)		-		-		991,222
Story, Video and Publication and Record Master		115,958		-		(5,281)		-		-		110,677
Trademarks		1,111,784		-		-		-		-		1,111,784
Customer Relationships		506,399		-		(66,579)		-		-		439,820
Cable Channels - CPI		273,428		-		(40,602)		-		-		232,826
Production and Distribution Business - Middle East		3,217		-		-		-		(217)		3,000
Business Process Re-engineering		235,768		160,914		-		-		-		396,682
IP Block		37,804		-		-		-		-		37,804
Digital Platforms		3		-		-		-		-		3
Total	₽	11,432,354	₽	344,906	P	(1,118,188)	₽	(409,203)	₽	(65,516)	₽	10,184,353

ABS-CBN CORPORATION and SUBSIDIARIES Schedule E. Long-Term Debt December 31, 2021

Title of Issue and type of obligation	Amount o authorized inde	-	Amount shown und "Current portion of longing in related balance	g-term debt"	Amount shown under term debt" in related l	
(Amounts in Thousands)						
Sky Cable	₽	4,627,515	₽	62,845	₽	4,564,670
Parent Company		15,628,342		1,942,037		13,686,305
Term Loans : Loan Agreement		20,255,857		2,004,882		18,250,975
Total	₽	20,255,857	₽	2,004,882	₽	18,250,975

ABS-CBN CORPORATION and SUBSIDIARIES Schedule F. Indebtedness to Related Parties December 31, 2021

Name of Related Parties	Balance at beginning of period	Balance at end of period						
	NOT APPLICABLE							

ABS-CBN CORPORATION and SUBSIDIARIES Schedule G. Guarantees of Securities of Other Issuers December 31, 2021

4				
Name of issuing entity of securities guaranteed	Title of issue of each class	Total amount guaranteed and	Amount owned by person for	
by the company for which this statement is filed	of securities guaranteed	outstanding	which statement is filed	Nature of guarantee

NONE

ABS-CBN CORPORATION and SUBSIDIARIES Schedule H. Capital Stock December 31, 2021

Title of Issue	Number of shares authorized	Number of shares issued and outstanding as shown under related balance sheet caption	Number of shares reserved for options, warrants, conversion and other rights	held by related	Directors, officers and employees	Others
Common Shares -₱1.0 Par value	1,300,000,000	854,099,968		753,043,372	3,725,677	97,330,919
Preferred Shares - ₱0.2 Par value	1,000,000,000	1,000,000,000		987,130,246	1,830,550	11,039,204

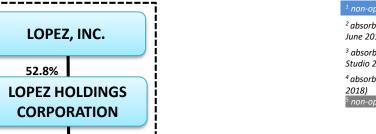
^{*} Net of Philippine depository receipts

ABS-CBN CORPORATION SUPPLEMENTARY SCHEDULE OF RETAINED EARNINGS AVAILABLE FOR DIVIDEND DECLARATION December 31, 2021

Amounts in Thousands

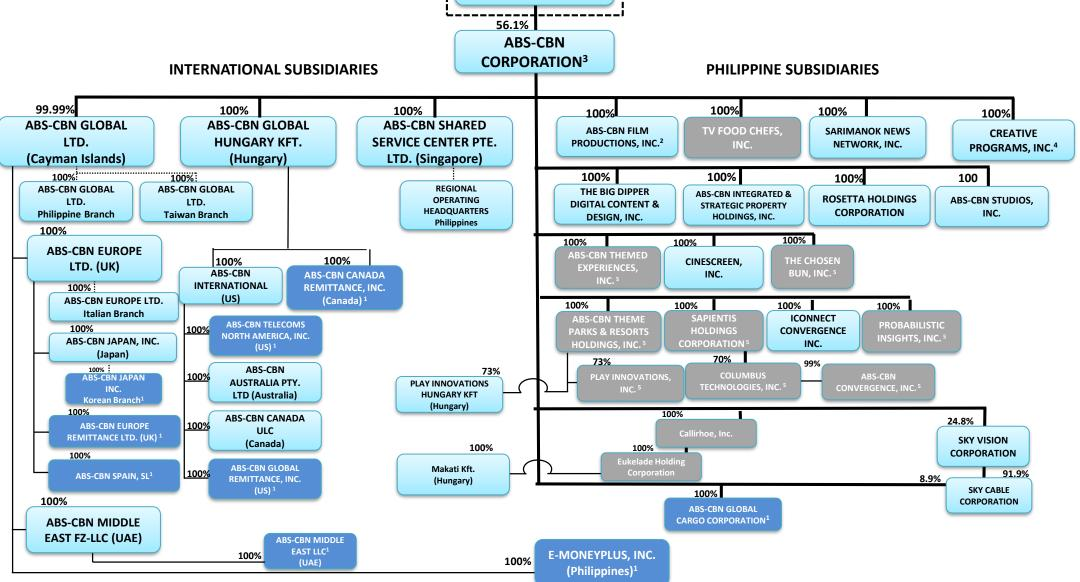
		2021
Unappropriated retained earnings, beginning	₽	(11,536,503)
Adjustment:		
Remeasurement loss on defined benefit plan from previous years		1,170,134
Deferred tax assets, beginning		-
Treasury shares		(1,638,719)
Retained earnings, beginning, as adjusted to amount available		
for dividend declaration, beginning		(12,005,088)
Add: Net loss actually realized during the year		(6,249,256)
Net income during the year closed to retained earnings		
Add (deduct):		
Unrealized foreign exchange gain - net of effects of cash and cash equivalents		682,352
Movement of recognized deferred tax assets for the year		-
Net loss actually realized during the year		(5,566,904)
less: dividend declared during the year		
Retained earnings available for dividend declaration, end	₽	(17,571,992)

ABS-CBN CORPORATION AND SUBSIDIARIES
III. MAP OF RELATIONSHIPS OF THE COMPANIES
WITHIN THE GROUP
December 31, 2021



- 2 absorbed Star Recording, Inc. and Star Songs, Inc. (merger dated 24 June 2014)
- ³ absorbed ABS-CBN Interactive, Inc., ABS-CBN Multi-media, Inc. and Studio 23, Inc. (merger dated 29 December 2015)
- ⁴ absorbed ABS-CBN Publishing, Inc. (merger dated 18 September 2018)

⁵ non-operational in 2020.



ABS-CBN CORPORATION and SUBSIDIARIES Financial Ratios December 31, 2021

RATIOS	Formula	In Php ('000s)	2021	In Php ('000s)	2020
Current Ratio	Current Assets	13,103,097	0.94	18,682,887	0.66
	Current Liabilities	14,009,513	0.94	28,399,335	0.66
Nat Dalat ta a sucito sucito	Interest-bearing loans and borrowings less Cash				
Net Debt-to-equity ratio	and Cash equivalent	17,715,879	1.46	15,057,528	0.88
	Total Stockholders' Equity	12,094,067		17,198,851	
Asset-to-equity ratio	Total Assets	52,563,788	4.35	58,926,177	3.43
	Total Stockholders' Equity	12,094,067	4.35	17,198,851	3.43
Interest rate coverage ratio	EBIT	(4,074,971)	(3.54)	(12,478,386)	(10.5
	Interest Expense	1,149,831	(3.34)	1,180,429	(10.5
Return on Equity	Net Income (Loss)	(5,670,383)	(46.9%)	(13,530,816)	(78.7
	Total Stockholders' Equity	12,094,067	(46.9%)	17,198,851	(78.7
Return on Asset	Net Income (Loss)	(5,670,383)	(10.8%)	(13,530,816)	(23.0
	Total Asset	52,563,788	(10.0%)	58,926,177	(23.0
Profitability ratios					
Gross Profit Margin	Gross Profit	2,741,718	15.4%	1,687,649	7.99
	Net Revenue	17,825,204	13.4/0	21,419,757	7.5
Net Income Margin	Net Income	(5,670,383)	(31.8%)	(13,530,816)	(63.2
	Net Revenue	17,825,204	(31.0/0)	21,419,757	(03.2



ABS-CBN CORPORATION

STATEMENT OF MANAGEMENT'S RESPONSIBILITY FOR FINANCIAL STATEMENTS

The management of **ABS-CBN Corporation** is responsible for the preparation and fair presentation of the financial statements including the schedules attached therein, for the years ended December 31, 2021 and 2020, in accordance with the prescribed financial reporting framework indicated therein, and for such internal control as management determines is necessary to enable the preparation of financial statements that are free from material misstatement, whether due to fraud or error.

In preparing the financial statements, management is responsible for assessing the Group's ability to continue as a going concern, disclosing, as applicable matters related to going concern and using the going concern basis of accounting unless management either intends to liquidate the Company or to cease operations, or has no realistic alternative but to do so.

The Board of Directors is responsible for overseeing the Company's financial reporting process.

The Board of Directors reviews and approves the financial statements including the schedules attached therein, and submits the same to the stockholders or members.

SyCip Gorres Velayo & Co., the independent auditor appointed by the stockholders, has audited the financial statements of the Company in accordance with the Philippine Standards on Auditing, and in its report to the stockholders or members, has expressed its opinion on the fairness of presentation upon completion of such audit.

Carlo L. Katigbak

President and Chief Executive Officer

Martin L. Lopez

Chairman of the Board

Ricardo B. Tan, Jr.

Group Chief Financial Officer

Signed this MAY of 3 2022; 2022

MAY 19 2022 IN QUEZON CITY

NAMES Martin L. Lopez Carlo L. Katigbak Ricardo B. Tan PASSPORT NO. P9450479A P5367822B P7898714B DATE OF EXPIRY 06 Nov 2028 27 Jul 2030 17 Oct 2031 PLACE OF ISSUE DFA, Manila DFA, Manila DFA, Manila

Page No.: K
Book No.: I
Series of: 2022.

ATHENA LOUISE F. ERANDIO
Commission No. 259
Notary Public for Quezon City
Until December 31, 2022
4/F, ELJ Communications Center
Eugenio Lopez Drive, Quezon City
Roll No. 64810
PTR No. 2508768D/01.17.2022/Quezon City

IBP No. 181773/01.05.2022/Quezon City
MCLE Compliance No. VII-0010151/Valid until April 14, 20:



ABS-CBN CORPORATION

STATEMENT OF MANAGEMENT'S RESPONSIBILITY FOR ANNUAL INCOME TAX RETURN

The Management of ABS-CBN Corporation is responsible for all information and representations contained in the Annual Income Tax Return for the year ended December 31, 2021. Management is likewise responsible for all information and representations contained in the financial statements accompanying the Annual Income Tax Return covering the same reporting period. Furthermore, the Management is responsible for all information and representations contained in all the other tax returns filed for the reporting period, including, but not limited, to the value added tax and/or percentage tax returns, withholding tax returns, documentary stamp tax returns, and any and all other tax returns.

In this regard, the Management affirms that the attached audited financial statements for the year ended December 31, 2021 and the accompanying Annual Income Tax Return are in accordance with the books and records of ABS-CBN Corporation, complete and correct in all material respects. Management likewise affirms that:

- (a) the Annual Income Tax Return has been prepared in accordance with the provisions of the National Internal Revenue Code, as amended, and pertinent tax regulations and other issuances of the Department of Finance and the Bureau of Internal Revenue;
- (b) any disparity of figures in the submitted reports arising from the preparation of financial statements pursuant to financial accounting standards and the preparation of the income tax return pursuant to tax accounting rules has been reported as reconciling items and maintained in the company's books and records in accordance with the requirements of Revenue Regulations No. 8-2007 and other relevant issuances;
- (c) the ABS-CBN Corporation has filed all applicable tax returns, reports and statements required to be filed under Philippine tax laws for the reporting period, and all taxes and other impositions shown thereon to be due and payable have been paid for the reporting period, except those contested in good faith.

Martin L. Lopez

Chairman of the Board

Carlo L. Katigbak

President and Chief Executive Officer

Ricardo B. Tan, Jr.

Group Chief Financial Officer

Signed this day of .2022

Mayof 13 2022 in QUEZON CITY SUBSCRBED AND SWORN to me before this , 2022. Affiants exhibiting to me their Passports, as follows:

NAMES Martin L. Lopez Carlo L. Katigbak Ricardo B. Tan Jr. PASSPORT NO. P9450479A P5367822B P7898714B

DATE OF EXPIRY 06 Nov 2028 27 Jul 2030 17 Oct 2031

PLACE OF ISSUE DFA, Manila DFA, Manila DFA, Manila

Doc. No. : 04 Page No .: 16 Book No.: I Series of: 2022

ATHENA LOUISE F. FRANDIO Commission No. 259 Notary Public for Quezon City Until December 31, 2022 4/F, ELJ Communications Center Eugenio Lopez Drive, Quezon City * Roll No. 64810 PTR No. 2508768D/01.17.2022/Quezon City

IBP No. 181773/01.05.2022/Quezon City MCLE Compliance No. VII-0010151/Valid until April 14, 2025

Gleana Priscila T. Garzon

From: eafs@bir.gov.ph

Sent: Monday, May 16, 2022 4:39 PM

To: Tax Accounting
Cc: Tax Accounting

Subject: Your BIR AFS eSubmission uploads were received

CAUTION: This email originated from outside of the organization. Do not click links or open attachments unless you recognize the sender and know the content is safe.

Hi ABS-CBN CORPORATION,

Valid files

- EAFS000406761OTHTY122021.pdf
- EAFS000406761ITRTY122021.pdf
- EAFS000406761AFSTY122021.pdf

Invalid file

None>

Transaction Code: AFS-0-3NPM4W102ZRSV3RPPQYXTS1N0B9HAD766

Submission Date/Time: May 16, 2022 04:39 PM

Company TIN: 000-406-761

Please be reminded that you accepted the terms and conditions for the use of this portal and expressly agree, warrant and certify that:

- The submitted forms, documents and attachments are complete, truthful and correct based on the personal knowledge and the same are from authentic records;
- The submission is without prejudice to the right of the BIR to require additional document, if any, for completion and verification purposes;
- The hard copies of the documents submitted through this facility shall be submitted when required by the BIR in the event of audit/investigation and/or for any other legal purpose.

This is a system-generated e-mail. Please do not reply.

DISCLAIMER

This email and its attachments may be confidential and are intended solely for the use of the individual or entity to whom it is addressed.

If you are not the intended recipient of this email and its attachments, you must take no action based upon them, nor must you disseminate, distribute or copy this e-mail. Please contact the sender immediately if you believe you

have received this email in error.

E-mail transmission cannot be guaranteed to be secure or error-free. The recipient should check this email and any attachments for the presence of viruses. The Bureau of Internal Revenue does not accept liability for any errors or omissions in the contents of this message which arise as a result of e-mail transmission.

COVER SHEET

for AUDITED FINANCIAL STATEMENTS

			SEC Registration Number																										
																										1	8	0	3
COMPANY NAME																													
A	В	S	-	C	В	N		C	O	R	P	O	R	A	T	I	O	N											
							l 																		l 				
				l			I						 												 				
PRI			_ OF		,		Stree	et / Ba		gay /	City ,		vn / P	rovir	ice)										l				
A	В	S	-	C	В	N	1	B	R	0	a	d	c	a	S	t	i	n	g		C	e	n	t	r	e	,		S
g	t	•		E	S	g	u	e	R	r	a		A	v	e	n	u	e		c	0	r	n	e	r		M	0	t
h	e	r		I	g	n	a	c	I	a		S	t	r	e	e	t	,		Q	u	e	Z	0	n		C	i	t
v																													
Form Type A P F S Department requiring to C R M I															repo	rt	Secondary License Type, If Applicable N A												
COMPANY INFORMATION																													
Company's Email Address										Company's Telephone Number									Mobile Number										
IR@abs-cbn.com										(632) 3415 - 2272									_										
	No. of Stockholders 5,975										Annual Meeting (Month / Day) June 25									Fiscal Year (Month / Day) December 31									
	<u> </u>				.,,,,,	<u>. </u>				J	<u> </u>		•	, uii	· 4.	,			J					.111)		, 1			j
										СО	NT	ACT	PE	RSO	N II	NFC	RM	ATI	ON										
_	_			_		_	1	The d	esign	ated	cont	act pe	erson	MU	<u>ST</u> be	e an (Offic	er of	the C	Corpc	ratio	n					_		
Name of Contact Person									Ī	Email Address									Telephone Number/s Mobile Number										
Ricardo B. Tan										Rick_Tan@abs-cbn.com									(632) 3415 - 2272										
											ON	TAC	T P	ERS	ON	's A	DDI	RES	S										
ABS-CBN Broadcasting Centre, Sgt. Esguerra Avenue corner Mother Ignacia Street, Quezon City													ity																

NOTE 1: In case of death, resignation or cessation of office of the officer designated as contact person, such incident shall be reported to the Commission within thirty (30) calendar days from the occurrence thereof with information and complete contact details of the new contact person designated.



^{2:} All Boxes must be properly and completely filled-up. Failure to do so shall cause the delay in updating the corporation's records with the Commission and/or non-receipt of Notice of Deficiencies. Further, non-receipt of Notice of Deficiencies shall not excuse the corporation from liability for its deficiencies.



SyCip Gorres Velayo & Co. Tel: (632) 8891 0307 6760 Ayala Avenue Fax: (632) 8819 0872 1226 Makati City Philippines

ey.com/ph

INDEPENDENT AUDITOR'S REPORT

The Board of Directors and Stockholders **ABS-CBN** Corporation ABS-CBN Broadcasting Centre Sgt. Esguerra Avenue corner Mother Ignacia Street Quezon City

Report on the Audit of the Parent Company Financial Statements

Opinion

We have audited the accompanying Parent Company financial statements of ABS-CBN Corporation (the "Parent Company"), which comprise the Parent Company statements of financial position as at December 31, 2021 and 2020, and the Parent Company statements of income, Parent Company statements of comprehensive income, Parent Company statements of changes in equity and Parent Company statements of cash flows for the years then ended, and notes to the Parent Company financial statements, including a summary of significant accounting policies.

In our opinion, the accompanying Parent Company financial statements present fairly, in all material respects, the financial position of the Parent Company as at December 31, 2021 and 2020, and its financial performance and its cash flows for the years then ended in accordance with Philippine Financial Reporting Standards (PFRSs).

Basis for Opinion

We conducted our audits in accordance with Philippine Standards on Auditing (PSAs). Our responsibilities under those standards are further described in the Auditor's Responsibilities for the Audit of the Parent Company Financial Statements section of our report. We are independent of the Company in accordance with the Code of Ethics for Professional Accountants in the Philippines (Code of Ethics) together with the ethical requirements that are relevant to our audit of the Parent Company financial statements in the Philippines, and we have fulfilled our other ethical responsibilities in accordance with these requirements and the Code of Ethics. We believe that the audit evidence we have obtained is sufficient and appropriate to provide a basis for our opinion.

Material Uncertainty Related to Going Concern

We draw attention to Note 1 to the financial statements, which indicates that the Parent Company was a holder of a legislative franchise to construct, install, operate and maintain, for commercial purposes and in the public interest, radio and television broadcasting stations in the Philippines. The legislative franchise lapsed on May 4, 2020. The House of Representatives through the House Committee on Legislative Franchises denied the franchise application on July 10, 2020. The core operation of the Parent Company depended on the legislative franchise and therefore is a key determinant of the Parent Company's ability to continue as a going concern. The denial of the franchise application significantly affected the Parent Company's free-to-air business resulting in net loss of \$\mathbb{P}6.2\$ billion in 2021 and P11.9 billion in 2020. These losses resulted to a deficit position as of December 31, 2021 amounting to P1.65 billion. As stated in Note 1, these conditions, along with other matters as set forth in Note 1, indicate that a material uncertainty exists that may cast significant doubt on the Parent Company's ability to continue as a going concern. Our opinion is not modified in respect of this matter.





Responsibilities of Management and Those Charged with Governance for the Parent Company Financial Statements

Management is responsible for the preparation and fair presentation of the Parent Company financial statements in accordance with PFRSs, and for such internal control as management determines is necessary to enable the preparation of Parent Company financial statements that are free from material misstatement, whether due to fraud or error.

In preparing the Parent Company financial statements, management is responsible for assessing the Parent Company's ability to continue as a going concern, disclosing, as applicable, matters related to going concern and using the going concern basis of accounting unless management either intends to liquidate the Parent Company or to cease operations, or has no realistic alternative but to do so.

Those charged with governance are responsible for overseeing the Parent Company's financial reporting process.

Auditor's Responsibilities for the Audit of the Parent Company Financial Statements

Our objectives are to obtain reasonable assurance about whether the Parent Company financial statements as a whole are free from material misstatement, whether due to fraud or error, and to issue an auditor's report that includes our opinion. Reasonable assurance is a high level of assurance, but is not a guarantee that an audit conducted in accordance with PSAs will always detect a material misstatement when it exists. Misstatements can arise from fraud or error and are considered material if, individually or in the aggregate, they could reasonably be expected to influence the economic decisions of users taken on the basis of these Parent Company financial statements.

As part of an audit in accordance with PSAs, we exercise professional judgment and maintain professional skepticism throughout the audit. We also:

- Identify and assess the risks of material misstatement of the Parent Company financial statements,
 whether due to fraud or error, design and perform audit procedures responsive to those risks, and
 obtain audit evidence that is sufficient and appropriate to provide a basis for our opinion. The risk of
 not detecting a material misstatement resulting from fraud is higher than for one resulting from error,
 as fraud may involve collusion, forgery, intentional omissions, misrepresentations, or the override of
 internal control.
- Obtain an understanding of internal control relevant to the audit in order to design audit procedures that are appropriate in the circumstances, but not for the purpose of expressing an opinion on the effectiveness of the Parent Company's internal control.
- Evaluate the appropriateness of accounting policies used and the reasonableness of accounting estimates and related disclosures made by management.
- Conclude on the appropriateness of management's use of the going concern basis of accounting and, based on the audit evidence obtained, whether a material uncertainty exists related to events or conditions that may cast significant doubt on the Parent Company's ability to continue as a going concern. If we conclude that a material uncertainty exists, we are required to draw attention in our





auditor's report to the related disclosures in the Parent Company financial statements or, if such disclosures are inadequate, to modify our opinion. Our conclusions are based on the audit evidence obtained up to the date of our auditor's report. However, future events or conditions may cause the Parent Company to cease to continue as a going concern.

• Evaluate the overall presentation, structure and content of the Parent Company financial statements, including the disclosures, and whether the Parent Company financial statements represent the underlying transactions and events in a manner that achieves fair presentation.

We communicate with those charged with governance regarding, among other matters, the planned scope and timing of the audit and significant audit findings, including any significant deficiencies in internal control that we identify during our audit.

Report on the Supplementary Information Required Under Revenue Regulations 15-2010

Our audits were conducted for the purpose of forming an opinion on the basic financial statements taken as a whole. The supplementary information required under Revenue Regulations 15-2010 in Note 36 to the Parent Company financial statements is presented for purposes of filing with the Bureau of Internal Revenue and is not a required part of the basic financial statements. Such information is the responsibility of the management of the Parent Company. The information has been subjected to the auditing procedures applied in our audit of the basic financial statements. In our opinion, the information is fairly stated, in all material respects, in relation to the basic financial statements taken as a whole.

The engagement partner on the audit resulting in this independent auditor's report is Djole S. Garcia.

SYCIP GORRES VELAYO & CO.

Dile S. Garcia

Partner

CPA Certificate No. 0097907

Tax Identification No. 201-960-347

BOA/PRC Reg. No. 0001, August 25, 2021, valid until April 15, 2024

SEC Partner Accreditation No. 1768-A (Group A)

September 3, 2019, valid until September 2, 2022

SEC Firm Accreditation No. 0001-SEC (Group A)

Valid to cover audit of 2021 to 2025 financial statements of SEC covered institutions BIR Accreditation No. 08-001998-102-2021, September 16, 2021, valid until September 15, 2024 PTR No. 8853496, January 3, 2022, Makati City

April 28, 2022



PARENT COMPANY STATEMENTS OF FINANCIAL POSITION

(Amounts in Thousands)

	December 31	
	2021	2020
ASSETS		
Current Assets		
Cash and cash equivalents (Note 4)	₽158,142	₽703,016
Trade and other receivables (Notes 5 and 19)	8,784,013	9,271,792
Inventories (Note 6)	371,068	479,379
Program rights (Note 11)	536,821	722,649
Other current assets (Note 7)	1,256,230	2,709,970
, ,	11,106,274	13,886,806
Noncurrent assets held for sale (Note 27)	173,490	
Total Current Assets	11,279,764	13,886,806
Noncurrent Assets		
Investments in and advances to subsidiaries, joint ventures and		
associates (Notes 8 and 19)	14,095,650	14,142,819
Property and equipment (Note 9)	6,793,748	8,190,911
Investment property (Note 10)	_	135,927
Program rights - net of current portion (Note 11)	1,602,159	2,482,911
Financial assets at fair value through other comprehensive income	, ,	, - ,-
(FVOCI) [Note 12]	37,754	35,104
Other noncurrent assets (Note 13)	1,734,589	192,599
Total Noncurrent Assets	24,263,900	25,180,271
TOTAL ASSETS	₽35,543,664	₽39,067,077
LIABILITIES AND EQUITY		
Current Liabilities		
Trade and other payables (Notes 14, 16, 19 and 26)	₽10,722,940	₽9,022,120
Contract liabilities (Note 15)	2,031,065	15,398
Lease liabilities (Note 28)	13,609	12,479
Obligations for program rights (Note 17)	124,389	233,227
Interest-bearing loans and borrowings (Note 16)	1,942,037	16,033,608
Total Current Liabilities	14,834,040	25,316,832
NI		
Noncurrent Liabilities Interest bearing leans and horrowings and of surrent neution		
Interest-bearing loans and borrowings - net of current portion	12 696 206	
(Note 16) Lease liabilities - net of current portion (Note 28)	13,686,306 23,697	30,577
Deferred tax liabilities - net (Note 25)	214,148	474,371
Obligation for program rights - net of current portion (Note 17)	159,084	360,996
Accrued pension obligation and other employee benefits (Note 26)	4,286,472	4,233,122
Total Noncurrent Liabilities	18,369,707	
		5,099,066
Total Liabilities	33,203,747	30,415,898

(Forward)



	December 31	
	2021	2020
Equity (Note 18)		
Capital stock	₽1,072,124	₽1,072,124
Additional paid-in capital	4,482,565	4,482,565
Fair value reserves on financial assets at FVOCI (Note 12)	75,390	71,712
Retained earnings (Deficit)	(1,651,443)	4,663,497
Treasury shares and Philippine depository receipts (PDRs)		
convertible to common shares	(1,638,719)	(1,638,719)
Total Equity	2,339,917	8,651,179
TOTAL LIABILITIES AND EQUITY	₽35,543,664	₱39,067,077



PARENT COMPANY STATEMENTS OF INCOME

(Amounts in Thousands)

	Years Ended December 31	
	2021	2020
REVENUE (Notes 19 and 20)	₽6,199,513	₽7,427,558
PRODUCTION COSTS (Notes 9, 11, 19, 21 and 26)	(7,194,619)	(10,385,761)
COST OF SALES (Notes 6 and 22)	(40,577)	(291,286)
COST OF SERVICES (Note 22)	(13,846)	(18,301)
GROSS LOSS	(1,049,529)	(3,267,790)
GENERAL AND ADMINISTRATIVE EXPENSES (Notes 9, 19, 23, 26 and 27)	(4,470,421)	(8,493,816)
FINANCE COSTS (Notes 16 and 24)	(940,050)	(1,065,952)
INTEREST INCOME (Notes 4, 19 and 24)	61,400	192,983
IMPAIRMENT LOSSES (Notes 8, 9 and 13)	(135,344)	(118,713)
FOREIGN EXCHANGE GAIN (LOSS) - Net	(639,783)	468,084
OTHER INCOME - Net (Notes 16, 17, 19, 24 and 27)	689,977	520,982
LOSS BEFORE INCOME TAX	(6,483,750)	(11,764,222)
PROVISION FOR (BENEFIT FROM) INCOME TAX (Note 25)	(234,494)	157,564
NET LOSS	(P 6,249,256)	(₱11,921,786)



PARENT COMPANY STATEMENTS OF COMPREHENSIVE INCOME (Amounts in Thousands)

	Years Ended December 31	
	2021	2020
NET LOSS	(₽6,249,256)	(₱11,921,786)
OTHER COMPREHENSIVE INCOME (LOSS)		
Other comprehensive income (loss) not to be reclassified to profit or		
loss in subsequent periods:		
Remeasurement loss on defined benefit plan - net of tax		
(Note 26)	(67,031)	(152,577)
Fair value gain on financial assets at FVOCI - net of tax		
(Note 12)	5,025	31,968
	(62,006)	(120,609)
TOTAL COMPREHENSIVE LOSS	(₱6,311,262)	(₱12,042,395)



PARENT COMPANY STATEMENTS OF CHANGES IN EQUITY FOR THE YEARS ENDED DECEMBER 31, 2021 AND 2020 (Amounts in Thousands)

				Fair Value Reserves on	Remeasurement Loss on Defined			Treasury Shares and PDRs	
			Additional	Financial Assets	Benefit			Convertible to	
		Stock (Note 18)	Paid-in	At FVOCI	Plan - Net	Retained Earni	0 \	_Common Shares	Total
	Common	Preferred	Capital	(Note 12)	(Note 26)	Appropriated	Unappropriated	(Note 18)	
At January 1, 2021	₽872,124	₽200,000	₽4,482,565	₽71,712	₽-	₽16,200,000	(P 11,536,503)	(₱1,638,719)	₽8,651,179
Net loss	_	_	_	_	_	_	(6,249,256)	_	(6,249,256)
Other comprehensive income (loss)	_	_	_	5,025	(67,031)	_	_	_	(62,006)
Total comprehensive income (loss)	_	_	_	5,025	(67,031)	_	(6,249,256)	_	(6,311,262)
Remeasurement loss on defined benefit plan									
transferred to retained earnings	_	_	_	-	67,031	_	(67,031)	_	_
Transfer of fair value reserves on financial									
assets at FVOCI	_	_	_	(1,347)	_	_	1,347	_	_
Reversal of appropriation of retained earnings	-	_	_	_	_	(16,200,000)	16,200,000	_	_
At December 31, 2021	₽872,124	₽200,000	₽4,482,565	₽75,390	₽–	₽_	(P 1,651,443)	(₱1,638,719)	₽2,339,917
At January 1, 2020	₽872,124	₽200,000	₽4,482565	₽175,414	₽–	₽16,200,000	₽142,479	(P 1,638,719)	₽20,433,863
Net loss	_	_	_	_	_	_	(11,921,786)	_	(11,921,786)
Other comprehensive income (loss)	_	_	_	31,968	(152,577)	_	<u> </u>	_	(120,609)
Total comprehensive income (loss)	_	_	_	31,968	(152,577)	_	(11,921,786)	_	(12,042,395)
Remeasurement gain on defined benefit plan					, , ,				
transferred to retained earnings	_	_	_	_	152,577	_	(152,577)	_	_
Transfer of fair value reserves on financial									
assets at FVOCI	_	_	_	(135,670)	_	_	135,670	_	_
Others					_		259,711		259,711
At December 31, 2020	₽872,124	₽200,000	₽4,482,565	₽71,712	₽–	₽16,200,000	(P 11,536,503)	(P 1,638,719)	₽8,651,179



PARENT COMPANY STATEMENTS OF CASH FLOWS

(Amounts in Thousands)

Adjustments for: Depreciation and amortization (Notes 9, 21 and 23) 1,	2021 483,750) 121,671 924,382 786,421 687,612) 184,418)	2020 (₱11,764,222) 1,275,489 1,045,365 1,024,425
Loss before income tax Adjustments for: Depreciation and amortization (Notes 9, 21 and 23) 1,	121,671 924,382 786,421 687,612)	1,275,489 1,045,365
Adjustments for: Depreciation and amortization (Notes 9, 21 and 23) 1,	121,671 924,382 786,421 687,612)	1,275,489 1,045,365
Depreciation and amortization (Notes 9, 21 and 23)	924,382 786,421 687,612)	1,275,489 1,045,365
* '	924,382 786,421 687,612)	1,045,365
* '	924,382 786,421 687,612)	1,045,365
Interest expense (Note 16, 24 and 28)	786,421 687,612)	
. , , , ,	687,612)	
		659,559
	107,710/	36,732
	135,344	118,713
Loss on extinguishment of program rights (Note 11)	80,019	
	(61,400)	(192,983)
Movements in accrued pension obligation and	(-))	(-))
other employee benefits (Note 26)	57,629	(622,309)
Amortization of debt issue costs (Notes 16 and 24)	12,874	15,801
Dividend income (Notes 19 and 24)	(7,245)	(7,862)
Working capital adjustments:	(-,=)	(,,,,,,,,,,,,,,,,,,,,,,,,,,,,,,,,,,,,,,
Decrease (increase) in:		
	590,749	2,707,627
	162,757)	701,468
	108,311	147,964
Increase (decrease) in:		, ,
	608,492	3,374,681
Contract liabilities	43,725	(171,114)
Net cash generated from (used in) operations	882,435	(1,650,666)
, , , ,	(25,729)	_
•	856,706	(1,650,666)
CASH FLOWS FROM INVESTING ACTIVITIES		
Additions to:		
	197,669)	(62,013)
	(58,970)	(557,499)
Decrease (increase) in:	(30,570)	(557,155)
· · · · · · · · · · · · · · · · · · ·	318,414)	(388,579)
	(12,997)	16,062
Short-term investments	(12,227)	6,670,319
Interest received	61,195	362,601
Return of investment in joint venture (Note 8)	-	182,000
Proceeds from sale of:		102,000
	415,681	69,190
FVOCI (Note 12)	2,375	233,248
Dividends received (Notes 19 and 24)	7,245	7,862
,	101,554)	6,533,191

(Forward)



	Years Ended December 31	
	2021	2020
CASH FLOWS FROM FINANCING ACTIVITIES		
Payments of:		
Interest	(₽ 919 , 381)	(₱1,067,779)
Long-term debt	(442,088)	(4,211,815)
Principal portion of lease liabilities (Note 27)	(18,907)	(51,459)
Dividends		(1,000)
Additions (decrease) to restricted cash	75,103	(695,471)
Net cash used in financing activities	(1,305,273)	(6,027,524)
PERFORM OF PROMANCE DAME ON ANCHOOM		
EFFECTS OF EXCHANGE RATE CHANGES ON		(22.254)
CASH AND CASH EQUIVALENTS	5,247	(32,964)
NET DECREASE IN CASH AND CASH EQUIVALENTS	(544,874)	(1,177,963)
CASH AND CASH EQUIVALENTS		
AT BEGINNING OF YEAR	703,016	1,880,979
CASH AND CASH EQUIVALENTS		
AT END OF YEAR (Note 4)	₽158,142	₽703,016



NOTES TO PARENT COMPANY FINANCIAL STATEMENTS

(Amounts in Thousands Unless Otherwise Specified)

1. Corporate Information, Status of Operations and Authorization for Issuance of the Parent Company Financial Statements

ABS-CBN Corporation ("ABS-CBN" or "Company") was incorporated in the Philippines on July 11, 1946. The Company's core business is television and radio broadcasting. The Company is a holder of a legislative franchise to construct, install, operate and maintain, for commercial purposes and in the public interest, radio and television broadcasting stations in the Philippines. The latest franchise renewal was approved on March 30, 1995 for a period of 25 years.

On May 5, 2020, the National Telecommunications Commission (NTC) issued a Cease-and-Desist Order (CDO) to the Company, prohibiting its continuing broadcast operations effective immediately.

On June 30, 2020, the NTC issued a CDO to the Company to cease its digital TV transmission in Metro Manila using channel 43.

On July 10, 2020, the House Committee on Legislative Franchises (regular and ex-officio members) voted to adopt a resolution denying the franchise application of the Company (the "Resolution"). The denial of the Company's franchise application significantly affected the Company's operations, specifically its free to air business. This resulted in a net loss of ₱6.2 billion and ₱11.9 billion for the years ended December 31, 2021 and 2020, respectively, resulting in deficit amounting to ₱1.65 billion as of December 31, 2021. The Parent Company's current assets amounted to ₱11.3 billion and ₱13.9 billion and current liabilities amounted to ₱14.8 billion and ₱25.3 billion as of December 31, 2021 and 2020, respectively. There are also several factors that can continue to significantly affect the planned activities of the Company to ensure the continuing operations of the Company, including the impact of COVID-19.

These conditions indicate that a material uncertainty exists that may cast significant doubt on the Company's ability to continue as a going concern and, therefore, the Company may not be able to realize its assets and discharge its liabilities in the normal course of business. Management assessed that the Company will be able to maintain its positive cash position and settle its liabilities as they fall due within the next 12 months through management's plans on future actions as discussed in Note 3.

Lopez Inc., a Philippine entity, has 55% economic interest in the Company, with 79% voting rights. Lopez, Inc. is the ultimate Parent Company.

The common shares of ABS-CBN were listed beginning July 8, 1992 and have been traded in the Philippine Stock Exchange (PSE) since then.

The registered office address of the Company is ABS-CBN Broadcasting Centre, Sgt. Esguerra Avenue corner Mother Ignacia Street, Quezon City.

The accompanying Company financial statements were approved and authorized for issuance by the Board of Directors (BOD) effective April 28, 2022.



2. Summary of Significant Accounting and Financial Reporting Policies

Basis of Preparation

The Company financial statements have been prepared on a historical cost basis, except for investments in equity shares and club shares which have been measured at fair value. The Company financial statements are presented in Philippine peso, which is the functional and presentation currency of the Company. All values are rounded to the nearest thousands, except for number of shares, per share amounts and when otherwise indicated.

The Company also prepares and issues consolidated financial statements for the same period as the Company financial statements presented in accordance with Philippine Financial Reporting Standards (PFRSs). The consolidated financial statements of the Company are filed with and may be obtained from the Philippine SEC.

Statement of Compliance

The Company financial statements were prepared in compliance with PFRSs.

Changes in Accounting Policies and Disclosures

Several other amendments and interpretations apply for the first time in 2021, but do not have an impact on the Company financial statements, unless otherwise indicated. The Company has not early adopted any standards, interpretations or amendments that have been issued but are not yet effective.

Amendment to PFRS 16, COVID-19-related Rent Concessions beyond 30 June 2021

The amendment provides relief to lessees from applying the PFRS 16 requirement on lease modifications to rent concessions arising as a direct consequence of the COVID-19 pandemic. A lessee may elect not to assess whether a rent concession from a lessor is a lease modification if it meets all of the following criteria:

- o The rent concession is a direct consequence of COVID-19;
- The change in lease payments results in a revised lease consideration that is substantially the same as, or less than, the lease consideration immediately preceding the change;
- o Any reduction in lease payments affects only payments originally due on or before June 30, 2022; and
- o There is no substantive change to other terms and conditions of the lease.

A lessee that applies this practical expedient will account for any change in lease payments resulting from the COVID-19 related rent concession in the same way it would account for a change that is not a lease modification, i.e., as a variable lease payment.

The amendment is effective for annual reporting periods beginning on or after April 1, 2021. Early adoption is permitted.

The Company adopted the amendment beginning April 1, 2021. The amendments have no impact on the Company financial statements.



 Amendments to PFRS 9, PAS 39, PFRS 7, PFRS 4 and PFRS 16, Interest Rate Benchmark Reform - Phase 2

The amendments provide temporary reliefs which address the financial reporting effects when an interbank offered rate (IBOR) is replaced with an alternative nearly risk-free interest rate (RFR):

- o Practical expedient for changes in the basis for determining the contractual cash flows as a result of IBOR reform
- Relief from discontinuing hedging relationships
- o Relief from the separately identifiable requirement when an RFR instrument is designated as a hedge of a risk component

The Company shall also disclose information about:

- o The nature and extent of risks to which the entity is exposed arising from financial instruments subject to IBOR reform, and how the entity manages those risks; and
- o Their progress in completing the transition to alternative benchmark rates, and how the entity is managing that transition

The Company adopted the amendments beginning January 1, 2021. These amendments had no impact on the Company financial statements.

Foreign Currency-denominated Transactions

Transactions in foreign currencies are initially recorded in the functional currency exchange rate ruling at the date of transactions. Monetary assets and liabilities denominated in foreign currencies are retranslated at the functional currency closing exchange rate at financial reporting date.

All differences are taken to the Company statement of income. Non-monetary items that are measured in terms of historical cost in a foreign currency are translated using the exchange rates at the dates of the initial transactions. Non-monetary items measured at fair value in a foreign currency are translated using the exchange rates at the date when the fair value was determined.

Fair Value Measurement

The Company measures financial instruments at fair value at each financial reporting date.

Fair value is the estimated price that would be received to sell an asset or paid to transfer a liability in an orderly transaction between market participants at the measurement date. The fair value measurement is based on the presumption that the transaction to sell the asset or transfer the liability takes place either:

- In the principal market for the asset or liability, or
- In the absence of a principal market, in the most advantageous market for the asset or liability.

The principal or the most advantageous market must be accessible to the Company.

The fair value of an asset or a liability is measured using the assumptions that market participants would use when pricing the asset or liability, assuming that market participants act in their economic best interest.

A fair value measurement of a nonfinancial asset takes into account a market participant's ability to generate economic benefits by using the asset in its highest and best use or by selling it to another market participant that would use the asset in its highest and best use.



The Company uses valuation techniques that are appropriate in the circumstances and for which sufficient data are available to measure fair value, maximizing the use of relevant observable inputs and minimizing the use of unobservable inputs.

All assets and liabilities for which fair value is measured or disclosed in the Company financial statements are categorized within the fair value hierarchy, described as follows, based on the lowest level input that is significant to the fair value measurement as a whole:

- Level 1: Quoted (unadjusted) market prices in active markets for identical assets or liabilities
- Level 2: Valuation techniques for which the lowest level input that is significant to the fair value measurement is directly or indirectly observable
- Level 3: Valuation techniques for which the lowest level input that is significant to the fair value measurement is unobservable.

For assets and liabilities that are recognized in the Company financial statements on a recurring basis, the Company determines whether transfers have occurred between levels in the hierarchy by reassessing categorization (based on the lowest level input that is significant to the fair value measurement as a whole) at every financial reporting date.

For the purpose of fair value disclosures, the Company has determined classes of assets and liabilities on the basis of the nature, characteristics and risks of the asset or liability and the level of the fair value hierarchy as explained above (see Note 30).

Financial Statements Classification

The Company presents assets and liabilities in the Company statements of financial position based on current/noncurrent classification.

An asset is current when it is:

- Expected to be realized or intended to be sold or consumed in the normal operating cycle;
- Held primarily for the purpose of trading;
- Expected to be realized within twelve months after the financial reporting date; or
- Cash or cash equivalent unless restricted from being exchanged or used to settle a liability for at least twelve months after the financial reporting date.

All other assets are classified as noncurrent.

A liability is current when:

- It is expected to be settled in the normal operating cycle;
- It is held primarily for the purpose of trading;
- It is due to be settled within twelve months after the financial reporting date; or
- There is no unconditional right to defer the settlement of the liability for at least twelve months after the financial reporting date.

All other liabilities are classified as noncurrent.

Deferred tax assets and liabilities are classified as noncurrent assets and liabilities, respectively.

Cash and Cash Equivalents

Cash includes cash on hand and in banks. Cash equivalents are short-term, highly liquid investments that are readily convertible to known amounts of cash with original maturities of three months or less from the dates of acquisitions and that are subject to an insignificant risk of change in value.



Financial Instruments

Date of Recognition. Financial instruments are recognized in the Company statement of financial position when the Company becomes a party to the contractual provisions of the instrument. Purchases or sales of financial assets that require delivery of assets within the time frame established by regulation or convention in the marketplace are recognized using trade date accounting. Derivatives are recognized on trade date accounting.

Financial Assets

Initial Recognition and Measurement. Financial assets are classified, at initial recognition, as subsequently measured at amortized cost, FVOCI, and fair value through profit or loss (FVPL).

The classification of financial assets at initial recognition depends on the financial asset's contractual cash flow characteristics and the Company's business model for managing them. With the exception of trade receivables that do not contain a significant financing component or for which the Company has applied the practical expedient, the Company initially measures a financial asset at its fair value plus, in the case of a financial asset not at fair value through profit or loss, transaction costs. Trade receivables that do not contain a significant financing component or for which the Company has applied the practical expedient are measured at the transaction price determined under PFRS 15, *Revenue from Contracts with Customers*.

In order for a financial asset to be classified and measured at amortized cost or FVOCI, it needs to give rise to cash flows that are 'solely payments of principal and interest (SPPI)' on the principal amount outstanding. This assessment is referred to as the SPPI test and is performed at an instrument level. Financial assets with cash flows that are not SPPI are classified and measured at fair value through profit or loss, irrespective of the business model.

The Company's business model for managing financial assets refers to how it manages its financial assets in order to generate cash flows. The business model determines whether cash flows will result from collecting contractual cash flows, selling the financial assets, or both.

Purchases or sales of financial assets that require delivery of assets within a time frame established by regulation or convention in the market place (regular way trades) are recognized on the trade date, i.e., the date that the Company commits to purchase or sell the asset.

Subsequent Measurement. For purposes of subsequent measurement, financial assets are classified in four categories: financial assets at amortized cost (debt instruments), financial assets at FVOCI with recycling of cumulative gains and losses (debt instruments), financial assets designated at FVOCI with no recycling of cumulative gains and losses upon derecognition (equity instruments) and financial assets at FVPL.

- a. Financial Assets at Amortized Cost (Debt Instruments). This category is the most relevant to the Company. The Company measures financial assets at amortized cost if both of the following conditions are met:
 - the financial asset is held within a business model with the objective to hold financial assets in order to collect contractual cash flows; and
 - the contractual terms of the financial asset give rise on specified dates to cash flows that are solely payments of principal and interest on the principal amount outstanding.

Financial assets at amortized cost are subsequently measured using the effective interest (EIR) method and are subject to impairment. Gains and losses are recognized in profit or loss when the asset is derecognized, modified or impaired.

This category includes the Company's cash and cash equivalents, trade and other receivables and deposits (included under "Other noncurrent assets" account).

- b. Financial Assets at FVOCI (Debt Instruments). The Company measures debt instruments at fair value through OCI if both of the following conditions are met:
 - the financial asset is held within a business model with the objective of both holding to collect contractual cash flows and selling; and
 - the contractual terms of the financial asset give rise on specified dates to cash flows that are solely payments of principal and interest on the principal amount outstanding.

For debt instruments at FVOCI, interest income, foreign exchange revaluation and impairment losses or reversals are recognized in the Company statement of income and computed in the same manner as for financial assets measured at amortized cost. The remaining fair value changes are recognized in OCI. Upon derecognition, the cumulative fair value change recognized in OCI is recycled to profit or loss.

The Company has no debt instruments at FVOCI as at December 31, 2021 and 2020.

c. Financial Assets designated at FVOCI (Equity Instruments). Upon initial recognition, the Company can elect to classify irrevocably its equity investments as equity instruments designated at fair value through OCI when they meet the definition of equity under PAS 32, Financial Instruments: Presentation, and are not held for trading. The classification is determined on an instrument-by-instrument basis.

Gains and losses on these financial assets are never recycled to profit or loss. Dividends are recognized as other income in the statement of income when the right of payment has been established, except when the Company benefits from such proceeds as a recovery of part of the cost of the financial asset, in which case, such gains are recorded in OCI. Equity instruments designated at FVOCI are not subject to impairment assessment.

The Company elected to classify irrevocably its listed and non-listed equity investments and investments in club shares under this category.

d. Financial Assets at FVPL. Financial assets at FVPL include financial assets held for trading, financial assets designated upon initial recognition at fair value through profit or loss, or financial assets mandatorily required to be measured at fair value. Financial assets are classified as held for trading if they are acquired for the purpose of selling or repurchasing in the near term. Derivatives, including separated embedded derivatives, are also classified as held for trading unless they are designated as effective hedging instruments. Financial assets with cash flows that are not solely payments of principal and interest are classified and measured at fair value through profit or loss, irrespective of the business model. Notwithstanding the criteria for debt instruments to be classified at amortized cost or at fair value through OCI, as described above, debt instruments may be designated at fair value through profit or loss on initial recognition if doing so eliminates, or significantly reduces, an accounting mismatch.

Financial assets at FVPL are carried in the Company statement of financial position at fair value with net changes in fair value recognized in the Company statement of income.

This category includes derivative instruments.



The Company has not designated any financial assets at FVPL as at December 31, 2021 and 2020.

Embedded Derivatives. A derivative embedded in a hybrid contract, with a financial liability or non-financial host, is separated from the host and accounted for as a separate derivative if: the economic characteristic and risks are not closely related to the host; a separate instrument with the same terms as the embedded derivative would meet the definition of a derivative; and the hybrid contract is not measured at fair value through profit or loss. Embedded derivatives are measured at fair value with changes in fair value recognized in profit or loss. Reassessment only occurs if there is either a change in the terms of the contract that significantly modifies the cash flows that would otherwise be required or a reclassification of a financial asset out of the fair value through profit or loss category.

A derivative embedded with a hybrid contract containing a financial asset host is not accounted for separately. The financial asset host together with the embedded derivative is required to be classified in its entirety as a financial asset at fair value through profit or loss.

The Company has no embedded derivatives as at December 31, 2021 and 2020.

Derecognition. A financial asset (or, where applicable, a part of a financial asset or part of a group of similar financial assets) is primarily derecognized (i.e., removed from the Company statement of financial position) when:

- the rights to receive cash flows from the asset have expired; or
- the Company has transferred its rights to receive cash flows from the asset or has assumed an obligation to pay the received cash flows in full without material delay to a third party under a 'pass-through' arrangement; and either (a) the Company has transferred substantially all the risks and rewards of the asset, or (b) the Company has neither transferred nor retained substantially all the risks and rewards of the asset, but has transferred control of the asset.

When the Company has transferred its rights to receive cash flows from an asset or has entered into a pass-through arrangement, it evaluates if, and to what extent, it has retained the risks and rewards of ownership. When it has neither transferred nor retained substantially all of the risks and rewards of the asset, nor transferred control of the asset, the Company continues to recognize the transferred asset to the extent of its continuing involvement. In that case, the Company also recognizes an associated liability. The transferred asset and the associated liability are measured on a basis that reflects the rights and obligations that the Company has retained.

Continuing involvement that takes the form of a guarantee over the transferred asset is measured at the lower of the original carrying amount of the asset and the maximum amount of consideration that the Company could be required to repay.

Modification. The Company derecognizes a financial asset when the terms and conditions have been renegotiated to the extent that, substantially, it becomes a new asset, with the difference between its carrying amount and the fair value of the new asset recognized as a derecognition gain or loss in profit or loss, to the extent that an impairment loss has not already been recorded.

The Company considers both qualitative and quantitative factors in assessing whether a modification of financial asset is substantial or not. When assessing whether a modification is substantial, the Company considers the following factors, among others:

- Change in currency
- Introduction of an equity feature



- Change in counterparty
- If the modification results in the asset no longer considered "solely payment for principal and interest"

The Company also performs a quantitative assessment similar to that being performed for modification of financial liabilities. In performing the quantitative assessment, the Company considers the new terms of a financial asset to be substantially different if the present value of the cash flows under the new terms, including any fees paid net of any fees received and discounted using the original effective interest rate, is at least 10% different from the present value of the remaining cash flows of the original financial asset.

When the contractual cash flows of a financial asset are renegotiated or otherwise modified and the renegotiation or modification does not result in the derecognition of that financial asset, the Company recalculates the gross carrying amount of the financial asset as the present value of the renegotiated or modified contractual cash flows discounted at the original EIR (or credit-adjusted EIR for purchased or originated credit-impaired financial assets) and recognizes a modification gain or loss in the statement of income.

When the modification of a financial asset results in the derecognition of the existing financial asset and the subsequent recognition of a new financial asset, the modified asset is considered a 'new' financial asset. Accordingly, the date of the modification shall be treated as the date of initial recognition of that financial asset when applying the impairment requirements to the modified financial asset. The newly recognized financial asset is classified as Stage 1 for ECL measurement purposes, unless the new financial asset is deemed to be originated as credit impaired (POCI).

Impairment. The Company recognizes an expected credit loss (ECL) for all debt instruments not held at FVPL. ECLs are based on the difference between the contractual cash flows due in accordance with the contract and all the cash flows that the Company expects to receive, discounted at an approximation of the original effective interest rate. The expected cash flows will include cash flows from the sale of collateral held or other credit enhancements that are integral to the contractual terms.

ECLs are recognized in two stages. For credit exposures for which there has not been a significant increase in credit risk since initial recognition, ECLs are provided for credit losses that result from default events that are possible within the next 12-months (a 12-month ECL). For those credit exposures for which there has been a significant increase in credit risk since initial recognition, a loss allowance is required for credit losses expected over the remaining life of the exposure, irrespective of the timing of the default (a lifetime ECL).

For cash and cash equivalents, the Company applies a general approach in calculating ECLs. The Company recognizes a loss allowance based on either 12-month ECL or lifetime ECL, depending on whether there has been a significant increase in credit risk on its cash and cash equivalents since initial recognition.

For trade and other receivables and contract assets, the Company applies a simplified approach in calculating ECLs. Therefore, the Company does not track changes in credit risk, but instead recognizes a loss allowance based on lifetime ECLs at each reporting date. The Company has established a provision matrix that is based on its historical credit loss experience, adjusted for forward-looking factors specific to the debtors and the economic environment.

The Company considers a financial asset in default when contractual payments are generally 60 to 90 days past due. However, in certain cases, the Company may also consider a financial asset to be in default when internal or external information indicates that the Company is unlikely to receive the



outstanding contractual amounts in full before taking into account any credit enhancements held by the Company. A financial asset is written off when there is no reasonable expectation of recovering the contractual cash flows.

Financial Liabilities

Initial Recognition and Measurement. Financial liabilities are classified, at initial recognition, as financial liabilities at FVPL, loans and borrowings, payables, or as derivatives designated as hedging instruments in an effective hedge, as appropriate.

All financial liabilities are recognized initially at fair value and, in the case of loans and borrowings and payables, net of directly attributable transaction costs.

The Company's financial liabilities are trade and other payables, interest-bearing loans and borrowings, obligations for program rights and lease liabilities.

Subsequent Measurement. The measurement of financial liabilities depends on their classification, as described below:

a. *Financial Liabilities at FVPL*. Financial liabilities at FVPL include financial liabilities held for trading and financial liabilities designated upon initial recognition as at FVPL.

Financial liabilities are classified as held for trading if they are incurred for the purpose of repurchasing in the near term. This category also includes derivative financial instruments entered into by the Company that are not designated as hedging instruments in hedge relationships as defined by PFRS 9. Separated embedded derivatives are also classified as held for trading unless they are designated as effective hedging instruments.

Gains or losses on liabilities held for trading are recognized in the Company statement of income. Financial liabilities designated upon initial recognition at fair value through profit or loss are designated at the initial date of recognition, and only if the criteria in PFRS 9 are satisfied.

The Company has not designated any financial liability as at FVPL.

b. *Financial Liabilities at Amortized Cost.* This is the category most relevant to the Company. After initial recognition, interest-bearing loans and borrowings are subsequently measured at amortized cost using the EIR method. Gains and losses are recognized in profit or loss when the liabilities are derecognized as well as through the EIR amortization process.

Amortized cost is calculated by taking into account any discount or premium on acquisition and fees or costs that are an integral part of the EIR. The EIR amortization is included under "Finance costs" account in the Company statement of income.

Classified under this category are trade and other payables, interest-bearing loans and borrowings, obligations for program rights and lease liabilities.

Derecognition. A financial liability is derecognized when the obligation under the liability is discharged, cancelled or has expired.

Where an existing financial liability is replaced by another from the same lender on substantially different terms, or the terms of an existing liability are substantially modified, such an exchange or modification is treated as a derecognition of the original liability and the recognition of a new liability, and the difference in the respective carrying amounts is recognized in the Company statement of income.



Exchange or modification

The Company considers both qualitative and quantitative factors in assessing whether a modification of financial liabilities is substantial or not. The terms are considered substantially different if the present value of the cash flows under the new terms, including any fees paid net of any fees received and discounted using the original effective interest rate, is at least 10% different from the present value of the remaining cash flows of the original financial liability. However, under certain circumstances, modification or exchange of a financial liability may still be considered substantial, even where the present value of the cash flows under the new terms is less than 10% different from the present value of the remaining cash flows of the original financial liability. There may be situations where the modification of the financial liability is so fundamental that immediate derecognition of the original financial liability is appropriate (e.g., restructuring a financial liability to include an embedded equity component).

When an existing financial liability is replaced by another from the same lender on substantially different terms, or the terms of an existing liability are substantially modified, such an exchange or modification is treated as a derecognition of the original liability and the recognition of a new liability. The difference between the carrying value of the original financial liability and the fair value of the new liability is recognized in profit or loss.

When the exchange or modification of the existing financial liability is not considered as substantial, the Company recalculates the gross carrying amount of the financial liability as the present value of the renegotiated or modified contractual cash flows discounted at the original EIR and recognizes a modification gain or loss in profit or loss.

If modification of terms is accounted for as an extinguishment, any costs or fees incurred are recognized as part of the gain or loss on the extinguishment. If the modification is not accounted for as an extinguishment, any costs or fees incurred adjust the carrying amount of the financial instrument and are amortized over the remaining term of the modified financial instrument.

Classification of Financial Instruments Between Liability and Equity

A financial instrument is classified as liability if it provides for a contractual obligation to:

- deliver cash or another financial asset to another entity;
- exchange financial assets or financial liabilities with another entity under conditions that are potentially unfavorable to the Company; or
- satisfy the obligation other than by the exchange of a fixed amount of cash or another financial asset for a fixed number of own equity shares.

If the Company does not have an unconditional right to avoid delivering cash or another financial asset to settle its contractual obligation, the obligation meets the definition of a financial liability.

The components of issued financial instruments that contain both liability and equity elements are accounted for separately, with the equity component being assigned the residual amount after deducting from the instrument as a whole the amount separately determined as the fair value of the liability component on the date of issue.

Offsetting Financial Instruments

Financial assets and financial liabilities are offset with the net amount reported in the Parent Company statement of financial position if, and only if, there is a currently enforceable legal right to offset the recognized amounts and there is an intention to settle on a net basis, or to realize the asset and settle the liability simultaneously. The Company assesses that it has a currently enforceable right of offset if the right is not contingent on a future event, and is legally enforceable in the normal course of business, event of default, and event of insolvency or bankruptcy of the Company and all of the counterparties.



Inventories

Inventories are valued at the lower of cost and net realizable value (NRV). Cost is determined using the moving average method. NRV of inventories that are for sale is the selling price in the ordinary course of business, less the cost of marketing and distribution. NRV of inventories not held for sale is the current replacement cost.

Other Current Assets

Restricted Cash. Restricted cash pertains to funds intended for debt repayment and is not available for any disbursement transactions other than its specified purpose.

Creditable Withholding Taxes (CWT). CWT represents the amount withheld by the Company's customers in relation to its revenues. These are recognized upon collection of the related billings and are utilized as tax credits against income tax due as allowed by the Philippine taxation laws and regulations.

Advances to Suppliers. Advances to suppliers represent advanced payments on goods to be received or services to be incurred in connection with the Company's operations and are generally applied to acquisition of inventories and fixed assets and availment of services and others within the next financial year.

Preproduction Expenses. Preproduction expenses represent costs incurred prior to the airing of the programs or episodes. These costs include talent fees of artists and production staff and other costs directly attributable to production of programs. These are charged to expense upon airing of the related program or episodes. Costs related to previously taped episodes determined not to be aired are charged to expense.

Prepayments. Prepayments are carried at cost and are amortized on a straight line basis over the period of expected usage, which is equal to or less than 12 months or within the normal operating cycle.

<u>Investments in Subsidiaries</u>, <u>Joint Ventures and Associates</u>

Investments in subsidiaries (entities over which the Company has control), joint ventures (entities over which the Company has joint control) and associates (entities over which the Company has significant influence and which are neither subsidiaries nor joint ventures) are accounted for under the cost method of accounting in the Company financial statements. The investments are carried in the Company statements of financial position at cost, less any impairment in value. The Company recognizes income from the investments only to the extent that the Company receives distributions from accumulated profits of the subsidiaries, joint ventures and associates arising after the date of acquisition. Distributions received in excess of such profits are regarded as recovery of investment and are recognized as a reduction of the cost of the investment.

Noncurrent Assets Held for Sale

Noncurrent assets is classified as held for sale if their carrying amounts will be recovered principally through a sale transaction rather than through continuing use. Non-current assets classified as held for sale are measured at the lower of their carrying amount and fair value less costs to sell. Costs to sell are the incremental costs directly attributable to the disposal of an asset, excluding finance costs and income tax expense.

The criteria for held for sale classification is regarded as met only when the sale is highly probable, and the asset or disposal group is available for immediate sale in its present condition. Actions required to complete the sale should indicate that it is unlikely that significant changes to the sale will



be made or that the decision to sell will be withdrawn. Management must be committed to the plan to sell the asset and the sale expected to be completed within one year from the date of the classification.

Property, plant and equipment and intangible assets are not depreciated or amortized once classified as held for sale. Assets and liabilities classified as held for sale are presented separately as current items in the statement of financial position.

Property and Equipment

Property and equipment, except land, are carried at cost (including capitalized interest), excluding the costs of day-to-day servicing, less accumulated depreciation, amortization and any impairment in value. Such cost includes the cost of replacing part of such property and equipment when that cost is incurred if the recognition criteria are met. Land is stated at cost, which includes initial purchase price and other cost directly attributable in bringing such asset to its working condition, less any impairment in value.

When each major inspection is performed, its cost is recognized in the carrying amount of the property and equipment as a replacement if the recognition criteria are satisfied.

The Company's policy is to classify right-of-use assets as part of property and equipment. The Company recognizes right-of-use assets at the commencement date of the lease (i.e., the date the underlying asset is available for use). Right-of-use assets are initially measured at cost, less any accumulated depreciation and impairment losses, and adjusted for any remeasurement of lease liabilities. The initial cost of right-of-use assets includes the amount of lease liabilities recognized, initial direct costs incurred, lease payments made at or before the commencement date less any lease incentives received and estimate of costs to be incurred by the lessee in dismantling and removing the underlying asset, restoring the site on which it is located or restoring the underlying asset to the condition required by the terms and conditions of the lease, unless those costs are incurred to produce inventories.

Unless the Company is reasonably certain to obtain ownership of the leased asset at the end of the lease term, the recognized right-of-use assets are depreciated on a straight-line basis over the shorter of their estimated useful life and lease term. Right-of-use assets are subject to impairment.

Depreciation and amortization are computed on a straight-line method over the following useful lives of property and equipment:

Asset Type	Number of Years
Land improvements	5 to 10
Right-of-use assets	5 to 9
Buildings and improvements	10 to 40
Towers, transmission, television, radio, movie	
and auxiliary equipment	5 to 20
Other equipment	3 to 10

The property and equipment's residual values, useful lives and method of depreciation and amortization are reviewed, and adjusted if appropriate, at each financial reporting date.

Construction in-progress represents equipment under installation and building under construction and is stated at cost, which includes cost of construction and other direct costs. Construction in-progress is not depreciated until such time that the relevant assets are completed and become available for operational use.



An item of property and equipment is derecognized upon disposal or when no future economic benefits are expected from its use or disposal. Any gain or loss arising on derecognition of the asset (calculated as the difference between the net disposal proceeds and the carrying amount of the asset) is included in the Company statement of income in the year the asset is derecognized.

Investment Property

Investment property, which pertains to land held for capital appreciation, is measured at cost, including transaction costs, less any impairment in value. The carrying amount includes the cost of replacing part of an existing investment property at the time the cost is incurred if the recognition criteria are met, and excludes day-to-day servicing of an investment property. Land is stated at cost, less any impairment in value.

Transfers are made to or from investment property only when there is a change in use. For a transfer from investment property to owner-occupied property, the deemed cost for subsequent accounting is the carrying value at the date of change in use. If owner-occupied property becomes an investment property, the Company accounts for such property in accordance with the policy stated under "Property and equipment" account up to the date of change in use.

Investment properties are derecognized when either they have been disposed of or when the investment property is permanently withdrawn from use and no future economic benefit is expected from its disposal. Any gains or losses on the retirement or disposal of an investment property are recognized in the Company statement of income in the year of retirement or disposal.

Intangible Assets

Intangible assets acquired separately are measured on initial recognition at cost. If payment for an intangible asset is deferred beyond normal credit terms, its cost is the cash price equivalent. The difference between this amount and the total payments is recognized as interest expense over the period of credit. The useful lives of intangible assets are assessed to be either finite or indefinite. Following initial recognition, intangible assets are carried at cost less any accumulated amortization in the case of intangible assets with finite lives, and any accumulated impairment losses. Intangible assets with finite lives are amortized over the useful economic life and assessed for impairment whenever there is an indication that the intangible asset may be impaired. The amortization period and method for an intangible asset with a finite useful life are reviewed at least at each financial reporting date. Changes in the expected useful life or the expected pattern of consumption of future economic benefits embodied in the asset is accounted for by changing the amortization period or method, as appropriate, and treated as changes in accounting estimates. The amortization of intangible assets with finite lives is recognized in the Company statement of income in the expense category consistent with the function of the intangible asset.

Intangible assets with indefinite useful lives are tested for impairment annually or more frequently if an indication of impairment exists either individually or at the cash-generating unit level. Such intangibles are not amortized. Intangible asset with an indefinite life is reviewed annually to determine whether indefinite life assessment continues to be supportable. If not, the change in the useful life assessment from indefinite to finite is made on a prospective basis.



Amortization of program rights is computed on a straight-line method over the following methods:

Category	Current Policy
Specific run with specific terms	
Multiple runs with specific terms	For fixed term program and film rights, amortized on a straight- line basis over the license term as indicated in the contract,
Multiple runs with indefinite start date of license term	regardless if program and film right is aired or not.
Perpetual rights	For perpetuity program and film rights, amortized on a straight-line basis at the beginning of the term as indicated in the contract, regardless if the program and film right is aired or not, and shall run over a period of 15 years from the start of amortization.

Tax Credits

Tax credits from government airtime sales availed under Presidential Decree (PD) No. 1362 are recognized in the books upon actual airing of government commercials and advertisements. These are included under "Other noncurrent assets" account in the Company statement of financial position.

<u>Impairment of Nonfinancial Assets</u>

The Company assesses at each financial reporting date whether there is an indication that property and equipment, investment property, program rights, tax credits and investments in subsidiaries, joint ventures and associates may be impaired. If any such indication exists, or when annual impairment testing for an asset is required, the Company makes an estimate of the asset's recoverable amount. An asset's recoverable amount is the higher of an asset's or cash-generating unit's fair value, less cost to sell and its value in use and is determined for an individual asset, unless the asset does not generate cash inflows that are largely independent of those from other assets or groups of assets. Where the carrying amount of an asset exceeds its recoverable amount, the asset is considered impaired and is written down to its recoverable amount. In assessing value in use, the estimated future cash flows are discounted to their present value using a pre-tax discount rate that reflects current market assessments of the time value of money and the risks specific to the asset. Impairment losses are recognized in the Company statement of income in those expense categories consistent with the function of the impaired asset.

An assessment is made at each financial reporting date as to whether there is any indication that previously recognized impairment losses may no longer exist or may have decreased. If such indication exists, the recoverable amount is estimated.

A previously recognized impairment loss is reversed only if there has been a change in the estimates used to determine the asset's recoverable amount since the last impairment loss was recognized. If that is the case, the carrying amount of the asset is increased to its recoverable amount. The increased amount cannot exceed the carrying amount that would have been determined, net of depreciation and amortization, had no impairment loss been recognized for the asset in prior years. Such reversal is recognized in the Company statement of income. After such a reversal, the depreciation and amortization are adjusted in future periods to allocate the asset's revised carrying amount, less any residual value, on a systematic basis over its remaining useful life.

Paid-in Capital

The Company has issued par value capital stock that is classified as equity. Incremental costs directly attributable to the issuance of new capital stock are shown in equity as a deduction, net of tax, from the proceeds.



When the Company issues its par value shares, the proceeds shall be credited to the "Capital stock" account in the Company financial statements to the extent of the par value, with any excess being reflected as "Additional paid-in capital" in the Company statement of financial position.

Where the Company purchases its capital stock and PDRs issued by ABS-CBN Holdings that are convertible to the Company's common shares (recorded as "Treasury shares and PDRs convertible to common shares" account in the Company statement of financial position), the consideration paid, including any directly attributable incremental costs (net of applicable taxes) is deducted from equity until the shares are cancelled or reissued. Where such shares are subsequently reissued, any consideration received, net of any directly attributable incremental transaction costs and the related tax effects, is included in equity.

Share-based Payment Transactions

Employees and talents (including directors) of the Company receive remuneration in the form of share-based payment transactions from the Company and Lopez Holdings Corporation (Lopez Holdings), a commonly-controlled entity, whereby eligible participants render services as consideration for equity instruments (equity-settled transactions). Selected key employees of the Company, also receive remuneration in the form of share-based payment transactions, whereby the Company incurs a liability to pay cash (cash-settled transactions) to the employees in consideration for their services rendered.

Equity-settled Transactions. The cost of equity-settled transactions received from Lopez Holdings is measured by reference to the fair value of the stock options at the date the option is granted. The fair value is determined using the Black-Scholes-Merton Option Pricing Model. In valuing equity-settled transactions, no account is taken of any performance conditions, other than conditions linked to the price of the shares subjected of Lopez Holdings ("market conditions") and non-vesting conditions, if applicable.

The cost of equity-settled transactions is recognized, together with a corresponding increase in "Share-based payment plan" account in equity, over the period in which the performance and/or service conditions are fulfilled (the vesting period).

The cumulative expense recognized for equity-settled transactions at each financial reporting date until the vesting date reflects the extent to which the vesting period has expired and the best estimate of the number of equity instruments that will ultimately vest at that date. The current income or expense charges in "Personnel expenses", under "General and administrative expenses" account in the Company statement of income, represent the movement in cumulative expense recognized as of financial reporting date.

No expense is recognized for awards that do not ultimately vest.

When the terms of an equity-settled transaction award are modified, the minimum expense recognized is the expense as if the terms had not been modified, if the original terms of the award are met. An additional expense is recognized for any modification that increases the total fair value of the share-based payment transaction, or is otherwise beneficial to the employee as measured at the date of modification.

When an equity-settled award is cancelled with payment, it is treated as if it vested on the date of cancellation, and any expense not yet recognized for the award is recognized immediately. This includes any award where non-vesting conditions within the control of either the entity or the employee are not met. However, if a new award is substituted for the cancelled award, and designated as a replacement award on the date that it is granted, the cancelled and new awards are



treated as if they were a modification of the original award, as described in the previous paragraph. There is no reversal of cost already charged after vesting of equity-settled transactions, only transfers between components of equity.

Cash-settled Transactions. The cost of liability from the cash-settled transactions for notional shares allocated to selected key employees is measured by reference to the market price of the Company's share as at financial reporting date. At each financial reporting date between the grant date and settlement, the liability recognized is the fair value of the award at that date multiplied by the expired portion of the vesting period. All changes in the liability are recognized in profit or loss for the period.

Retained Earnings (Deficit)

Retained earnings consists of appropriated and unappropriated balances. Appropriated retained earnings are restricted for specific purposes and/or not available for dividend declaration. Unappropriated retained earnings (deficit) are not restricted and include the cumulative balance of net income or loss, any dividend distributions, prior period adjustments and any changes in accounting policy. Deficit is not an asset but is a deduction from equity.

Revenue Recognition

Revenue from contracts with customers is recognized when control of the goods or services are transferred to the customer at an amount that reflects the consideration to which the Company expects to be entitled in exchange for those goods or services, excluding amounts collected on behalf of third parties. The Company assesses its revenue arrangements against specific criteria to determine if it is acting as principal or agent.

Revenue is recognized when the Company satisfies a performance obligation by transferring a promised good or service to the customer, which is when the customer obtains control of the good or service. A performance obligation may be satisfied at a point in time or over time. The amount of revenue recognized is the amount allocated to the satisfied performance obligation.

The disclosures of significant accounting judgments, estimates and assumptions relating to revenue from contracts with customers are provided in Note 3.

The following specific recognition criteria must also be met before revenue is recognized:

Advertising revenue. Revenue is recognized at a point in time upon airing of the advertisements. The Company uses the cost per individual rating point (CPIRP) pricing scheme. The scheme provides that the advertising spots sold will be computed using a multiplier based on the actual rating point of the spot aired as provided by a third party measurement company.

The Company receives non-cash considerations (such as program materials, merchandise or services) from certain customers in exchange for advertising time. The fair value of such non-cash considerations received from the customers is included in the transaction price and measured upon airing of the advertisement.

The Company applies the requirements of PFRS 13, *Fair Value Measurement*, in measuring the fair value of the non-cash considerations. If the fair value cannot be reasonably estimated, the non-cash consideration is measured indirectly by reference to the stand-alone selling price of the advertisements when aired.



Industry rules allow ABS-CBN to sell up to 18 minutes of commercial spots per hour of television programming. These spots are sold mainly through advertising agencies which act as the buying agents of advertisers, and to a lesser extent, directly to advertisers.

Incentives, which include volume discounts for large quantities of telecast order, are recognized upon airing.

Payments received before broadcast (pay before broadcast) represent customer deposits, which are recognized as revenue upon airing of related advertisements. These are included in the Company statement of financial position as part of "Contract liabilities".

Online ads. Revenue from online advertisement (ad sales) is recognized at a point in time when advertisements are viewed/interacted with by target customers.

Subscription revenue. Subscription revenue is recognized over the subscription period in accordance with the terms of the subscription agreements.

Royalty income. Royalty income is recognized at a point in time upon rendering of service based on the terms of the agreement. It includes income from the Company's share in fees from endorsements and other external services of its talents equivalent to 10% of gross receipts.

Ancillary rights. Ancillary rights pertain to income from TV or film rights which are recognized on the dates the films are permitted to be publicly shown.

Sale of goods. Sale of goods is recognized when delivery has taken place and control has been transferred. These are stated net of sales discounts.

Admission revenue. Admission revenue and ticket sales are recognized at a point in time when tickets are used or expired.

Other revenue. Other revenue, which includes short-messaging-system/text-based revenue, is recognized at a point in time upon delivery of content.

Other Income

Other income is recognized when the services are rendered or goods are delivered.

- a. Dividends are recognized when the shareholders' right to receive payment is established.
- b. Management fees are recognized based on the terms of the management agreement.
- c. Rental income is recognized as income on a straight-line basis over the lease term.
- d. Intercompany revenue is recognized when services have been rendered.
- e. Interest income is recognized on a time proportion basis that reflects the effective yield on the asset.

Contract Balances

Trade Receivables. A receivable represents the Company's right to an amount of consideration that is unconditional (i.e., only the passage of time is required before payment of the consideration is due). Refer to the accounting policies of Financial Instruments section.

Contract Assets. A contract asset is the right to consideration in exchange for goods or services transferred to the customer. If the Company performs by transferring goods or services to a customer before the customer pays consideration or before payment is due, a contract asset is recognized for the earned consideration that is conditional.



Contract Liabilities. A contract liability is the obligation to transfer goods or services to a customer for which the Company has received consideration (or an amount of consideration is due) from the customer. If a customer pays consideration before the Company transfers goods or services to the customer, a contract liability is recognized when the payment is made or the payment is due, whichever is earlier. Contract liabilities are recognized as revenue when the Company performs under the contract.

Incremental Costs to Obtain a Contract

The Company incurs certain incremental costs to obtain a contract with a customer that would not have been incurred if the contract had not been entered into. These are recognized as incremental costs of obtaining a contract and are capitalized as an asset if the costs are expected to be recoverable. These costs are amortized on a systematic basis that is consistent with the Company's transfer of the related goods or services to the customer. The Company applies the practical expedient to immediately expense contract costs that are expected to be amortized within one year or less.

Costs incurred prior to obtaining contract with customer are not capitalized but are expensed as incurred.

Capitalized contract costs are subject to an impairment assessment at the end of each reporting period. Impairment losses are recognized in profit or loss.

Cost and Expense Recognition

Costs and expenses are decreases in economic benefits during the accounting period in the form of outflows or decrease of assets or incurrence of liabilities that result in decreases in equity, other than those relating to distribution to equity participants. Costs and expenses other than those with specific policies are recognized in the Company statement of income in the year these are incurred.

Leases

The Company assesses at contract inception whether a contract is, or contains, a lease. That is, if the contract conveys the right to control the use of an identified asset for a period of time in exchange for consideration. The Company applies a single recognition and measurement approach for all leases, except for short-term leases and leases of low-value assets.

Company as a Lessee

The Company recognizes lease liabilities to make lease payments and right-of-use assets representing the right to use the underlying assets.

Lease liability. At the commencement date of the lease, the Company recognizes lease liabilities measured at the present value of lease payments to be made over the lease term. The lease payments include fixed payments (including in substance fixed payments) less any lease incentives receivable, variable lease payments that depend on an index or a rate, and amounts expected to be paid under residual value guarantees. The lease payments also include the exercise price of a purchase option reasonably certain to be exercised by the Company and payments of penalties for terminating a lease, if the lease term reflects the Company exercising the option to terminate. The variable lease payments that do not depend on an index or a rate are recognized as expense in the period on which the event or condition that triggers the payment occurs.

In calculating the present value of lease payments, the Company uses the incremental borrowing rate at the lease commencement date if the interest rate implicit in the lease is not readily determinable. After the commencement date, the amount of lease liabilities is increased to reflect the accretion of interest and reduced for the lease payments made. In addition, the carrying amount of lease liabilities



is remeasured if there is a modification, a change in the lease term, a change in the in-substance fixed lease payments or a change in the assessment to purchase the underlying asset.

Short-term leases. The Company applies the short-term lease recognition exemption to its short-term leases, mostly relating to equipment (i.e., those leases that have a lease term of 12 months or less from the commencement date and do not contain a purchase option). Lease payments on short-term leases are recognized as expense on a straight-line basis over the lease term.

Company as Lessor.

Leases where the Company does not transfer substantially all the risk and benefits of ownership of the asset are classified as operating lease. Initial direct cost incurred in negotiating and arranging an operating lease are added to the carrying amount of the leased asset and recognized over the lease term on the same bases as rental income.

Provisions

Provisions are recognized when the Company has a present obligation (legal or constructive) as a result of a past event, it is probable that an outflow of resources embodying economic benefits will be required to settle the obligation and a reliable estimate can be made of the amount of the obligation. If the effect of the time value of money is material, provisions are determined by discounting the expected future cash flows at a pre-tax rate that reflects current market assessments of the time value of money and, where appropriate, the risks specific to the liability.

Where discounting is used, the increase in the provision due to the passage of time is recognized as an interest expense.

Borrowing Costs

Borrowing costs are capitalized if they are directly attributable to the acquisition, construction or production of a qualifying asset. Qualifying assets are assets that necessarily take a substantial period of time to get ready for its intended use or sale. To the extent that funds are borrowed specifically for the purpose of obtaining a qualifying asset, the amount of borrowing costs eligible for capitalization on that asset shall be determined as the actual borrowing costs incurred on that borrowing during the year, less any investment income on the temporary investment of those borrowings. To the extent that funds are borrowed generally and used for the purpose of obtaining a qualifying asset, the amount of borrowing costs eligible for capitalization shall be determined by applying a capitalizable rate to the expenditures on that asset. The capitalization rate shall be the weighted average of the borrowing costs applicable to borrowings that are outstanding during the year, other than borrowings made specifically for the purpose of obtaining a qualifying asset. The amount of borrowing costs capitalized during the year shall not exceed the amount of borrowing costs incurred during that year.

Capitalization of borrowing costs commences when the activities necessary to prepare the asset for intended use are in progress and expenditures and borrowing costs are being incurred. Borrowing costs are capitalized until the asset is available for their intended use. If the resulting carrying amount of the asset exceeds its recoverable amount, an impairment loss is recognized. Borrowing costs include interest charges and other costs incurred in connection with the borrowing of funds, as well as exchange differences arising from foreign currency borrowings used to finance these projects, to the extent that they are regarded as an adjustment to interest costs.

All other borrowing costs are expensed as incurred in the year in which they occur.

Pension Costs and Other Employee Benefits

The Company has a funded defined benefit pension plan. The cost of providing benefits under the defined benefit plan is determined by using the projected unit credit actuarial valuation method.



Defined Benefit Pension Plans. The net defined benefit liability or asset is the aggregate of the present value of the defined benefit obligation at the end of the reporting period reduced by the fair value of plan assets (if any), adjusted for any effect of limiting a net defined benefit asset to the asset ceiling. The asset ceiling is the present value of any economic benefits available in the form of refunds from the plan or reductions in future contributions to the plan.

Defined benefit costs comprise the following:

- Service cost
- Net interest on the net defined benefit obligation or asset
- Remeasurements of net defined benefit obligation or asset

Service costs which include current service costs, past service costs and gains or losses on nonroutine settlements are recognized as part of costs and expenses in the Company statement of income. Past service costs are recognized when plan amendment or curtailment occurs. These amounts are calculated periodically by independent qualified actuaries.

Net interest on the net defined benefit obligation or asset is the change during the period in the net defined benefit obligation or asset that arises from the passage of time, which is determined by applying the discount rate based on government bonds to the net defined benefit liability or asset. Net interest on the net defined benefit obligation or asset is recognized under costs and expenses in the Company statement of income.

Remeasurements comprising actuarial gains and losses, return on plan assets and any change in the effect of the asset ceiling (excluding net interest on defined benefit obligation) are recognized immediately in OCI in the period in which they arise and subsequently transferred to retained earnings. Remeasurements are not reclassified to profit or loss in subsequent periods.

Plan assets are assets that are held by a long-term employee benefit fund. Fair value of plan assets is based on market price information. When no market price is available, the fair value of plan assets is estimated by discounting expected future cash flows using a discount rate that reflects both the risk associated with the plan assets and the maturity or expected disposal date of those assets (or, if they have no maturity, the expected period until the settlement of the related obligations).

If the fair value of the plan assets is higher than the present value of the defined benefit obligation, the measurement of the resulting defined benefit asset is limited to the present value of economic benefits available in the form of refunds from the plan or reductions in future contributions to the plan.

The Company's right to be reimbursed of some or all of the expenditure required to settle a defined benefit obligation is recognized as a separate asset at fair value when and only when reimbursement is virtually certain.

Termination Benefit. Termination benefits are employee benefits provided in exchange for the termination of an employee's employment before the normal retirement date as a result of either an entity's decision or an employee's decision to accept an offer of benefits in exchange for the termination of employment.

A liability and expense for a termination benefit is recognized at the earlier of when the entity can no longer withdraw the offer of those benefits and when the entity recognizes related restructuring costs. Initial recognition and subsequent changes to termination benefits are measured in accordance with the nature of the employee benefit, as either post-employment benefits, short-term employee benefits, or other long-term employee benefits.



Employee Leave Entitlement. Employee entitlements to annual leave are recognized as a liability when they are accrued to the employees. The undiscounted liability for leave expected to be settled wholly before 12 months after the end of the annual reporting period is recognized for services rendered by employees up to the end of the reporting period. Liability for leaves expected to be settled beyond 12 months are recognized as part of the noncurrent portion of other employee benefits liability and measured at the present value of the benefit as at financial reporting date.

Taxes

Current Tax. Current tax assets and liabilities for the current and prior periods are measured at the amount expected to be recovered from or paid to the tax authorities. The tax rates and tax laws used to compute the amount are those that are enacted or substantively enacted as at financial reporting date.

Current tax relating to items recognized directly in equity is recognized in equity and not in the Company statement of income.

Deferred Tax. Deferred tax is provided, using the liability method, on all temporary differences at financial reporting date between the tax bases of assets and liabilities and their carrying amounts for financial reporting purposes.

Deferred tax liabilities are recognized for all taxable temporary differences, including asset revaluations. Deferred tax assets are recognized for all deductible temporary differences and carryforward benefits of unused tax credits from excess minimum corporate income tax (MCIT) over the regular corporate income tax (RCIT) and unused net operating loss carryover (NOLCO), to the extent that it is probable that sufficient future taxable profit will be available against which the deductible temporary differences and carryforward benefits of unused tax credits from excess MCIT over RCIT and unused NOLCO can be utilized. Deferred tax, however, is not recognized when it arises from the initial recognition of an asset or liability in a transaction that is not a business combination and, at the time of the transaction, affects neither the accounting nor taxable profit.

Deferred tax liabilities are not provided on nontaxable temporary differences associated with investments in domestic subsidiaries and associates. With respect to investments in other subsidiaries and associates, deferred tax liabilities are recognized except where the timing of the reversal of the temporary difference can be controlled and it is probable that the temporary difference will not reverse in the foreseeable future.

The carrying amount of deferred tax assets is reviewed at each financial reporting date and reduced to the extent that it is no longer probable that sufficient future taxable profit will be available to allow all or part of the deferred tax assets to be utilized. Unrecognized deferred tax assets are reassessed at each financial reporting date and are recognized to the extent that it has become probable that sufficient future taxable profit will allow the deferred tax to be recovered.

Deferred tax assets and liabilities are measured at the tax rates that are expected to apply in the period when the asset is realized or the liability is settled, based on tax rates and tax laws that have been enacted or substantively enacted as at financial reporting date.

Deferred tax relating to items recognized outside profit or loss is recognized in correlation to the underlying transaction either in OCI or directly in equity, and not in the Company statement of income.

Deferred tax assets and liabilities are offset, if a legally enforceable right exists to offset current tax assets against current tax liabilities and the deferred taxes relate to the same taxable entity and the same tax authority.



Value-added Tax (VAT). Revenue, expenses and assets are recognized net of the amount of VAT, if applicable.

- When VAT from sales of goods and/or services (output VAT) exceeds VAT passed on from purchases of goods or services (input VAT), the excess is recognized as payable under "Trade and other payables" account in the Company statement of financial position.
- When VAT passed on from purchases of goods or services (input VAT) exceeds VAT from sales of goods and/or services (output VAT), the excess is recognized as an asset under "Other current assets" account in the Company statement of financial position to the extent of the recoverable amount.

Contingencies

Contingent liabilities are not recognized in the Company financial statements. These are disclosed in the notes to Company financial statements unless the possibility of an outflow of resources embodying economic benefits is remote. Contingent assets are not recognized in the Company financial statements but are disclosed in the notes to Company financial statements when an inflow of economic benefits is probable.

Events after Financial Reporting Date

Any event after financial reporting date that provides additional information about the Company's financial position at financial reporting date (adjusting events) are reflected in the Company financial statements. Events after financial reporting date that are not adjusting events are disclosed in the notes to the Company financial statements, when material.

Segment Reporting

For management purposes, ABS-CBN Corporation and Subsidiaries' (collectively referred to as the "Group") operating businesses are organized and managed separately into four (4) business activities. Such business segments are the bases upon which the Group reports its operating segment information. The Group operates in three (3) geographical areas where it derives its revenue. Financial information on segment reporting is presented in Note 33.

Earnings (loss) Per Share (EPS) attributable to the Equity Holders of the Company

Basic EPS amounts are calculated by dividing the net income attributable to common equity holders (net income adjusted for dividends on preferred shares) by the weighted average number of common shares outstanding (net of treasury shares and PDRs) during the year, with retroactive adjustments for any stock dividends and stock split.

Diluted EPS amounts are computed in the same manner, adjusted for the dilutive effect of any potential common shares. As the Company has no dilutive potential common shares outstanding, basic and diluted EPS are stated at the same amount.

Future Changes in Accounting Policies

The standards, amendments and interpretations that are issued, but not yet effective as at December 31, 2021 are disclosed in the following section. The Company intends to adopt these standards, if applicable, when these become effective. Except as otherwise stated, the Company does not expect the adoption of the applicable new and amended PFRS to have a significant impact on the Company financial statements.



Effective beginning on or after January 1, 2022

• Amendments to PFRS 3, Reference to the Conceptual Framework

The amendments are intended to replace a reference to the Framework for the Preparation and Presentation of Financial Statements, issued in 1989, with a reference to the Conceptual Framework for Financial Reporting issued in March 2018 without significantly changing its requirements. The amendments added an exception to the recognition principle of PFRS 3, *Business Combinations* to avoid the issue of potential 'day 2'gains or losses arising for liabilities and contingent liabilities that would be within the scope of PAS 37, *Provisions, Contingent Liabilities and Contingent Assets* or Philippine-IFRIC 21, *Levies*, if incurred separately. At the same time, the amendments add a new paragraph to PFRS 3 to clarify that contingent assets do not qualify for recognition at the acquisition date.

• Amendments to PAS 16, Plant and Equipment: Proceeds before Intended Use

The amendments prohibit entities deducting from the cost of an item of property, plant and equipment, any proceeds from selling items produced while bringing that asset to the location and condition necessary for it to be capable of operating in the manner intended by management. Instead, an entity recognizes the proceeds from selling such items, and the costs of producing those items, in profit or loss.

■ Amendments to PAS 37, Onerous Contracts – Costs of Fulfilling a Contract

The amendments specify which costs an entity needs to include when assessing whether a contract is onerous or loss-making. The amendments apply a "directly related cost approach". The costs that relate directly to a contract to provide goods or services include both incremental costs and an allocation of costs directly related to contract activities. General and administrative costs do not relate directly to a contract and are excluded unless they are explicitly chargeable to the counterparty under the contract.

- Annual Improvements to PFRSs 2018-2020 Cycle
 - Amendments to PFRS 1, First-time Adoption of Philippines Financial Reporting Standards, Subsidiary as a first-time adopter

The amendment permits a subsidiary that elects to apply paragraph D16(a) of PFRS 1 to measure cumulative translation differences using the amounts reported by the parent, based on the parent's date of transition to PFRS. This amendment is also applied to an associate or joint venture that elects to apply paragraph D16(a) of PFRS 1.

- Amendments to PFRS 9, Financial Instruments, Fees in the "10 per cent" test for derecognition of financial liabilities

The amendment clarifies the fees that an entity includes when assessing whether the terms of a new or modified financial liability are substantially different from the terms of the original financial liability. These fees include only those paid or received between the borrower and the lender, including fees paid or received by either the borrower or lender on the other's behalf. An entity applies the amendment to financial liabilities that are modified or exchanged on or after the beginning of the annual reporting period in which the entity first applies the amendment.



- Amendments to PAS 41, Agriculture, Taxation in fair value measurements

The amendment removes the requirement in paragraph 22 of PAS 41 that entities exclude cash flows for taxation when measuring the fair value of assets within the scope of PAS 41.

Effective beginning on or after January 1, 2023

• Amendments to PAS 12, Deferred Tax related to Assets and Liabilities arising from a Single Transaction

The amendments narrow the scope of the initial recognition exception under PAS 12, so that it no longer applies to transactions that give rise to equal taxable and deductible temporary differences.

The amendments also clarify that where payments that settle a liability are deductible for tax purposes, it is a matter of judgement (having considered the applicable tax law) whether

such deductions are attributable for tax purposes to the liability recognized in the financial statements (and interest expense) or to the related asset component (and interest expense).

Amendments to PAS 8, Definition of Accounting Estimates

The amendments introduce a new definition of accounting estimates and clarify the distinction between changes in accounting estimates and changes in accounting policies and the correction of errors. Also, the amendments clarify that the effects on an accounting estimate of a change in an input or a change in a measurement technique are changes in accounting estimates if they do not result from the correction of prior period errors.

Amendments to PAS 1 and PFRS Practice Statement 2, Disclosure of Accounting Policies

The amendments provide guidance and examples to help entities apply materiality judgements to accounting policy disclosures. The amendments aim to help entities provide accounting policy disclosures that are more useful by:

- o Replacing the requirement for entities to disclose their 'significant' accounting policies with a requirement to disclose their 'material' accounting policies, and
- Adding guidance on how entities apply the concept of materiality in making decisions about accounting policy disclosures

The amendments to the Practice Statement provide non-mandatory guidance. Meanwhile, the amendments to PAS 1 are effective for annual periods beginning on or after January 1, 2023. Early application is permitted as long as this fact is disclosed. The amendments are not expected to have a material impact on the Company.

Effective beginning on or after January 1, 2024

Amendments to PAS 1, Classification of Liabilities as Current or Non-current

The amendments clarify paragraphs 69 to 76 of PAS 1, *Presentation of Financial Statements*, to specify the requirements for classifying liabilities as current or non-current. The amendments clarify:

- O What is meant by a right to defer settlement
- o That a right to defer must exist at the end of the reporting period



- That classification is unaffected by the likelihood that an entity will exercise its deferral right
- O That only if an embedded derivative in a convertible liability is itself an equity instrument would the terms of a liability not impact its classification

The amendments are effective for annual reporting periods beginning on or after January 1, 2023 and must be applied retrospectively. However, in November 2021, the International Accounting Standards Board (IASB) tentatively decided to defer the effective date to no earlier than January 1, 2024.

Effective beginning on or after January 1, 2025

PFRS 17, Insurance Contracts

PFRS 17 is a comprehensive new accounting standard for insurance contracts covering recognition and measurement, presentation and disclosure. Once effective, PFRS 17 will replace PFRS 4, *Insurance Contracts*. This new standard on insurance contracts applies to all types of insurance contracts (i.e., life, non-life, direct insurance and re-insurance), regardless of the type of entities that issue them, as well as to certain guarantees and financial instruments with discretionary participation features. A few scope exceptions will apply.

The overall objective of PFRS 17 is to provide an accounting model for insurance contracts that is more useful and consistent for insurers. In contrast to the requirements in PFRS 4, which are largely based on grandfathering previous local accounting policies, PFRS 17 provides a comprehensive model for insurance contracts, covering all relevant accounting aspects. The core of PFRS 17 is the general model, supplemented by:

- A specific adaptation for contracts with direct participation features (the variable fee approach)
- o A simplified approach (the premium allocation approach) mainly for short-duration contracts

On December 15, 2021, the FRSC amended the mandatory effective date of PFRS 17 from January 1, 2023 to January 1, 2025. This is consistent with Circular Letter No. 2020-62 issued by the Insurance Commission which deferred the implementation of PFRS 17 by two (2) years after its effective date as decided by the IASB.

Deferred effectivity

• Amendments to PFRS 10, Consolidated Financial Statements, and PAS 28, Sale or Contribution of Assets between an Investor and its Associate or Joint Venture.

The amendments address the conflict between PFRS 10 and PAS 28 in dealing with the loss of control of a subsidiary that is sold or contributed to an associate or joint venture. The amendments clarify that a full gain or loss is recognized when a transfer to an associate or joint venture involves a business as defined in PFRS 3. Any gain or loss resulting from the sale or contribution of assets that does not constitute a business, however, is recognized only to the extent of unrelated investors' interests in the associate or joint venture.

On January 13, 2016, the Financial Reporting Standards Council deferred the original effective date of January 1, 2016 of the said amendments until the IASB completes its broader review of the research project on equity accounting that may result in the simplification of accounting for such transactions and of other aspects of accounting for associates and joint ventures.



The Company continues to assess the impact of the new and amended accounting standards and interpretations effective subsequent to December 31, 2021 financial statements. Additional disclosures required by these amendments will be included in the Company financial statements when these amendments are adopted.

3. Management's Use of Judgments, Estimates and Assumptions

The Company financial statements prepared under PFRSs require management to make judgments and estimates that affect amounts reported in the Company financial statements and related notes. Future events may occur which will cause the judgments and assumptions used in arriving at the estimates to change. The effects of any change in judgments and estimates are reflected in the Company financial statements as they become reasonably determinable.

Judgments and estimates are continually evaluated and are based on historical experience and other factors, including expectations of future events that are believed to be reasonable under the circumstances.

The Company based its assumptions and estimates on parameters available when the financial statements were prepared. Existing circumstances and assumptions about future developments, however, may change due to market changes or circumstances arising that are beyond the control of the Company. Such changes are reflected in the assumptions when they occur.

Judgments, key assumptions concerning the future, and other key sources of estimation uncertainty at the end of the reporting period, that have a significant risk of causing a material adjustment to the carrying amounts of assets and liabilities within the next reporting period are consistent with those applied in the most recent annual financial statements.

Indoments

In the process of applying the Company's accounting policies, management has made the following judgments, apart from those involving estimations, which have the most significant effect on the amounts recognized in the Company financial statements.

Going Concern Assessment

As discussed in Note 1, the Resolution significantly affected the Company's free-to-air business in the Philippines. This resulted in a net loss of \$\mathbb{P}6.2\$ billion and \$\mathbb{P}1.9\$ billion for the years ended December 31, 2021 and 2020, respectively, resulting in deficit amounting to \$\mathbb{P}1.65\$ billion as of December 31, 2021. The Parent Company's current assets amounted to \$\mathbb{P}11.3\$ billion and \$\mathbb{P}13.9\$ billion and current liabilities amounted to \$\mathbb{P}14.8\$ billion and \$\mathbb{P}25.3\$ billion as of December 31, 2021 and 2020, respectively. There are also several factors that can continue to significantly affect the planned activities of the Company to ensure the continuing operations of the Company, including the impact of COVID-19. These factors have affected and may continue to affect the Company's ability to settle its liabilities as they fall due within the next 12 months.

To mitigate the impact of the denial of the franchise application and of COVID-19:

- 1. The Company has and will continue to pursue partnerships with various reputable companies that will allow the Company to share its Free-to-Air produced content nationwide.
- 2. The Company continues to operate in other businesses that do not require a legislative franchise, such as, international licensing and distribution, digital and cable businesses, as well as, continue with the syndication of content through various streaming services.



- 3. The Company has adopted and continues to implement cost control measures, reducing general and administrative expenses (GAEX) or overhead, rationalizing capital expenditures, and streamlining its manpower requirements.
- 4. The Company continues to service its loan obligations with the banks in accordance with the standstill agreement.
- 5. The Company continues to explore and intends to pursue all available remedies and courses of action, and will comply with relevant legal, regulatory and contractual requirements, to be able to sustain its current and future business operations, which do not necessarily involve broadcast only.

After considering the events resulting from the Resolution and the responses of the Company to address these uncertainties, management assessed that the Company will be able to maintain its positive cash position and settle its liabilities as they fall due within 12 months from the end of the reporting period. Accordingly, the Company's financial statements are prepared on a going concern basis.

Recognition of Revenue from Contracts with Customers

The Company applied the following judgments that significantly affect the determination of the amount and timing of revenue from contracts with customers:

- a. *Principal versus Agent Consideration*. The Company enters into contracts with its customers. The Company determined that it controls the goods and services before they are transferred to customers, and it has the ability to direct their use. The following factors indicate that the Company controls the goods and services before they are being transferred to customers. Therefore, the Company determined that it is a principal in these contracts.
 - The Company is primarily responsible for fulfilling the promise to provide the specified goods and services.
 - The Company has inventory risk on the goods and services before these are transferred to the customer
 - The Company has discretion in establishing the prices for the other party's goods or services and, therefore, the benefit that the Company can receive from those goods or services is not limited. It is incumbent upon the Company to establish the price of its services to be offered to its customers.
 - The Company's consideration in these contracts is the entire consideration billed to the service provider.

Based on the foregoing, the Company is considered the principal in its contracts with its customers. It has the primary obligation to provide the services to them.

b. *Revenue Recognition*. The Company recognizes revenue over time or at a point in time depending on its evaluation of when the customer obtains control of the promised goods or services.

For licensing, judgment is exercised in determining whether the Company can recognize revenue outright or over the license period. The Company recognizes revenue over the license period if all of the following criteria are met; otherwise, revenue is recognized outright:

- the contract requires, or the customer reasonably expects, that the Company will undertake activities that significantly affect the intellectual property to which the customer has rights.
- the rights granted by the license directly expose the customer to any positive or negative effects of the Company's activities.
- those activities do not result in the transfer of a good or a service to the customer as those activities occur.



Revenues from other revenue streams are recognized at a point in time when control over goods or services is transferred.

Leases - Company as Lessee

Determination of lease term of contracts with renewal and termination options - Company as a lessee

The Company has several lease contracts that include extension and termination options. The Company applies judgement in evaluating whether it is reasonably certain whether or not to exercise the option to renew or terminate the lease. That is, it considers all relevant factors that create an economic incentive for it to exercise either the renewal or termination. After the commencement date, the Company reassesses the lease term if there is a significant event or change in circumstances that is within its control and affects its ability to exercise or not to exercise the option to renew or to terminate (e.g., construction of significant leasehold improvements or significant customization to the leased asset).

The Company does not include the renewal periods as part of the lease term for leases of office spaces and warehouses since these are not reasonably certain to be exercised considering that renewal of the lease terms are subject to mutual agreement of both parties. Furthermore, the periods covered by termination options are included as part of the lease term only when they are reasonably certain not to be exercised.

Estimates and Assumptions

The key assumptions concerning the future and other key sources of estimation at the financial reporting date that have a significant risk of causing a material adjustment to the carrying amounts of assets and liabilities within the next financial year are discussed below:

Allowance for ECL

- a. *Definition of Default and Credit-Impaired Financial Assets*. Under PFRS 9, the Company defines a financial instrument as in default, which is fully aligned with the definition of credit-impaired, when it meets one or more of the following criteria:
 - Quantitative Criteria. The borrower is generally more than 60 to 90 days past due on its contractual payments, which is consistent with the Company's definition of default.
 - Qualitative Criteria. The borrower meets unlikeliness to pay criteria, which indicates the borrower is in significant financial difficulty. These are instances where:
 - a. The borrower is experiencing financial difficulty or is insolvent;
 - b. The borrower is in breach of financial covenant(s); or
 - c. It is becoming probable that the borrower will enter bankruptcy or other financial reorganization.

The criteria above have been applied to all financial instruments held by the Company and are consistent with the definition of default used for internal credit risk management purposes. The default definition has been applied consistently to model the probability of default (PD), loss given default (LGD) and exposure at default (EAD) throughout the Company's ECL calculation.

b. Simplified Approach for Trade and Other Receivables. The Company uses a provision matrix to calculate ECLs for trade and other receivables. The provision rates are based on days past due for groupings of various customer segments that have similar loss patterns.

The provision matrix is initially based on the Company's historical observed default rates. The Company calibrates the matrix to adjust the historical credit loss experience with forward-looking information. At every financial reporting date, the historical observed default rates are updated and changes in the forward-looking estimates are analyzed.



The assessment of the correlation between historical observed default rates, forecast economic conditions and ECLs is a significant estimate. The amount of ECLs is sensitive to changes in circumstances and forecast economic conditions. The Company's historical credit loss experience and forecast of economic conditions may also not be representative of customer's actual default in the future.

c. *Macro-economic Forecasts and Forward-looking Information*. Macro-economic forecasts are determined by evaluating a range of possible outcomes and using reasonable and supportable information that is available without undue cost and effort at the reporting date about past events, current conditions and forecasts of future economic conditions.

The Company takes into consideration different macro-economic variables to ensure linear relationship between internal rates and outside factors. Regression analysis was used to objectively determine which variables to use.

Predicted relationship between the key indicators and default and loss rates on various portfolios of financial assets have been developed based on analyzing historical data over the past 3 years. The methodologies and assumptions including any forecasts of future economic conditions are reviewed regularly.

In light of COVID-19 pandemic, the Company reviewed the conduct of its impairment assessment and ECL methodology. The Company also reassessed the framework for macroeconomic overlay, incorporating pandemic scenarios to ensure that changes in economic conditions are captured in the ECL calculations.

Provision for ECL amounted to ₱8 million and ₱265 million in 2021 and 2020, respectively (see Note 5). Trade and other receivables, net of allowance for ECL, amounted to ₱8,784 million and ₱9,272 million as of December 31, 2021 and 2020, respectively (see Note 5). Allowance for ECL amounted to ₱10,125 million and ₱10,135 million as of December 31, 2021 and 2020, respectively (see Note 5).

Estimated Useful Lives of Property and Equipment and Program Rights

The useful life of each item of the Company's property and equipment and program rights is estimated based on the period over which the asset is expected to be available for use. Estimation for property and equipment is based on a collective assessment of industry practice, internal technical evaluation and experience with similar assets while for program rights, estimated life is based on the life of agreement covering such program rights. The estimated useful life of each asset is reviewed periodically and updated if expectations differ from previous estimates due to physical wear and tear, technical or commercial obsolescence and legal or other limits on the use of these assets. However, it is possible that future financial performance could be materially affected by changes in the estimates brought about by changes in the aforementioned factors. The amounts and timing of recording the depreciation and amortization for any year, with regard to the property and equipment and program rights, would be affected by changes in these factors and circumstances. A reduction in the estimated useful life of any of the property and equipment or programs rights would increase the recorded expenses and decrease noncurrent assets.

There were no changes in the estimated useful lives of property and equipment and program rights in 2021 and 2020.



The carrying values of property and equipment (excluding land and land improvements and construction in-progress) and program rights with finite lives are presented in the next page. (see Notes 9 and 11):

	2021	2020
Property and equipment	₽5,926,505	₽6,608,463
Program rights	2,138,980	3,205,560

Amortization of Program Rights

The Company reviews its program rights inventory and plans for its usage across different platforms to maximize its benefits. The Company amortizes program rights based on usage or specific term.

Program rights amounted to ₱2,139 million and ₱3,206 million as of December 31, 2021 and 2020, respectively (see Note 11).

Impairment of Nonfinancial Assets

The Company assesses impairment on nonfinancial assets (enumerated in the following table other than inventories) whenever events or changes in circumstances indicate that the carrying amount of an asset may not be recoverable. The factors that the Company considers important which could trigger an impairment review include the following:

- significant under-performance relative to expected historical or projected future operating results;
- significant changes in the manner of use of the acquired assets or the strategy for overall business;
 and.
- significant negative industry or economic trends.

The Company recognizes an impairment loss whenever the carrying amount of an asset exceeds its recoverable amount. The recoverable amount is computed using the value in use approach. Recoverable amounts are estimated for individual assets or, if it is not possible, for the cash-generating unit to which the asset belongs.

The Company determined the consequences of the Resolution passed by the House Committee on Legislative Franchises denying the franchise application of the Company, the continuous impact of COVID-19 pandemic on the Company's operations and the lower market capitalization than the book value, as impairment indicators on its nonfinancial assets, including, among others, the Company's towers, transmission, television, radio, movie and auxiliary equipment, program rights and inventories.

The carrying values of nonfinancial assets that are subjected to impairment testing when impairment indicators are present are as follow (see Notes 8, 9, 10, 11 and 13):

	2021	2020
Investments in and advances to subsidiaries, joint		
ventures and associates	₽14,095,650	₽14,142,819
Property and equipment	6,793,748	8,190,911
Program rights	2,138,980	3,205,560
Tax credits	49,169	49,169
Investment property	_	135,927

Investments in subsidiaries, joint ventures and associates which are carried at cost are tested for impairment if indicators of impairment exist. To test whether there is impairment, the recoverable amount and the carrying amount of the cash-generating unit were compared. Impairment loss is recorded if the recoverable amount is lower than the carrying amount. The recoverable amount of the cash-generating unit is its value-in-use. Value-in-use is determined using cash flow projections



which were based on financial budgets approved by the subsidiaries and associates' senior management covering a five-year period.

In 2021, the Company recognized impairment loss amounting to ₱76 million relating to certain property and equipment (see Note 9), ₱47 million relating to certain investments in and advances to subsidiaries and associates (see Note 8) and ₱12 million to certain deposits and bonds (see Note 13). In 2020, the Company recognized impairment loss amounting to ₱69 million relating to certain property and equipment (see Note 9), ₱35 million relating to certain investments in and advances to subsidiaries and associates (see Note 8) and ₱15 million to certain deposits and bonds (see Note 13).

Recoverability testing requires an estimation of the fair value of the cash-generating units to which certain non-financial assets are allocated. Certain non-financial assets have been allocated to one cash-generating unit which is also the operating entity. Estimating the recoverable amount of the cash-generating unit involves significant assumptions about the future results of the business such as revenue growth and gross margins in its cable and digital platform, advertising and syndication businesses, and discount rates which were applied to cash flow forecasts. The cash flow forecasts were based on financial budgets approved by senior management of the Company covering a five-year period.

The impairment on non-financial assets is determined by comparing: (a) the carrying amount of the cash-generating unit; and (b) the present value of the annual projected cash flows for five years and the present value of the terminal value computed under the discounted cash flow method.

As of December 31, 2021 and 2020, the recoverable amount of certain assets was determined using income approach based on discounted cash flow techniques where expected cash flow from the use of the assets were projected and discounted using the appropriate discount rate reflective of the market expectations. The recoverable amount is most sensitive to the inputs used in the valuation which are lease income growth rate and discount rate.

The key assumptions used, after consideration of the impact of COVID-19, in the impairment test of non-financial assets to which the recoverable amount is most sensitive to are follows:

a. Gross Revenue

On the average, gross revenue of the Company over the next five years were projected to grow in line with the economy or with nominal Gross Domestic Product. This assumes that the market share of the Company in their respective industries will be flat on the assumption that the industries also grow at par with the economy. Historically, advertising spending growth had a direct correlation with economic growth. Perpetuity growth rates of 3.5% in 2021 and 3.3% in 2020 were assumed at the end of the five-year forecast period.

b. Operating Expenses

On the average, operating expenses were projected to increase at a single-digit growth rate and at a slower pace than revenue.

c. Gross Margins

Increased efficiencies over the next five years are expected to result in margin improvements.

d. Discount Rate

The discount rate used to arrive at the present value of future cash flows was the Company's Weighted Average Cost of Capital (WACC). WACC was based on the appropriate weights of debt and equity, which were multiplied with the assumed costs of debt and equity.



The discount rates applied to the cash flow projections are 7.9% in 2021 and 6.7% in 2020.

Estimation of Net Realizable Values of Inventories

Net realizable values of inventories are assessed regularly based on the prevailing selling prices of inventories less the estimated cost necessary to sell. Increase in the net realizable value will increase the carrying amount of inventories but only to the extent of their original acquisition costs.

Merchandise inventories amounted to ₱371 million and ₱479 million as of December 31, 2021 and 2020, respectively. Inventory losses amounted to ₱83 million and ₱583 million in 2021 and 2020, respectively (see Note 6).

Present Value of Pension Obligation and Other Employee Benefits

The cost of defined benefit obligation is determined using actuarial valuations. The actuarial valuation involves making assumptions such as discount rate and future salary increases, among others. Due to the complexity of the valuation, the underlying assumptions and its long-term nature, defined benefit obligations are highly sensitive to changes in these assumptions. All assumptions are reviewed at each reporting date.

In determining the appropriate discount rate, management considers the interest rates of government bonds that are denominated in the currency in which the benefits will be paid, with extrapolated maturities corresponding to the expected duration of the defined benefit obligation. Future salary increases are based on expected future inflation rates.

Further details about the assumptions used are provided in Note 26.

Employee leave entitlements that is expected to be settled within one year from reporting date is classified as a current liability in the Company statement of financial position. Otherwise, this is classified as part of the noncurrent portion of other employee benefits liability. As of December 31, 2021 and 2020, the accrued pension obligation and other employee benefits of the Company amounted to \$\mathbb{P}4,430\$ million and \$\mathbb{P}4,305\$ million, respectively (see Note 26).

Taxes

Uncertainties exist with respect to the interpretation of complex tax regulations, changes in tax laws, and the amount and timing of future taxable income. Given the diversity of the Company's businesses and the long-term nature and complexity of existing contractual agreements or the nature of the business itself, changes in differences arising between the actual results and the assumptions made, or future changes to such assumptions, could necessitate future adjustments to tax income and expense already recorded. The Company establishes provisions, based on reasonable estimates, for possible consequences of audits by the tax authorities under which the Company operates. The amount of such provisions is based on various factors, such as experience of previous tax audits and differing interpretations of tax regulations by the taxable entity and the responsible tax authority. Such differences in interpretation may arise for a wide variety of issues depending on the conditions prevailing in the respective domicile or to the operations of the Company.

Deferred tax assets are recognized for unused tax losses to the extent that it is probable that taxable profit will be available against which the losses can be utilized. Management's assessment of the deferred tax assets to be recognized involves significant judgments and is based on assumptions regarding the entities' current performance, future plans for the business and tax planning strategies. Management exercised judgment on the financial forecast used in determining the forecasted taxable income of the entities, including the timing of reversal of future taxable and deductible temporary differences.



The Company did not recognize deferred tax assets amounting to \$8,701 million and \$8,784 million as at December 31, 2021 and 2020, respectively as management believes that sufficient future taxable profit will not be available to allow these deferred tax assets to be utilized (see Note 25).

Provisions and Contingencies

The Company is currently involved in various legal proceedings and periodic examinations by tax authorities, which may result in taxation issues due to different interpretation and implementation of the relevant laws and regulations. Significant estimates and judgment are made by management regarding the outcome of these legal proceedings and tax examinations. The Company's estimate of the costs of the resolution of these claims has been developed in consultation with their external legal counsel and considering the correspondences with relevant tax authorities and any relevant historical and recent judgments issued by the court or tax authorities. Any change on these assumptions and the estimates may have a material impact on the Company financial statements (see Note 32).

4. Cash and Cash Equivalents

	2021	2020
Cash on hand and in banks	₽158,142	₽496,492
Cash equivalents	_	206,524
	₽158,142	₽703,016

Cash in banks earn interest at the respective bank deposit rates. Cash equivalents are short-term placements, which are made for varying periods of up to three months depending on the immediate cash requirements of the Company, and earn interest at the respective short-term placement rates.

Interest earned from cash and cash equivalents amounted to ₱1 million and ₱133 million in 2021 and 2020, respectively (see Note 24).

5. Trade and Other Receivables

	2021	2020
Trade	₽2,119,506	₽2,280,147
Due from related parties (see Note 19)	15,216,768	15,810,173
Advances to officers and employees (see Note 19)	568,829	974,647
Others	1,003,601	341,456
	18,908,704	19,406,423
Less allowance for ECL	10,124,691	10,134,631
	₽8,784,013	₽9,271,792

Trade receivables are noninterest-bearing and are generally on 60 to 90-day term upon receipt of invoice by the customer.

Airtime receivables recorded as part of trade receivables include unbilled airtime arising from advertisements which have been aired during the year. Invoicing normally takes around 7 days from airing.

For terms and conditions relating to amounts due from related parties, refer to Note 19.

Advances to officers and employees are usually collected within one year.



Other trade receivables pertain to revenues generated from the sale of goods and services and interest arising from money market placements and usually collected within one year.

The aging analysis of the unbilled airtime receivables from date of airing follows:

	2021	2020
Less than 30 days	₽39,399	₽372,644
31 to 60 days	903	5,127
	₽40,302	₽377,771

Allowance for ECL

Movements in the allowance for ECL are as follows:

			Due from	
	Trade	Nontrade	related parties	Total
Balance at December 31, 2019	₽45,021	₽178,798	₽9,646,063	₽9,869,882
Provision for ECL				
(see Notes 19 and 23)	2,784	258,827	3,138	264,749
Balance at December 31, 2020	47,805	437,625	9,649,201	10,134,631
Provision for ECL				
(see Notes 19 and 23)	_	7,748	_	7,748
Write-offs and others	(5,922)	(11,766)	_	(17,688)
Balance at December 31, 2021	₽41,883	₽433,607	₽9,649,201	₽10,124,691

6. Inventories

	2021	2020
At cost:		
Materials, supplies and spare parts	₽19,834	₽ 27,018
Office supplies	1,648	1,647
At net realizable value:		
Merchandise inventories	349,586	450,714
	₽371,068	₽479,379

Merchandise inventories consist mainly of set-top boxes and consumer products held for sale by the Company.

Cost of sales related to digital boxes amounted to ₱18 million and ₱273 million in 2021 and 2020, respectively. Total inventory costs, recognized under "Cost of sales and services", amounted to ₱18 million and ₱283 million in 2021 and 2020, respectively (see Note 22).

The cost of inventories carried at net realizable value amounted to ₱1,015 million and ₱1,034 million as at December 31, 2021 and 2020, respectively. Allowance of inventory obsolescence amounted to ₱655 million and ₱572 million as of December 31, 2021 and 2020, respectively. Inventory losses amounted to ₱83 million and ₱583 million in 2021 and 2020, respectively (see Note 23).

The Company has no reversal of inventory write-downs in 2021 and 2020.



7. Other Current Assets

	2021	2020
Restricted cash	₽620,368	₽695,471
Preproduction expenses	361,441	225,498
Advances to suppliers	182,853	259,374
Prepayments:		
License fees	54,059	64,462
Taxes	16,477	1,413,667
Insurance	11,443	8,685
Service fees	50	3,457
Sponsorship	_	31,170
Others	9,539	8,186
	₽1,256,230	₽2,709,970

Restricted cash pertains to funds intended for debt repayment due within the next 12 months and is not available for any disbursement transactions other than its specified purpose (see Note 16).

Preproduction expenses pertain to costs of programs deferred such as but not limited to set, props, location rental, travel fare, equipment, facilities and manpower charges, other program expenses, which were incurred by the Company prior to airing of programs.

Advances to suppliers are generally applied against future billings within next year.

Other prepayments include advance payments for consultancy, registration, membership and subscription fees.

8. Investments in and Advances to Subsidiaries, Joint Ventures and Associates

	2021	2020
Investments in shares of stock:		_
Subsidiaries	₽12,250,047	₽12,267,216
Joint ventures	110,536	140,536
Associates	100,000	100,000
	12,460,583	12,507,752
Deposits for future subscriptions (see Note 19)	1,622,143	1,622,143
Advances to subsidiaries (see Note 19)	12,924	12,924
	₽14,095,650	₽14,142,819

The movements of investments in subsidiaries, joint ventures and associates are as follows:

	2021	2020
Acquisition cost:		
Balance at beginning of year	₽14,273,146	₱14,455,146
Return of investment in joint ventures	-	(182,000)
Balance at end of year	14,273,146	14,273,146
Accumulated impairment losses:		_
Balance at beginning of year	1,765,394	1,730,546
Impairment of investments in joint ventures	30,000	34,848
Impairment of investments in subsidiaries	17,169	_
Balance at end of year	1,812,563	1,765,394
	₽12,460,583	₽12,507,752



Investments in Subsidiaries

a. Subscription agreement between Sky Cable, Sky Vision Corporation (Sky Vision), Sampaquita Communications PTE LTD (Sampaquita) and the Company.

On December 18, 2017, Sky Cable, Sky Vision, Sampaquita and the Company entered into a subscription agreement with the following salient provisions:

- The Company agreed to subscribe to 162,373,928 PDRs for ₱9.6853 per PDR from Sky Vision.
- Sky Cable agreed to offer 314,910,225 shares to its shareholders from an increase in capital stock. Sky Vision agreed to subscribe to 288,338,018 offered shares and the Company agreed to subscribe to 26,572,207 offered shares for ₱9.6853 per share.

The Company and Sampaquita agreed that the following aggregate economic interests shall be maintained:

- ABS-CBN, Lopez Holdings Corporation, Lopez, Inc. and Sky Vision shall have an aggregate economic interest of at least 59.4% of the total issued share capital of Sky Cable on a fully diluted basis; and
- Sampaquita shall have an aggregate economic interest of 40% of the total issued share capital
 of Sky Cable on a fully diluted basis.

On December 19, 2017, the Company and Sky Vision paid Sky Cable their respective subscription for shares. The Company and Sampaquita also paid Sky Vision their subscription for PDRs. Sky Vision and the Company paid ₱2.8 billion and ₱0.2 billion, respectively, is recorded under "Deposit for future subscription".

On January 24, 2018, the increase in authorized capital stock of Sky Cable was approved by SEC. The deposit for future subscription amounting to $\mathbb{P}3,032.4$ million was issued and reclassified to part of Sky Cable's "Capital stock" and "Additional paid-in capital". Consequently, the deposit for future subscription of the Company to Sky Cable was reclassed as part of the cost of investment amounting to $\mathbb{P}0.2$ billion.

As of April 28, 2022, the remaining PDR instruments remains unissued.

b. In 2021, the Company recorded an additional impairment loss amounting to ₱17 million to fully impair its investment to TV Food Chefs, Inc. (TFCI) since TFCI has already closed down its food and beverage business.

The following is a list of the subsidiaries as at December 31, 2021 and 2020:

	Place of		Functional	Effective Interest	
Company	Incorporation	Principal Activities	Currency	2021	2020
Content Production and Distribution Global:					
ABS-CBN Global Ltd. (ABS-CBN Global) ^{(a) (j)}	Cayman Islands	Holding company	United States dollar (USD)	100.0	100.0
ABS-CBN Europe Ltd. (ABS-CBN Europe) ^{(b)(c) (j)}	United Kingdom	Cable and satellite programming services	Great Britain pound (GBP)	100.0	100.0
ABS-CBN Japan, Inc. (ABS- CBN Japan) ^{(d) (j) (r)}	Japan	Cable and satellite programming services	Japanese yen (JPY)	100.0	100.0

(Forward)



	Place of		Functional	Effective Interes	est
Company	Incorporation	Principal Activities	Currency	2021	2020
ABS-CBN Middle East FZ-LLC (ABS-CBN Middle East) ^{(b) (j)}	Dubai, UAE	Cable and satellite programming services	United Arab Emirates dirham (AED)	100.0	100.0
ABS-CBN Global Hungary Kft. (ABS-CBN Hungary) (j)	Budapest, Hungary	Holding company	USD (ALD)	100.0	100.0
Makati Kft. (i) ABS-CBN International, Inc.	Budapest, Hungary California, USA	Cable and satellite	USD USD	100.0 100.0	100.0 100.0
(ABS-CBN International) ^{(j) (n)} ABS-CBN Australia Pty. Ltd. (ABS-CBN Australia) ^{(j) (k)}	Victoria, Australia	programming services Cable and satellite programming services	Australian dollar (AUD)	100.0	100.0
ABS-CBN Canada, ULC (ABS-CBN Canada) ^{(j) (k)}	Canada	Cable and satellite programming services	Canadian dollar (CAD)	100.0	100.0
ABS-CBN Telecom North America, Inc. ^{(j) (k)} Films and Music:	California, USA	Telecommunications	USD	100.0	100.0
ABS-CBN Film Productions, Inc. (ABS-CBN Films)	Philippines	Movie production	Philippine peso	100.0	100.0
Cinescreen, Inc. (Cinescreen) (f)	Philippines	Theater operator	Philippine peso	100.0	100.0
Narrowcast Creative Programs, Inc. (CPI) (v) Others:	Philippines	Content development, publishing and programming services	Philippine peso	100.0	100.0
ABS-CBN Europe Remittance Inc. (d) (j) (y)	United Kingdom	Services - money remittance	GBP	100.0	100.0
E-Money Plus, Inc. ^(b)	Philippines	Services - money remittance	Philippine peso	100.0	100.0
ABS-CBN Global Remittance Inc. ^(j) (k) (y)	California, USA	Services - money remittance	USD	100.0	100.0
ABS-CBN Canada Remittance Inc.(j) (n) (y)	Canada	Services - money remittance	CAD	100.0	100.0
ABS-CBN Center for Communication Arts, Inc. ^(c)	Philippines	Educational/training	Philippine peso	100.0	100.0
ABS-CBN Global Cargo Corporation(t)	Philippines	Non-vessel operations common carrier	Philippine peso	100.0	100.0
ABS-CBN Integrated and Strategic Property Holdings, Inc.	Philippines	Real estate	Philippine peso	100.0	100.0
ABS-CBN Shared Service Center PTE. Ltd. (j) (m)	Singapore	Services - support	Singapore dollar (SGD)	100.0	100.0
Professional Services for Television & Radio, Inc.	Philippines	Services - production	Philippine peso	100.0	100.0
Grassfed Corporation	Philippines	Services - livestock	Philippine peso	100.0	100.0
Probabilistic Insights, Inc. (aa)	Philippines	Services - support	Philippine peso	100.0	100.0
Rosetta Holdings Corporation (RHC)	Philippines	Holding company	Philippine peso	100.0	100.0
Callirrhoe, Inc.	Philippines	Holding company	Philippine peso	100.0	100.0
Eukelade Holding Corporation	Philippines	Holding company	Philippine peso	100.0	100.0
Sarimanok News Network, Inc.	Philippines	Content development and programming services	Philippine peso	100.0	100.0
The Big Dipper Digital Content & Design, Inc. (Big Dipper)	Philippines	Digital film archiving and central library, content licensing and transmission	Philippine peso	100.0	100.0
The Chosen Bun, Inc. (Chosen Bun)(z)	Philippines	Services - restaurant and food	Philippine peso	100.0	100.0
TV Food Chefs, Inc. (bb)	Philippines	Services - restaurant and food	Philippine peso	100.0	100.0
iConnect Convergence, Inc.	Philippines	Service - call center	Philippine peso	100.0	100.0
ABS-CBN Studios, Inc.	Philippines	Production facility	Philippine peso	100.0	100.0
Medianow Strategies, Inc. (Medianow) (x)	Philippines	Marketing, sales and advertising	Philippine peso	79.7	79.7
Sapientis Holdings Corporation (Sapientis)	* *	Holding company	Philippine peso	100.0	100.0
Columbus Technologies, Inc. (CTI) ^(q) ABS-CBN Convergence, Inc,	Philippines Philippines	Holding company Telecommunication	Philippine peso Philippine peso	70.0 69.3	70.0 69.3
(ABS-C) ^(q) ABS-CBN Theme Parks and Resorts Holdings, Inc. (ABS-CBN Theme	Philippines	Holding company	Philippine peso	100.0	100.0
Parks) ABS-CBN Themed Experiences, Inc.	Philippines	Management of locations	Philippine peso	100.0	100.0
(ABS-CBN Themed Experiences) (u)(bb) Play Innovations, Inc. (PII)(g) (bb)	Philippines	Theme park	Philippine peso	73.0	73.0
Play Innovations Hungary Kft. (Play Innovations) ^{(i) (g)} (Forward)	Budapest, Hungary	тнете рагк	USD	73.0	73.0



	Place of		Functional	Effective Inte	erest
Company	Incorporation	Principal Activities	Currency	2021	2020
Cable and Broadband					
Sky Vision Corporation (Sky Vision) (w)	Philippines	Holding Company	Philippine peso	75.0	75.0
(see Note 4)	**		• • •		
Sky Cable Corporation (Sky Cable) (w)	Philippines	Cable television services	Philippine peso	59.4	59.4
(see Note 4)					
Bisaya Cable Television Network,	Philippines	Cable television services	Philippine peso	59.4	59.4
Inc.(h)(i)(w)					
Bright Moon Cable Networks, Inc. (h) (w)	Philippines	Cable television services	Philippine peso	59.4	59.4
Cavite Cable Corporation(h) (w)	Philippines	Cable television services	Philippine peso	59.4	59.4
Cepsil Consultancy and Management	Philippines	Cable television services	Philippine peso	59.4	59.4
Corporation ^(h) (w)	701.11		701 111 1	-0.4	70.4
Davao Cableworld Network, Inc. (h) (o) (w)	Philippines	Cable television services	Philippine peso	59.4	59.4
HM Cable Networks, Inc. (h) (w)	Philippines	Cable television services	Philippine peso	59.4	59.4
HM CATV, Inc. ^(h) (w)	Philippines	Cable television services	Philippine peso	59.4	59.4
Hotel Interactive Systems, Inc. (h) (w)	Philippines	Cable television services	Philippine peso	59.4	59.4
Isla Cable TV, Inc.(h) (w)	Philippines	Cable television services	Philippine peso	59.4	59.4
Moonsat Cable Television, Inc.(h) (o) (w)	Philippines	Cable television services	Philippine peso	59.4	59.4
Pilipino Cable Corporation (PCC) ^{(h) (w)}	Philippines	Cable television services	Philippine peso	59.4	59.4
Satellite Cable TV, Inc. (h) (w)	Philippines	Cable television services	Philippine peso	59.4	59.4
Sun Cable Holdings,	Philippines	Holding company	Philippine peso	59.4	59.4
Incorporated (SCHI)(h) (w)					
Sun Cable Systems Davao, Inc. (h) (i) (w)	Philippines	Cable television services	Philippine peso	59.4	59.4
Sunvision Cable, Inc.(h)(w)	Philippines	Cable television services	Philippine peso	59.4	59.4
Tarlac Cable Television Network, Inc.(h)	(w) Philippines	Cable television services	Philippine peso	59.4	59.4
Telemondial Holdings, Inc. (h) (i) (w)	Philippines	Holding company	Philippine peso	59.4	59.4
JMY Advantage Corporation(h) (w)	Philippines	Cable television services	Philippine peso	56.4	56.4
Cebu Cable Television, Inc.(h) (o) (p) (w)	Philippines	Cable television services	Philippine peso	57.4	57.4
Suburban Cable Network, Inc. (h) (w)	Philippines	Cable television services	Philippine peso	54.9	54.9
Pacific CATV, Inc. (Pacific)(h) (o) (w)	Philippines	Cable television services	Philippine peso	58.0	58.0
First Ilocandia CATV, Inc. (h) (o) (w)	Philippines	Cable television services	Philippine peso	54.9	54.9
Mactan CATV Network, Inc. (h) (o) (p) (w)	Philippines	Cable television services	Philippine peso	56.6	56.6
Discovery Mactan Cable, Inc.(h)(s)(w)	Philippines	Cable television services	Philippine peso	41.6	41.6
Home-Lipa Cable, Inc.(h) (s) (w)	Philippines	Cable television services	Philippine peso	35.6	35.6
With humahan in the Dhilinnings and	X X		** *		

With branches in the Philippines and Taiwan

- (a) Through ABS-CBN Global
- (b) With branches in Italy and Spain
- (c) Subsidiary of ABS-CBN Europe
- (d) Nonstock ownership interest
- (e) On June 5, 2017, the SEC approved the incorporation of Cinescreen. Cinescreen was established primarily to own, acquire, establish, lease, maintain, operate, manage, control, promote, advertise, undertake and carry on the business of theatres, movie houses and places of public amusement and entertainment.
- (f) Through ABS-CBN Theme Parks
- ^(g) Through Sky Cable
- (h) Subsidiary of SCHI
- (i) Considered as foreign subsidiary
- (j) Subsidiary of ABS-CBN International
- (k) With a branch in Luxembourg
- (l) With a regional operating headquarters in the Philippines
- (m) Through ABS-CBN Hungary
- (n) Subsidiary of PCC
- (o) Through Pacific
- (p) Through Sapientis
- (q) With branch in Korea
- ^(r) A subsidiary of Sky Cable where Sky Cable effectively owns more than 50% interest
- (s) In liquidation
- (t) On July 7, 2017, the SEC approved the incorporation of ABS-CBN Themed Experiences. ABS-CBN Themed Experiences was established primarily to design, build, develop, manage, operate and maintain theme and amusement parks, hotels, restaurants, coffee shops, refreshment parlors and other attractions and facilities.
- (u) On September 18, 2018, the SEC approved the merger of CPI and ABS-CBN Publishing with the former being the surviving entity.
- (v) In 2012, ABS-CBN acquired additional interest in Sky Vision increasing its economic interest to 24.8%. On the same year, Lopez, Inc. also executed a proxy in favor of ABS-CBN assigning its voting rights in Sky Vision. As a result, ABS-CBN has a voting interest of 75% in Sky Vision since 2012. Sky Vision is the holding company of Sky Cable, where ABS-CBN has an economic interest of 57.4% in 2014. In 2015, ABS-CBN purchased additional shares in Sky Vision increasing its economic interest on Sky Vision and Sky Cable to 75% and 59.4%, respectively.
- (w) In 2014, CPI and Sky Cable entered into an agreement to form a joint venture company. Medianow, which was incorporated on August 22, 2014, is 78.7% effectively owned by the Company in 2014. As a result of the acquisition of additional interest in Sky Vision, economic interest on Medianow increased to 79.7% in 2015.



Investments in Associates and Joint Ventures

The following is a list of the associates and joint ventures as at December 31, 2021 and 2020:

		% of Ow	nership
Entity	Principal Activities	2021	2020
Associates:			
Star Cinema Productions, Inc.	Services	45.0	45.0
The Flagship, Inc.	Services	40.0	40.0
Joint ventures:			
A CJ O Shopping Corporation	Home shopping	50.0	50.0
Daum Kakao Philippines Corporation	Services	50.0	50.0
ALA Sports Promotions International, Inc.	Boxing promotions	44.0	44.0

All the associates and joint ventures are incorporated and have principal place of business in the Philippines. The associates and joint ventures have no contingent liabilities or capital commitments as at December 31, 2021 and 2020.

Investment in Associates

a. Star Cinema Productions, Inc. (Star Cinema)

Investment in Star Cinema has been reduced to zero due to accumulated equity in net losses. The net cumulative unrecognized net losses amounted to ₱17 million as at December 31, 2021 and 2020.

b. The Flagship, Inc. (Flagship)

In 2015, the Company entered into an agreement with individuals to form Flagship, a holding company with interests on entities engaged in the business of producing and co-producing motion pictures and providing visual effects and post-production services. In 2021 and 2020, the Company did not recognize equity in net income of Flagship because it is immaterial.

Combined financial information of associate follows:

	2021	2020
Current assets	₽101,085	₽101,085
Noncurrent assets	26,886	26,886
Current liabilities	(62,378)	(62,378)
Net equity	₽65,593	₽65,593

As at December 31, 2021, the carrying amount of investments in associate equals the carrying amount of investment in Flagship.



⁽x) On June 30, 2018, ABS-CBN Europe Remittance Inc., ABS-CBN Global Remittance Inc. and ABS-CBN Canada Remittance Inc. ceased operations.

⁽y) On March 12, 2019, the SEC approved the incorporation of Chosen Bun. Chose Bun was established primarily to raise, process, manufacture and package all kinds of food products; to establish, operate, manage and maintain restaurants, coffee shops, and refreshments parlors; to serve and cater foods, drinks, refreshments and other food or commodities.

⁽²⁾ On June 18, 2019, the SEC approved the incorporation of Probabilistic Insights, Inc. Probabilistic Insights, Inc. was established primarily to provide software products and data science services including but not limited to management consulting, marketing services such as direct marketing, database marketing, workshop facilitation and marketing training.

⁽aa) The Company decided to wind-down its food and beverage and experience operations in July 2020.

Investments in Joint Ventures

a. A CJ O Shopping Corporation (A CJ O)

The joint venture operates O Shopping Channel which broadcasts company-produced shopping programs 24/7 via Sky Cable and Destiny Cable. It also airs programs through ABS-CBN's Channel 2.

On June 25, 2020, the stockholders and BOD of the Company approved a plan of liquidation and cessation of operations effective December 31, 2020. In November 2020, the Company discontinued its operations to prevent further losses. In 2020, the Company recognized impairment losses amounting to ₱35 million after considering the recoverable Company share from the liquidating joint venture. In 2021, the Company did not recognize any additional impairment losses since the Company expects to recover the investment as A CJ O still has sufficient net as of December 31, 2021.

b. ALA Sports Promotions International, Inc. (ALA Sports)

The primary purpose of ALA Sports, which was incorporated in December 2013, is to organize, stage and promote boxing matches, and provide, distribute and market products and services that are otherwise connected to the operations of said business, in the Philippines and other territories.

ALA Sports is expected to return operations in 2022 as COVID-19 protocols ease out. In 2021, due to uncertainty brought about by the COVID-19 pandemic, the Company recognized impairment losses amounting to ₱30 million.

c. Daum Kakao Philippines Corp. (Daum Kakao)

In 2015, the Company entered into a joint venture agreement with Kakao Corporation to form a joint venture corporation, Daum Kakao. The primary purpose of Daum Kakao, which was incorporated in February 2015, is to engage in and provide KakaoTalk services developed and/or customized for users in the Philippines for mobile devices, including marketing and sales promotions. The joint venture agreement also includes a put option in favor of the Company for the joint venture partner to purchase all of the Company's stocks in Daum Kakao within 60 days after the second year of Daum Kakao's registration.

The Philippine SEC has approved Daum Kakao's decrease in its capital stock from ₱900 million to ₱86 million on January 31, 2019. As of April 28, 2022, Daum Kakao has returned capital of ₱364 million to the joint venturers.

Combined financial information of the joint ventures follows:

	2021	2020
Current assets	₽229,215	₽250,824
Noncurrent assets	67,243	73,758
Current liabilities	(117,121)	(120,262)
Noncurrent liabilities	-	(5,681)
Net equity	₽179,337	₽198,639



	2021	2020
Revenue	₽2,679	₽276,365
Costs and expenses	(21,980)	(372,583)
Net equity	(₽19,301)	(₱96,218)

Advances to Subsidiaries

Advances to subsidiaries are intended for conversion into equity (see Note 19).

9. Property and Equipment

Impairment loss

Disposals and retirements
Balance at end of year
Net Book Value

42,549 ₱467,521

7,710,720

₽3,715,114

				Decembe	r 31, 2021			
			Т			Right-of-	-use assets	
	Land and Land Improvements	Building and Improvements	Towers, Transmission, Television, Radio, Movie and Auxiliary Equipment	Other Equipment		Buildings and Improvements	Towers, Transmission, Television, Radio, Movie and Auxiliary Equipment	Total
Cost	improvements	impro venicino	парти	гартен	1111051033	impro vements	zquipment	10111
Balance at beginning								
of year	₽510,070	₽11,425,834	₽9,703,671	₽6,502,771	₽1,183,766	₽70,959	₽130,781	₽29,527,852
Additions	_	_	8,780	14,879	35,310	10,177	_	69,146
Disposals and retirements	(54,148)	(71,936)	(13,365)	(464,694)	_	_	_	(604,143
Reclassifications	777	76,128	163,319	381,405	(621,629)	_	_	-
Reclassed as non-current			(62.625)					//2 / 2=
assets held for sale	456.600	11 120 026	(63,627)	- (121 261		- 01 126	120 501	(63,627
Balance at end of year Accumulated	456,699	11,430,026	9,798,779	6,434,361	597,447	81,136	130,781	28,929,228
Depreciation Amortization and Impairment Balance at beginning of year Depreciation and	42,549	7,710,720	8,146,690	5,204,670	68,839	43,989	119,484	21,336,941
amortization (see Notes 21 and 23)	23	257,981	404,790	443,786		15,091		1,121,671
Impairment loss	25	237,761	-04,770	443,700	75,814	13,071	_	75,814
Disposals and retirements	(321)	(48,007)	(13,358)	(311,194)	75,014	_	_	(372,880
Reclassifications	(021)	(10,007)	1,385	(1,385)	_	_	_	(2,2,000
Reclassed as non-current			-,	(-,)				
assets held for sale			(26,064)					(26,064
Balance at end of year	42,251	7,920,694	8,513,443	5,335,877	144,653	59,080	119,484	22,135,481
Net Book Value	₽414,448	₽3,509,332	₽1,285,336	₽1,098,484	₽452,794	₽22,056	₽11,297	₽6,793,748
				Decembe	er 31, 2020			
						Right-of-	use assets	
	Land and Land Improvements	Building and Improvements	Towers, Transmission, Television, Radio, Movie and Auxiliary Equipment	Other Equipment	Construction in-Progress	Buildings and Improvements	Towers, Transmission, Television, Radio, Movie and Auxiliary Equipment	Tota
Cost		-						
Balance at beginning of								
year	₽510,070	₱11,208,625	₽9,509,852	₽6,161,934	₽1,453,882	₽199,507	₽130,781	₽29,174,651
Additions	_	_	89,562	94,645	373,292	- (120 542)	_	557,499
Disposals and retirements	_	217 200	(3,669)	(72,081)	(642,400)	(128,548)	_	(204,298
Reclassifications		217,209	107,926	318,273	(643,408)		120.701	20.527.052
Balance at end of year Accumulated Depreciation Amortization and	510,070	11,425,834	9,703,671	6,502,771	1,183,766	70,959	130,781	29,527,852
Impairment Balance at beginning of year Depreciation and	42,373	7,383,423	7,676,862	4,837,263	-	31,584	119,484	20,090,989
amortization	150	207.207	472 410	42 4 42 4		40.163		1.075.400
(see Notes 21 and 23)	176	327,297	473,419	434,434	69 920	40,163	_	1,275,489



119,484

₽11,297

68,839

(98,376)

21,336,941 ₱8,190,911

68,839

68,839

₽1,114,927

(27,758)

43,989

₽26,970

(67,027)

5,204,670 ₱1,298,101

(3,591)

8,146,690

₽1,556,981

In 2021, certain broadcast equipment with a carrying value of ₱38 million were approved to be sold to third parties. Accordingly, the Company reclassified these property and equipment items as noncurrent assets held for sale as of December 31, 2021 (see Note 27).

Construction in progress pertains to cost of building the production facilities which is expected to be completed in 2022 to 2024.

To address the impact of the denial of the franchise application (as further discussed in Note 1), the Company has entered into an agreement with its existing lenders to provide for the creation of mortgage and security interest over certain assets of the Company. The carrying value of assets mortgaged to secure the long-term debt of the Company as at December 31, 2021 and 2020 amounted to \$\mathbb{P}3,423\$ million and \$\mathbb{P}3,803\$ million, respectively.

Unamortized borrowing costs capitalized as part of property and equipment amounted to ₱874 million and ₱903 million as of December 31, 2021 and 2020, respectively. Borrowing cost capitalization rate is 5.335% or equivalent to ₱44 million in 2020 (nil in 2021).

In 2021, the Company disposed various property and equipment items with a net book value amounting to ₱231 million for a total proceed of ₱415 million resulting to a gain on disposal amounting to ₱184 million lodged in "Other income" in 2021. In 2020, the Company disposed various property and equipment items with a net book value amounting to ₱106 million for a total proceed of ₱69 million resulting to a loss amounting to ₱37 million lodged in "Other income" in 2020. (see Note 24).

The Company determined the consequences of the Resolution passed by the House Committee on Legislative Franchises denying the franchise application of the Company, the continuous impact of COVID-19 pandemic on the Company's operations and the lower market capitalization than the book value, as impairment indicators on its nonfinancial assets. The Company recognized impairment losses amounting to \$\mathbb{P}76\$ million and \$\mathbb{P}69\$ million, relating to its property and equipment in 2021 and 2020, respectively.

10. **Investment Property**

The Company owned a parcel of land for capital appreciation purposes costing nil and ₱136 million as at December 31, 2021 and 2020, respectively. These properties are located in Scout Borromeo St. and Scout Bayoran St., Brgy. South Triangle, Diliman, Quezon City, and Sgt. Esguerra Avenue corners Scout Bayoran Street and Scout Borromeo Street, within Barangay South Triangle, Diliman, Quezon City. The fair value of the land based on the latest appraisal report dated February 14, 2020 amounted to ₱1,625 million as determined by an independent appraiser accredited by the Philippine SEC using the Sales Comparison Approach, which considers the sales of similar or substitute properties and related market data and establishes a value estimate by processes involving comparison. The fair value of this investment property is categorized under Level 3 of the fair value hierarchy as the market for the identical or similar properties is not active. The highest and best use of the asset is as a commercial utility. For Sales Comparison approach, the higher the rise per sqm., the higher the fair value. The significant unobservable input to valuation of the land is the price per square meter ranging from ₱115,000 to ₱250,000.

In 2021, the investment property was approved by the Board of Directors to be sold to third parties. Accordingly, the investment property was reclassed as non-current assets held for sale as of December 31, 2021 (see Note 27).



11. Program Rights

	2021	2020
Balance at beginning of year	₽3,205,560	₽4,266,935
Additions	197,669	303,633
Disposal	(397,809)	(340,583)
Extinguishment (Note 21)	(80,019)	_
Amortization during the year (Note 21)	(786,421)	(1,024,425)
Balance at end of year	2,138,980	3,205,560
Less current portion	536,821	722,649
Noncurrent portion	₽1,602,159	₽2,482,911

Program rights include the acquired rights of the Company to air foreign and local films or programs for a certain period of time. As of December 31, 2021, the remaining useful life of program rights ranges from one to 13 years.

In 2021, the Company cancelled its contract for certain program rights and recognized loss on extinguishment amounting to ₱80 million which is included in "Production costs" account in the consolidated income statement (see Note 21).

12. Financial Assets at Fair Value through Other Comprehensive Income

	2021	2020
Unquoted ordinary common and quoted club shares	₽37,754	₽35,104

Investment in quoted equity securities represents the Company's investment in Manila Electric Company common shares. Investments in quoted club shares mainly comprise of investments in Wack Wack Golf and Country Club, Manila Polo Club and others.

In 2021 and 2020, the Company sold various of its investment in equity securities. The fair value on the date of sale is ₱2 million and ₱233 million and the accumulated gain recognized in other comprehensive income of ₱1 million and ₱136 million was transferred to retained earnings for the years 2021 and 2020, respectively.

Quoted equity securities generated dividends amounting to P7.2 million and P7.9 million in 2021 and 2020, respectively (refer to Note 24).

Movements in this account follows:

	2021	2020
Balances at beginning of year	₽35,104	₽236,384
Unrealized fair value gain	5,025	31,968
Sale of investment	(2,375)	(233,248)
	₽37,754	₽35,104



13. Other Noncurrent Assets

	2021	2020
Tax credits and CWT	₽1,753,423	₽212,029
Deposits and bonds	124,409	137,278
Others	19,617	6,152
	1,897,449	355,459
Less allowance for tax credits	162,860	162,860
	₽1,734,589	₽192,599

Tax credits represent claims from the government arising from airing of government commercials, advertisements and cablecast services. Pursuant to PD No. 1362, these will be collected in the form of tax credits, which the Company can use in paying for import duties and taxes on its broadcasting and cable equipment. The tax credits cannot be used to pay for any other tax obligation to the government. The Company expects to utilize the tax credits and CWT within the next 6 years until 2027.

Deposits and bonds pertains to advance payments which serves as either down payment or earnest money to show the Company's interest (reservation) in acquiring right of use over one's property or services from another property for a certain period of time.

On January 9, 2012, the Department of Finance issued a favorable ruling on the request of the Company to utilize the tax credits in the payment of duties and taxes on the importation of digital terrestrial television boxes, which will subsequently be distributed or made available to its customers and end-users.

In 2021 and 2020, the Company recognized impairment losses amounting to ₱12 million and ₱15 million, respectively, relating to its deposits and bonds.

Allowance for impairment of tax credits amounted to ₱163 million as at December 31, 2021 and 2020.

14. Trade and Other Payables

	2021	2020
Trade	₽265,330	₽350,974
Due to related parties (see Note 19)	7,021,633	6,306,379
Accruals for:		
Production costs and other expenses	1,250,427	691,078
Employee benefits (see Note 26)	204,586	102,654
Taxes	188,678	390,731
Interest (see Note 16)	161,077	159,055
Dividends payable	43,481	43,481
Customer deposits	1,069,715	511,162
Nontrade and other payables	518,013	466,606
	₽10,722,940	₽9,022,120

Trade payables are noninterest-bearing and are normally settled on 30 to 60-day term.

For terms and conditions of transactions relating to payable to related parties, refer to Note 19.



Accrued expenses are normally settled within the next financial year. Accrual for production costs and other expenses represents accruals for various expenses related to the production of programs and general and administrative expenses. Accrual for employee benefits includes current portion of pension obligation and accrual for vacation and sick leave.

Dividends payable pertains to the cash dividends to be paid by the Company to its stockholders.

Customer deposits refer to advanced payments from customers without outstanding contracts with the Company.

Nontrade and other payables include statutory liabilities which are payable within the next financial year and deposits for equity subscription from eligible stock purchase plan participants.

15. Contract Liabilities

	2021	2020
Customer's deposit	₽2,031,065	₽15,398

In 2021, the Company received advance payments from Makati Kft., a related party, for the masterline production services. These advances will be recognized as revenue upon delivery of the service (see Note 19).

Other customer deposits are recognized as revenue when the Company performs the obligation under the contract.

Out of the contract liabilities as at beginning of year, total revenue recognized amounted to \$\mathbb{P}\$1 million and \$\mathbb{P}\$184 million for the year ended December 31, 2021 and 2020, respectively.

16. Interest-bearing Loans and Borrowings

The details of interest-bearing loans and borrowings of the Company are as follows:

	December 31, 2021		December 31, 2020				
	Current Long-term			Current Long-term		1	
	Portion	Portion	Total	Portion	Portion	Total	
Loan agreements	₽1,942,037	₽13,686,306	₽ 15,628,343	₽16,033,608	₽-	₽16,033,608	

a. Loan Agreements

(i) On October 29, 2010, the Company signed a syndicated loan for ₱10 billion with Allied Banking Corporation, Allied Savings Bank, Banco de Oro (BDO) Unibank, Inc., BDO Unibank, Inc. - Trust and Investment Group, Bank of the Philippine Islands (BPI), Insular Life Assurance Company Ltd., Philippine National Bank (PNB), PNB Life Insurance, Inc., Security Bank Corporation (Security Bank) (collectively, the "Lenders"), BPI Capital Corporation (the "Lead Arranger"), BDO Capital & Investment Corporation and Security Bank (collectively, the "Arrangers") and PNB Capital & Investment Corporation and Insular Life Assurance Company Ltd. (collectively the "Co-Arranger"). BPI - Asset Management and Trust Group served as the loan's facility agent. The loan was used to refinance existing indebtedness and fund working capital requirements.



The loan is unsecured and unsubordinated with interest at 3-month PDST-F plus 0.65% per annum for the floating rate portion and 7-year PDST-F plus 0.65% per annum for the fixed rate portion.

On November 9, 2010, the Company availed the amount of ₱6,906 million from the syndicated loan to prepay existing debt facilities, namely, the Senior Credit Agreement (SCA) facility, the BDO facility, the ₱800 million Syndicated Loan facility and the Combined facility agreements.

On January 30, 2014 and October 30, 2014, the BOD approved the refinancing of the fixed rate portions of the syndicated loan, which amounted to ₱4,850 million in principal. Thereafter, on February 28, 2014 and November 10, 2014, the Company entered into loan agreements with local banks for principal amounts of ₱1,650 million and ₱3,200 million, respectively. The loans are intended to refinance existing indebtedness and to fund working capital requirements.

The ₱1,650 million loan, which was availed from Security Bank, bears interest of 4.25% per annum and a term of four years. The ₱3,200 million loan, which was secured from BPI, bears interest of 3.88% per annum and a term of three years was also refinanced in May 2016. Transaction cost incurred in availing the 2014 loans amounted to ₱105 million.

On February 9, 2016, the Company entered into a loan agreement with Unionbank of the Philippines for principal amount of ₱4,750 million. The loan which refinanced the remaining portion of the syndicated loan, bears interest of 5.00% payable semi-annually with a term of ten years. Transaction cost incurred in availing the loan amounted to ₱24 million.

On May 13, 2016, the Company entered into a loan agreement with BPI to refinance the ₱3,200 million loan availed from BPI in 2014. The loan bears interest of 5.00% payable quarterly with a term of ten years. Transaction cost incurred in availing the loan amounted to ₱16 million.

On April 26, 2017, the Company entered into a loan agreement with Unionbank of the Philippines for a principal amount of ₱1,600 million for a term of 10 years. The loan, which was used to finance the settlement of the ₱1,650 million loan from Security Bank, bears interest of 4.25% per annum for first year, and 5.15% per annum for succeeding years until maturity. Transaction costs incurred in availing the loan amounted to ₱8 million.

- (ii) On March 7, 2014, the Company secured a ₱1 billion loan from Philippine American Life and General Insurance Company to partially finance its capital expenditure and general working capital requirements. The loan has a term of ten years and a fixed interest rate of 5.40% per annum. Transaction cost incurred in availing the loan amounted to ₱5 million. This was prepaid in November 2019 resulting to a loss of ₱2.5 million.
- (iii) On March 1, 2018, the Company entered into a loan with BPI for a principal amount of \$\mathbb{P}6\$ billion to refinance maturing debt and general working capital requirements. The loan bears interest of 5.75% payable quarterly with a term of seven years.
- (iv) On May 21, 2019, the Company entered into a loan with Unionbank for a principal amount of \$\mathbb{P}\$5 billion to partially finance its capital expenditures and general working capital requirements. The loan has a term of ten years and a fixed rate of 6.74% per annum, payable quarterly.



- (v) On July 30, 2020, the Company prepaid a portion of its principal with BPI and Unionbank amounting to ₱1.8 billion and ₱2.2 billion, respectively.
- (vi) On August 20, 2021, the Company prepaid a portion of its principal with BPI and Unionbank amounting to ₱93.8 million and ₱114.4 million, respectively.
- (vii) On February 16, 2022, the Company prepaid a portion of its principal with BPI and Unionbank amounting to ₱322.6 million and ₱396.8 million, respectively.

For the remainder of 2022, the expected proceeds from the sale of investment properties classified as noncurrent assets held for sale as of December 31, 2021 will be used to prepay a portion of its principal with BPI and Unionbank amounting to ₱450.4 million and ₱554.0 million, respectively. First tranche of estimated date of payment will be on May 31, 2022 and the remaining will be until December 31, 2022.

Based on the Company's assessment, the modifications in the contractual cash flows as a result of the actual and expected prepayments of its principal are not substantial. The difference of the net present value of the revised cash flows and the carrying amount of the original loan is recognized in statement of income amounting to ₱23.1 million.

The loan agreements contain provisions regarding the maintenance of certain financial ratios and limiting, among others, the payment of dividends, making investments, the issuing or selling of the Company's capital stock or some of its subsidiaries, the selling or exchange of assets, the creation of liens and the effecting of mergers.

Part of the Company's existing loan covenant with its creditors require it to possess a valid government license/franchise to operate certain businesses. The non-renewal of the franchise therefore had an adverse impact on the Company's ability to comply with this loan provision (the "Franchise Expiration Default'). To address this, the Company entered into an agreement with its existing lenders in 2020 (the "Omnibus Security and Intercreditor Agreement") to provide for the creation of a mortgage and security interest over certain assets of the Company, the opening and maintenance of Debt Service Reserve Account, pre-payment of the \$\mathbb{P}4.0\$ billion of its loans, and an amendment of existing loan agreements. The lenders agree that, upon satisfaction of the necessary conditions under the Omnibus Security and Intercreditor Agreement (the "Standstill Effective Date") and during the effectivity period of the standstill as specified in the Omnibus Security and Intercreditor Agreement, it shall not declare an event of default to the extent that it relates to the Franchise Expiration Default.

As of December 31, 2020, certain conditions under the Omnibus Security and Intercreditor Agreement were not satisfied. This resulted in the classification of the Parent Company's loans to current liabilities as of December 31, 2020 as provided for under PAS 1, *Presentation of Financial Statements*. The creditor banks executed the waiver for the financial ratio on May 14, 2021 and May 21, 2021. Moreover, on May 31, 2021, all the conditions specified under the Omnibus Security and Intercreditor Agreement were satisfied and accordingly, the Standstill Effective Date Notice was executed by all parties. These are considered as non-adjusting subsequent events for the consolidated financial statements as of December 31, 2020.

As of December 31, 2021, the Company received waivers from its creditor banks waiving the compliance with the relevant financial ratios for each of the quarters for the year ended December 31, 2021 and extends to each of the quarters in the year ending December 31, 2022. As a result of the receipt of these waivers as of December 31, 2021, the portion of the loans



payable of the Company which are payable in 2023 onwards were reclassified to non-current liabilities.

As of April 28, 2022, as a result of the execution of the Standstill Effective Date Notice and the receipt of waivers for the quarterly period starting from July 1, 2021 until December 31,2022, the principal payment schedule remains as stipulated in the original loan agreements (i.e. the earliest maturity date is on 2025). Management believes that it will be able to satisfy the requirements of the creditor banks to retain the existing payment schedules, under the relevant loan agreements.

The Omnibus Security and Intercreditor Agreement amended certain provisions of the loan agreements, which include, among others, the provision of collateral for the Company's loans and changes in the affirmative and negative covenants in relation to sale of assets. The disclosure on the assets pledged as collateral are in Note 10. It also required maintaining debt reserve service account for debt repayment amounting to ₱620.4 million and ₱695.5 million as of December 31, 2021 and 2020, respectively (see Note 7).

Unamortized debt issue cost, presented as a deduction from the Company's loan, amounted to ₱45 million and ₱82 million as of December 31, 2021 and 2020, respectively.

Amortization of debt issue costs amounted to ₱13 million and ₱16 million and interest expense amounted to ₱917 million and ₱1,025 million for the years ended December 31, 2021 and 2020, respectively (see Note 24).

Breakdown of the Company's term loans as of December 31, 2021 and 2020 follows:

	2021	2020
Principal	₽15,673,574	₽16,091,713
Less unamortized transaction costs	45,231	58,105
	15,628,343	16,033,608
Less current portion	1,942,037	16,033,608
Noncurrent portion	₽13,686,306	₽-

Debt issue costs as of December 31, 2021 are amortized over the term of the loans using the effective interest method as follows:

Year	2021	2020
Within one year	₽15,624	₽58,105
More than 1 year but less than 2 years	9,854	_
More than 2 years	19,753	_
	₽45,231	₽58,105

Repayments of loan based on nominal values are scheduled as follows:

Year	2021	2020
Within one year	₽1,957,661	233,921
More than 1 year but less than 2 years	233,921	233,921
More than 2 years	13,481,992	15,623,871
	₽15,673,574	₽16,091,713



17. Obligations for Program Rights

This account represents liabilities to foreign and local film suppliers for program rights purchased by the Company. The liabilities are noninterest-bearing and are payable in equal monthly, quarterly or semiannual installments over a period of one to four years. The amounts presented in the Company's statements of financial position represent the face amounts of the obligations, net of unamortized discounts, which represent the difference between the face amounts and the fair values of the obligations upon initial recognition.

The schedule of repayments as of December 31 is as follows:

	2021			2020		
	Gross Unamortized		Carrying Gro		Unamortized	Carrying
	Value	Discount Value		Value	Discount	Value
Within one year	₽130,742	₽6,353	₽ 124,389	₽245,834	₽12,607	₽233,227
More than one year to four years	159,084	-	159,084	367,349	6,353	360,996
	₽289,826	₽6,353	₽283,473	₽613,183	₽18,960	₽594,223

Interest expense recognized on the obligations amounted to ₱5 million and ₱9 million for the year December 31, 2021 and 2020, respectively.

18. Equity

Capital Stock

Details of authorized and issued capital stock as of December 31, 2021 and 2020 are as follows:

	Number of	
	Shares	Amount
	(Amounts in Thousands,	
	Except Number	of Shares)
Authorized -		
Common shares - ₱1.0 par value	1,300,000,000	₽1,300,000
Preferred shares - ₱0.2 par value	1,000,000,000	200,000
Issued -		
Common shares	872,123,642	₽872,124
Preferred shares	1,000,000,000	200,000

Below is the Company's track record of the registration of securities:

Date of SEC Order			
Rendered Effective or	Authorized		
Permit to Sell Event	Capital Stock	Issued Shares	Issue Price
Registered and Listed Shares (Original Shares) Initial Public Offering March 31, 1992 (IPO) (Primary) Secondary* Employee Stock Option Plan*	₱200,000 200,000 200,000 200,000	111,327,200 12,428,378 18,510,517 1,403,500	₽1.00 15.00 15.00

(Forward)



Date of SEC Order	•
-------------------	---

Rendered Effective or		Authorized		
Permit to Sell	Event	Capital Stock	Issued Shares	Issue Price
June 16, 1993	40% stock dividends	200,000	49,502,074	₽1.00
August 18, 1994	50% stock dividends	500,000	86,620,368	1.00
July 25, 1995	100% stock dividends	1,500,000	259,861,104	1.00
July 2, 1996	50% stock dividends	1,500,000	259,861,104	1.00
January 7, 2014	Issuance	1,500,000	57,836,900	43.125
January 7, 2014	Issuance	1,500,000	34,702,140	43.225

^{*}Included in the 111,327,200 shares existing at the time of the IPO

The Company's total number of common stockholders is 5,975 and 6,542 as of December 31, 2021 and 2020, respectively.

Preferred Shares. The account consists of 1 billion cumulative, voting, non-participating, redeemable and non-convertible preferred shares with a par value of P0.20 per share.

The Company's total number of preferred shareholders is 197 as of December 31, 2021 and 2020, respectively.

ABS-CBN Stock Purchase Plan and Executive Stock Purchase Plan (ABSP). From January 22, 2018 to February 9, 2018, the Company offered to eligible participants its ABSP Program where employees may subscribe to the Company's shares up to a maximum of 5% of total authorized shares.

Participants eligible in the ABSP are non-managers, managers and up, board members and selected artists with at least one year of tenure. Non-managers may subscribe up to a maximum of 2,000 shares per participant while managers and artists may subscribe up to a maximum of shares equivalent to 2.5 months of their monthly salary or income. Members of the BOD may subscribe up to 100,000 shares. The subscription price for the first 2,000 shares will be at a 15% discount on the closing price as at the offer date or 45-day weighted closing prices, whichever is lower. There will be no discount on the subscription price for the shares subscribed in excess of 2,000 shares. The subscription price will be paid in five years.

On February 28, 2018, the Company accepted the total ABSP subscription from participants of 11,391,500 common shares. As of December 31, 2021 and 2020, remaining ABSP subscription from participants is at 3,300,177 common shares and 4,333,717 common shares, respectively.

The primary terms of the grant are as follows:

Grant date	February 28, 2018
Number of options granted	11,391,500
Offer price per share	₽29.50
Option value per share	₽2.22

The fair value of equity-settled share options granted is estimated as at the date of grant using the Black-Scholes Option Model, taking into account the terms and conditions upon which the options were granted. The following table lists the inputs to the model used for the option grants:

Expected volatility	22.38%
Weighted average share price	₽29.50
Risk-free interest rate	4.71%
Expected life of option	5 years
Dividend yield	1.89%



The expected volatility reflects the assumption that the historical volatility is indicative of future trends, which likewise, may not necessarily be the actual outcome. The expected life of the options is based on historical data and is not necessarily indicative of exercise patterns that may occur. No other features of options grant were incorporated into the measurement of the fair value of the options.

As at December 31, 2021 and 2020, there are no exercisable shares under ABSP.

The ABSP does not have a dilutive effect because the average market price of the common shares during the period is less than the exercise price of the option.

Retained Earnings

The Company's loan agreement with its creditors limits the declaration of dividends up to 50% of the net income after tax for the immediately preceding financial year. This limitation has been in effect since 2004 resulting to an accumulation of unappropriated retained earnings (see Note 16).

On February 27, 2013, the Company's BOD approved the appropriation of retained earnings of \$\mathbb{P}16,200\$ million, including the specific projects and timeline. The appropriated retained earnings is set aside for capital expenditures particularly for the purchase of the Company's property and equipment needed for business operations and expansion over a period of five years. On May 27, 2021, the Company's BOD approved the release from appropriation, retained earnings of \$\mathbb{P}16,200\$ million set aside for capital expenditures.

As of December 31, 2021 and 2020, the Company has no retained earnings available for declaration.

Treasury Shares and PDRs Convertible to Common Shares

Details of treasury shares and PDRs convertible to common shares as of December 31, 2021 and 2020 are as follows:

	Treasury	PDRs Convertible		
	Shares	to Common Shares	Total	Amount
Balance at beginning				
and end of year	21,322,561	27,828,645	49,151,206	₽1,638,719

PDRs convertible to common shares represent ABS-CBN Holdings PDRs held by the Company which are convertible into ABS-CBN shares. Each PDR grants the holders, upon payment of the exercise price and subject to certain other conditions, the delivery of one ABS-CBN share or the sale of and delivery of the proceeds of such sale of one ABS-CBN share. The ABS-CBN shares are still subject to ownership restrictions on shares of corporations engaged in mass media and ABS-CBN may reject the transfer of shares to persons other than Philippine nationals. The PDRs were listed in the PSE on October 7, 1999 and may be exercised at any time from said date. Any cash dividends or other cash distributions in respect of the underlying ABS-CBN shares shall be applied by ABS-CBN Holdings, issuer of PDRs, towards payment of operating expenses and any amounts remaining shall be distributed pro-rata among outstanding PDR holders.

19. Related Party Transactions

Parties are considered to be related if one party has the ability, directly or indirectly, to control the other party or exercise significant influence over the other party in making financial and operating decisions. Parties are also considered to be related if they are subject to common control.



The Company's BOD has the overall responsibility in ensuring that transactions with related parties are handled in a sound and prudent manner, with integrity and in compliance with applicable laws and regulations. The BOD approves material related party transactions prior to entering into said transactions should it be determined that all related party transactions within the 12-month period meet the aggregate threshold for material related party transactions which is 10% of the Company's total assets based on its latest audited financial statements. Related party transactions that involves exclusive contracts regardless of amounts or provided by a related party servicing 30% or more of its business with the Company shall be reviewed and approved by a board-level Risk Management Committee.

<u>Transactions with Related Parties</u>
Significant transactions of the Company with its related parties are as follows:

	Nature	2021	2020
Subsidiaries:			
Advances from Makati KFT	Advance payment for masterline production	₽1,971,942	₽–
Advances from Makati KFT	Advances from subsidiary	1,201,647	_
Services rendered for Makati KFT	Service revenue	413,357	_
Management fee	Management fee	320,094	372,428
Expenses and charges paid for by the Company which are reimbursed by	Rent, utilities, other services and other		
the concerned related parties	intercompany charges	304,454	327,598
Expenses paid by the Company to Big Dipper	Service fees	132,343	392,191
Intercompany revenue	Rent and fleet charges	129,142	214,590
Loan to Sky Cable	Loan and interest	29,787	31,469
Loan to Play Innovations, Inc.	Loan and interest	29,070	20,224
Associate and Joint Venture:			
Airtime revenue from A CJ O	Airtime fees	_	16
Entities under common control:			
Expenses paid by the Company to Goldlink Securities and Investigation Services Incorporated (Goldlink) and other related parties	Service fees and utilities expenses	81,677	100,715
Expenses and charges paid for by the Company which are reimbursed by the concerned related parties	Rent, utilities, other services and other intercompany charges	10,310	10,788
Loan to INAEC	Loan and interest	860	1,775

The related receivables from related parties, presented under "Trade and other receivables" account and payables to related parties, presented under "Trade and other payables" account in the Company's statements of financial position are as follows:

	Terms	Conditions	2021	2020
Due from related parties (see Note 5)				
Entities under common control:				
INAEC Aviation	30 days upon receipt of billings; noninterest-bearing	Unsecured, no impairment	₽103,004	₽97,582
First Philippine Holdings Corporation	30 days upon receipt of billings; noninterest-bearing	Unsecured, no impairment	5,045	4,931
Rockwell Land Corp.	30 days upon receipt of billings; noninterest-bearing	Unsecured, no impairment	4,432	2,012
Goldlink	30 days upon receipt of billings; noninterest-bearing	Unsecured, no impairment	2,897	-
Others	30 days upon receipt of billings; noninterest-bearing	Unsecured, no impairment	1,540	1,540

	Terms	Conditions	2021	2020
Subsidiaries:				
CTI	30 days upon receipt of billings; noninterest-bearing	Unsecured, impairment of ₱3,008,514 in 2021 and 2020	₽3,008,544	₽3,008,514
Sapientis	30 days upon receipt of billings; noninterest-bearing	Unsecured, fully impaired in 2021 and 2020	2,880,551	2,880,551
ABS-C	30 days upon receipt of billings; noninterest-bearing	Unsecured, impairment of ₱2,704,191 in 2021 and 2020	2,814,705	2,806,116
RHC	30 days upon receipt of billings; noninterest-bearing	Unsecured, no impairment	2,009,930	1,973,843
ABS-CBN Studios	30 days upon receipt of billings; noninterest-bearing	Unsecured, no impairment	1,080,112	1,054,558
Play Innovations, Inc.	One to two years, interest-bearing	Unsecured, fully impaired	700,000	700,000
	30 days upon receipt of billings; noninterest-bearing	Unsecured, impairment of ₱88,333 in 2021 and 2020	700,541	611,302
ABS-CBN Themed Experiences	30 days upon receipt of billings; noninterest-bearing	Unsecured, impairment of ₱263,961 in 2021 and 2020	327,456	324,519
Sky Cable	Two years, interest-bearing	Unsecured, no impairment	100,762	545,000
Creative Programs, Inc.	30 days upon receipt of billings; noninterest-bearing	Unsecured, no impairment	178,284	315,566
iConnect Convergence, Inc.	30 days upon receipt of billings; noninterest-bearing	Unsecured, no impairment	96,956	284,747
Cinescreen	30 days upon receipt of billings; noninterest-bearing	Unsecured, no impairment	55,563	53,108
ABS-CBN Global - Philippine Branch	30 days upon receipt of billings; noninterest-bearing	Unsecured, no impairment	53,347	362,883
ABS-CBN Integrated	30 days upon receipt of billings; noninterest-bearing	Unsecured, no impairment	17,004	17,265
ABS-CBN Shared Service Center PTE. Ltd.	30 days upon receipt of billings; noninterest-bearing	Unsecured, no impairment	12,658	12,521
Others	30 days upon receipt of billings; noninterest-bearing	Unsecured, impairment of ₱3,651 in 2021 and 2020	944,956	638,164
Joint Ventures:	20.1	YY 1	50.50	70.504
ALA Sports	30 days upon receipt of billings; noninterest-bearing	Unsecured, no impairment	78,569	78,584
A CJ O	30 days upon receipt of billings; noninterest-bearing	Unsecured, no impairment	13,553	4,019
Daum Kakao	30 days upon receipt of billings; noninterest-bearing	Unsecured, no impairment	985	985
Affiliates:				
ABS-CBN Lingkod Kapamilya*	30 days upon receipt of billings; noninterest-bearing	Unsecured, no impairment	22,263	23,542
Knowledge Channel Foundation, Inc.**	30 days upon receipt of billings; noninterest-bearing	Unsecured, no impairment	2,873	2,873
ABS-CBN Holdings	30 days upon receipt of billings;	Unsecured,	229	5,439
Eugenio Lopez Foundation, Inc.**	noninterest-bearing 30 days upon receipt of billings; noninterest-bearing	no impairment Unsecured, no impairment	9	9
	noninterest-bearing	по пправинен	₽15,216,768	₽15,810,173
	Terms	Conditions	2021	2020
Due to related parties (see Note 14)	Terms	Conditions	2021	2020
Subsidiaries:				
The Big Dipper Digital Content	30 days upon receipt of billings; noninterest-bearing	Unsecured	₽3,364,316	₽3,089,570
Makati Kft.	30 days upon receipt of billings; noninterest-bearing	Unsecured	882,189	_
ABS-CBN International	30 days upon receipt of billings; noninterest-bearing	Unsecured	1,147,843	1,024,411
SNN	30 days upon receipt of billings; noninterest-bearing	Unsecured	370,567	258,788
ABS-CBN Shared Service Center PTE. Ltd. – Regional Operating Headquarters	30 days upon receipt of billings; noninterest-bearing	Unsecured	307,307	167,575

(Forward)

	Terms	Conditions	2021	2020
ABS-CBN Hungary	30 days upon receipt of billings; noninterest-bearing	Unsecured	₽304,731	₽1,111,972
ABS-CBN Films	30 days upon receipt of billings; noninterest-bearing	Unsecured	197,403	268,058
ABS-CBN Australia	30 days upon receipt of billings; noninterest-bearing	Unsecured	110,388	98,783
ABS-CBN Europe	30 days upon receipt of billings; noninterest-bearing	Unsecured	89,359	63,327
TV Foods	30 days upon receipt of billings; noninterest-bearing	Unsecured	_	5,107
Others	30 days upon receipt of billings; noninterest-bearing	Unsecured	233,956	205,422
Others:	č			
Bayan Foundation**	30 days upon receipt of billings; noninterest-bearing	Unsecured	6,231	6,231
Others	30 days upon receipt of billings; noninterest-bearing	Unsecured	7,343	7,135
Total			₽7,021,633	₽6,306,379

^{*}Corporate social responsibility sector of ABS-CBN; with common officers and directors

Other transactions with related parties are as follow:

- a. Advances to officers and employees amounted to ₱566 million and ₱975 million as of December 31, 2021 and 2020, respectively (see Note 5).
- b. As of December 31, 2021 and 2020, deposits for future subscriptions in Sky Vision, Digital Footprint, The Chosen Bun and Callirrhoe amounted to ₱1,573 million, ₱17 million, ₱23 million and ₱9 million, respectively. As of December 31, 2021 and 2020, advances to Sky Cable and ABS-CBN Hungary intended for conversion into equity amounted to ₱13 million. These are recorded under "Investments in and advances to subsidiaries, joint ventures and associates" in the statements of financial position (see Note 8).
- c. The Company's loans granted to Play Innovations, Inc. amounted to ₱700 million as of December 31, 2021 and 2020. These loans have a term of one to two years with fixed interest rate of 4% per annum. Interest income amounted to ₱30 million and ₱20 million in 2021 and 2020, respectively (see Note 24).
- d. On July 3, 2014, the Company granted a loan to Sky Cable amounting to ₱2 billion. The loan has a term of two years with fixed interest rate equivalent to 3.75% per annum. In 2016, the Company granted the term extension of the loan to two years with fixed interest rate equivalent to 3.875% per annum. Partial settlement of loan amounting to ₱1.5 billion was made on December 20, 2017. In 2019, the Company granted the term extension of the loan to 3 years with fixed interest rate equivalent to 4.06% per annum. On December 2, 2020, the parties agreed to change the interest rate to a fixed rate of 5.70% per annum until its maturity on September 2, 2022. The change in the interest rate did not result to a substantial modification. The outstanding loan receivable is presented as part of "Due from related parties" under the "Trade and other receivables" account in 2021 and 2020. Interest income amounted to ₱30 million and ₱32 million in 2021 and 2020, respectively (see Note 24).
- e. The Company has advances to ALA Sports amounting to ₱80 million and ₱81 million as at December 31, 2021 and 2020.
- f. The Company provided an allowance for ECL on its receivables with CTI, Sapientis, ABS Convergence, Play Innovations, Inc. and ABS-CBN Themed Experiences as a consequence, among others, of the denial by the House of Legislative Franchises of the Company's franchise application and the lapse of the franchise of ABS-C. As of December 31, 2021 and 2020, the allowance for ECL amounted to \$\frac{1}{2}\$9.6 billion.



^{**}Corporate social responsibility sector of Lopez Group

- g. In 2021, the Company entered into a masterline production agreement with Makati Kft wherein the Company will produce audio-video visual content for Makati Kft. The related party paid the Company amounting to ₱1.9 billion as advances for the masterline production which is recorded as "Contract liability" (see Note 15).
- h. Other transactions with related parties included cash advances for working capital requirements.

The Company's Board of Directors reviews and approves material transactions with related parties which are 10% or higher than the Company's total assets, ensuring that these transactions are in the best interest of the Corporation, after considering all the relevant facts and circumstances available.

Terms and Conditions of Transactions with Related Parties

Except for transactions identified in the previous section as interest-bearing, outstanding balances at financial reporting date are unsecured, interest-free and settlement occurs in cash and are collectible or payable on demand. For the years ended December 31, 2021 and 2020, the Company recorded provision for ECL relating to amounts owed by related parties amounting to \$\mathbb{P}9.6\$ billion. This assessment is undertaken at each financial year through examining the financial position of the related party and the market in which the related party operates.

Compensation and Benefits of Key Management Personnel of the Company

	2021	2020
Compensation (see Notes 21 and 23)	₽378,948	₽387,337
Pension costs (see Note 26)	35,128	35,906
	₽ 414,076	₽423,243

20. Revenues

The Company's disaggregated revenue information follows:

	2021	2020
Advertising revenue (see Note 19)	₽4,422,346	₽6,068,167
Ancillary rights	748,761	270,664
Subscription revenue	594,248	200,495
Royalty income	97,242	94,022
Admission revenue / ticket sales	79,434	35,238
Sale of goods	9,831	460,038
Others	247,651	298,934
	₽6,199,513	₽7,427,558

Others include revenues earned from short-messaging-system and wardrobe rental.



21. Production Costs

	2021	2020
Personnel expenses (see Notes 19, 23 and 26)	₽2,906,636	₽5,024,522
Facilities related expenses (see Notes 19)	1,575,778	2,522,560
Amortization of program rights (see Note 11)	786,421	1,024,425
Depreciation and amortization (see Note 9)	651,138	691,259
Travel and transportation	311,177	314,565
Set requirements	220,404	354,433
Catering and food expenses	116,460	117,809
Loss on extinguishment of program rights (Note 11)	80,019	_
Prizes	40,548	37,977
License fees and royalties expense	33,458	59,741
Advertising and promotions	12,265	8,598
Other program expenses	460,315	229,872
	₽7,194,619	₽10,385,761

Personnel expenses include talent fees, salaries and other employee benefits.

Other program expenses include, but are not limited to, supplies, advertising and other expenses related to various programs during the year.

The Company incurred expenses of ₱377.0 million and ₱571.8 million relating to ongoing efforts to mitigate risks of COVID-19 to production personnel and financial assistance in 2021 and 2020, respectively, which is recorded in various expense line items in production costs.

22. Cost of Sales and Services

Cost of sales consists of the following:

	2021	2020
Inventory cost (see Note 6)	₽17,914	₽283,263
Others	22,663	8,023
	₽40,577	₽291,286

Other cost of sales pertains to packaging, re-kitting and other marketing and selling costs related to the inventories.

Cost of services consists of the following:

	2021	2020
Synchronization rights	₽13,846	₽17,553
Commission and incentive	_	645
Others	_	103
	₽13,846	₽18,301



23. General and Administrative Expenses

	2021	2020
Personnel expenses (see Notes 19 and 26)	₽1,870,282	₽3,550,415
Contracted services	494,539	1,389,838
Depreciation and amortization (see Note 9)	470,532	584,230
Facilities related expenses (see Note 27)	328,272	570,847
Taxes and licenses	274,378	355,826
Research and survey	237,023	191,643
Advertising and promotions	113,512	135,993
Provision for inventory losses (see Note 6)	83,132	583,116
Dues and subscriptions	40,335	105,319
Supplies expense expenses	9,949	44,318
Provision for ECL (see Note 5)	7,748	264,749
Donations and contributions	845	85,538
Catering and food expense	342	41,665
Other expenses	539,532	590,319
	₽ 4,470,421	₽8,493,816

Other expenses consist mainly of supplies expense, catering and food expenses and transportation and travel expenses.

Personnel expenses, included under "Production costs" and "General and administrative expenses" accounts, in the statements of comprehensive income, consists of the following:

	2021	2020
Salaries and wages	₽3,366,442	₽5,424,677
Other employee benefits (see Note 26)	1,037,266	2,628,403
Pension and separation benefits (see Note 26)	373,210	521,857
	₽4,776,918	₽8,574,937

The Company incurred expenses of ₱54.6 million and ₱257.3 million relating to projects for COVID-19 prevention and "Pantawid Pag-ibig" in 2021 and 2020, respectively, which is recorded in various line items in general and administrative expenses.

24. Other Income and Expenses

Finance Costs

	2021	2020
Interest expense (see Notes 16, 17 and 27)	₽924,382	₽1,045,365
Amortization of debt issue costs (see Note 16)	12,874	15,801
Bank service charges	2,794	4,786
	₽940,050	₽1,065,952



The following are the sources of the Company's interest expense:

	2021	2020
Loan agreements (Note 16)	₽916,788	₽1,025,031
Lease liabilities (Note 27)	2,980	11,376
Others (Note 17)	4,614	8,958
	₽924,382	₽1,045,365
erest Income		
	st income:	
ne following are the sources of the Company's interest	st income:	
	st income: 2021	2020
ne following are the sources of the Company's intere	2021	2020 ₱53,468 133,060
Due from related parties (see Note 19)	2021 ₽59,717	₱53,468 133,060
Due from related parties (see Note 19) Cash and cash equivalents (see Note 4)	2021 ₱59,717 1,038	₽53,468
Due from related parties (see Note 19) Cash and cash equivalents (see Note 4)	2021 ₱59,717 1,038 645	₱53,468 133,060 6,455
Due from related parties (see Note 19) Cash and cash equivalents (see Note 4)	2021 ₱59,717 1,038 645	₱53,468 133,060 6,455

Other	· Income -	net
-------	------------	-----

	2021	2020
Management fees (see Note 19)	₽320,094	₽372,428
Gain (loss) on sale of property and equipment		
(see Note 9)	184,418	(36,732)
Intercompany revenue (see Note 19)	134,970	206,548
Leasing operation (see Notes 19 and 28)	20,412	22,761
Dividend income (see Note 19)	7,245	7,862
Others - net	22,838	(51,885)
	₽689,977	₽520,982

25. Income Taxes

The provision for (benefit from) income tax is as follows:

	2021	2020
Current	₽25,729	₽_
Deferred	(260,223)	157,564
	(P 234,494)	₽157,564

Significant components of net deferred tax liabilities are as follows:

	2021	2020
Deferred income tax asset on:		
NOLCO	₽35,613	₽_
Deferred income tax liabilities on:		
Capitalized interest, duties and taxes		
(net of accumulated depreciation)	(177,459)	(221,498)
Gain on acquisition and exchange of debt	, , , ,	· · · · ·
(net of accretion)	(70,447)	(84,536)
Right-of-use assets - net	(1,855)	(2,227)
Unrealized foreign exchange gain - net	_	(166,110)
	(₽214,148)	(P 474,371)



The deferred tax assets for the following deductible temporary differences have not been recognized because management believes that it is not probable that sufficient future taxable income will be available to allow such deferred tax assets to be realized.

	2021	2020
NOLCO	₽14,700,823	₽11,899,298
Allowance for ECL	10,124,691	10,134,631
Accrued pension obligation and other employee		
benefits	4,800,829	4,697,064
Customers' deposits	3,012,673	501,498
Allowance for inventory losses	655,483	572,351
Allowance for impairment losses on investments in		
subsidiaries and associates	365,244	318,075
Provision for probable losses	190,246	177,884
Allowance for impairment losses on property and		
equipment and other noncurrent assets	144,653	68,839
Unrealized foreign exchange loss – net	123,405	_
Marketing and advertising expenses	95,800	29,627
MCIT	34,111	172,338
Lease liabilities (net of right-of-use assets)	3,952	4,788
Unamortized debt issue costs	862	3,774
Others	306,909	297,896

MCIT incurred in 2018 amounting to ₱164 million expired in 2021. MCIT incurred in 2017 amounting to ₱32 million expired in 2020.

Details of MCIT that can be claimed as tax credit against future RCIT are as follows:

Year Incurred	Expiry Dates	Amount
2019	December 31, 2022	₽8,382
2021	December 31, 2024	25,729
		₽34,111

On September 30, 2020, the BIR issued Revenue Regulations No. 25-2020 implementing Section 4(bbbb) of "Bayanihan to Recover As One Act" which states that the NOLCO incurred for taxable years 2020 and 2021 can be carried over and claimed as a deduction from gross income for the next five (5) consecutive taxable years immediately following the year of such loss.

As of December 31, 2021, the Company has incurred NOLCO in taxable year 2020 which can be claimed as deduction from the regular taxable income for the next five (5) consecutive taxable years pursuant to the Bayanihan to Recover As One Act, as follows:

Year Incurred	Availment Period	Amount
2020	2021 to 2025	₽11,899,298
2021	2022 to 2026	2,943,979

Movement in the deferred tax liabilities follow:

	2021	2020
Balances at beginning of year	(₽474,371)	(₱316,807)
Deferred taxes recognized in profit or loss	260,223	(157,564)
Balances at end of year	(₽214,148)	(P 474,371)



The reconciliation of statutory tax rate to effective tax rate applied to income before income tax is as follows:

	2021	2020
Statutory tax rate	25%	30%
Effect of change in income tax rate	1%	0%
Additions to (reduction in) income tax from the tax		
effects of:		
Dividend income exempt from income tax	0%	0%
Interest income subjected to final tax	0%	(1%)
Nondeductible interest expense and others	(22%)	(30%)
Effective tax rate	4%	(1%)

26. Pension and Other Employee Benefits

This account consists of:

	2021	2020
Pension obligation	₽3,252,875	₽3,068,587
Other employee benefits	1,177,150	1,236,778
	₽4,430,025	₽4,305,365
	2021	2020
Current (see Note 14)	₽143,553	₽72,243
Noncurrent	4,286,472	4,233,122
	₽4,430,025	₽4,305,365

a. Pension Plan

The Company has a funded, noncontributory and actuarially computed pension plan covering substantially all of its employees. The benefits are based on years of service and compensation during the last year of employment. Actuarial valuation is performed every year-end. Latest actuarial valuation report is as of December 31, 2021.

The following tables summarize the components of net pension expense recognized in the Company's statements of income and accrued pension obligation recognized in the Company's statements of financial position:

Net Pension Expense

	2021	2020
Current service cost	₽272,035	₽355,082
Net interest cost	101,175	119,914
Past service cost	_	46,861
Net pension expense	₽373,210	₽521,857



Accrued Pension Obligation

	2021	2020
Present value of obligation	₽3,678,676	₽3,874,587
Fair value of plan assets	(425,801)	(806,000)
Accrued pension obligation	₽3,252,875	₽3,068,587

Changes in the present value of the defined benefit obligation are as follow:

	2021	2020
Defined benefit obligation at beginning of the year	₽3,874,587	₽4,753,104
Current service cost	272,035	355,082
Past service cost	_	46,861
Actuarial loss (gain) due to:		
Changes in financial assumptions	(32,238)	329,680
Changes in demographic assumptions	(329,033)	
Experience adjustments	342,763	(340,516)
Interest cost	124,689	178,691
Benefits paid from retirement fund	(318,174)	(841,852)
Benefits paid from company operating funds	(255,953)	(606,464)
Defined benefit obligation at end of year*	₽3,678,676	₽3,874,587

^{*}includes benefit payable for amounting to P191 million and P301 million as of December 31, 2021 and 2020, respectively.

Change in the fair value of plan assets are as follow:

	2021	2020
Fair value of plan assets at beginning of year	₽805,999	₽1,752,487
Interest income included in net interest cost	23,514	58,777
Actual return excluding amount included in net		
interest cost	(85,538)	(163,413)
Benefits paid from retirement fund	(318,174)	(841,852)
Fair value of plan assets at end of year	₽425,801	₽805,999

The Company does not expect to contribute to the retirement fund in 2022.

Changes in net pension liability are as follow:

	2021	2020
Balance at beginning of year	₽3,068,587	₽3,000,616
Pension expense	373,210	521,857
Remeasurement loss in OCI	67,031	152,577
Benefits paid	(255,953)	(606,463)
Net pension liability at end of year	₽3,252,875	₽3,068,587

The major categories of plan assets as a percentage of the fair value of total plan assets are as follows:

	2021	2020
		(Percentage)
Short-term equity investment	99.2	88.4
Investment in fixed/floating rate treasury note	0.8	11.6
	100.0	100.0



The principal assumptions used in determining pension benefit obligation for the Company's plan are shown below:

	December 31		January 1
	2021	2021	2020
Discount rate	4.98%-5.03%	3.64%-3.75%	4.79%-5.11%
Future salary rate increases	2.67%-6.4%	2.67%-6.4%	2.67%-6.4%

The pension fund is actively managed by the retirement committee, composed of five members, four of whom are executive staff of the Company and beneficiaries of the plan.

The retirement committee of the beneficial trust fund uses an investment approach with the objective of maximizing the long-term expected return of plan assets. The plan's investment portfolio seeks to achieve regular income, long-term capital growth and consistent performance over its own portfolio benchmark. In order to attain this objective, the Trustee's mandate is to invest in a diversified portfolio of fixed income and equities. The investment portfolio consists of investment in equity and fixed income securities of 99% and 1% as of December 31, 2021, respectively, and 88% and 12% as of December 31, 2020, respectively.

On July 27, 2010, the retirement committee of the retirement fund approved the following:

- a. Acquisition of ABS-CBN securities to fully fund the retirement fund deficiency;
- b. Allow the acquisition of Lopez Holdings shares and shares of other listed companies;
- c. Migrate to an investment management account arrangement in lieu of a "Trusteed" arrangement with BDO; and
- d. Appoint an investment officer of the retirement plan.

The fair value of the plan assets allocation as at December 31, 2021 and 2020 are as follows:

	2021	2020
Fixed Income:		
Short-term	₽3,439	₽93,899
Equities:		
Investment in shares of stock and other securities of		
related parties	422,362	712,100
	₽425,801	₽806,000

Short-term Fixed Income. Short-term fixed income investment includes investments in short term UITF including money market funds and short-term funds in 2021 and 2020.

Medium and Long-term Fixed Income. Investments in medium and long-term fixed income include Philippine-peso denominated bonds, such as government securities, corporate bonds, notes and debt securities and equity investment in preferred shares.

Equities. These pertain to investments in shares of stock and other securities of related parties and other companies listed in the PSE.

Investments in Shares of Stock and Other Securities of Related Parties. These pertain to investments in ABS-CBN PDRs and common shares and Lopez Holdings and Rockwell Land common shares.



December 31, 2021

	Number of			Unrealized
	Shares	Cost	Fair Value	Gain (Loss)
ABS-CBN PDRs	34,903,160	₽1,515,862	₽416,045	(₽1,099,817)
ABS-CBN Common	501,320	24,052	6,317	(17,735)
	35,404,480	₽1,539,914	₽422,362	(₱1,117,552)

December 31, 2020

			-,	
	Number of			Unrealized
	Shares	Cost	Fair Value	Gain (Loss)
ABS-CBN PDRs	34,903,160	₽1,515,862	₽439,780	(P 1,076,082)
ABS-CBN Common	501,320	24,052	5,855	(18,197)
Lopez Holdings	65,996,580	227,173	245,507	18,334
Rockwell Land	13,609,433	27,433	20,958	(6,475)
	115,010,493	₽1,794,520	₽712,100	(₽ 1,082,420)

As of December 31, 2021 and 2020, the value of each ABS-CBN PDRs held by the retirement fund is at ₱11.92 and ₱12.60, respectively.

Total loss from investments in shares of stock and other securities of related parties amounted to ₱1,118 million and ₱1,082 million in 2021 and 2020, respectively.

The movements in remeasurement gain on retirement benefits, net of income tax, are as follows:

	2021	2020
Balance at beginning of the year	(₽2,077,151)	(₱1,924,574)
Remeasurement gain (loss) recognized in OCI:		
PVBO	18,507	10,836
FVPA	(85,538)	(163,413)
Total	(67,031)	(152,577)
Balance at the end of the year	(₽2,144,182)	(₱2,077,151)

b. Other Employee Benefits

Other employee benefits consist of accumulated employee vacation and sick leave entitlement.

	2021	2020
Current service cost	₽65,184	₽96,137
Net interest cost	40,690	80,611
Actuarial loss (gain)	(129,092)	(54,169)
Net benefit expense	(₽23,218)	₽122,579

Changes in the present value of the defined benefit obligation are as follow:

	2021	2020
Defined benefit obligation at beginning of year	₽1,236,778	₽1,774,481
Current service cost	65,184	96,137
Interest cost	40,690	80,611
Actuarial gain	(129,092)	(54,169)
Benefits paid	(36,410)	(660,282)
Defined benefit obligation at end of year	₽1,177,150	₽1,236,778



The sensitivity analysis in the following table has been determined based on reasonably possible changes of each significant assumption on the defined benefit obligation as of the end of the reporting period, assuming all other assumptions were held constant.

		Increase (decrease) in defined benefit obligation		
	2021	2022		
Discount rate:				
Increase by 1%	(P 232,285)	(₱273,107)		
Decrease by 1%	265,122	314,767		
Future salary increases:				
Increase by 1%	(280,009)	(325,028)		
Decrease by 1%	249,628	287,346		

The average duration of the defined benefit obligation at the end of the period is 12.97 to 14.62 years.

Shown below is the maturity analysis of the undiscounted benefit payments:

	2021	2020
Less than one year	₽761,723	₽562,936
More than one year to five years	1,274,050	1,381,710
More than five years to 10 years	2,018,946	1,897,307
More than 10 years to 15 years	2,007,395	2,028,675
More than 15 years to 20 years	1,873,057	1,825,901
More than 20 years	2,386,874	2,649,027

27. Non-current Assets Held for Sale

In 2021, the Company classified certain transmitter equipment and land under investment properties amounting to ₱38 million and ₱136 million, respectively, as noncurrent assets held for sale (see Notes 9 and 10). The sale is expected to be completed within a year from the reporting date. In February 2022, the Company completed the sale of its transmitter equipment for ₱99 million (see Note 38).

Noncurrent assets held for sale are included as part of "Content Production and Distribution" business segment until December 31, 2021 (see Note 5).

28. Commitments

Partnership Agreements

In 2021 and 2020, the Company has continued partnerships with various reputable companies that will allow the Company to broaden the reach of its Free-to-Air content for a period of 2 to 5 years.

Operating Lease

As Lessee. The Company lease office facilities, transmitters, space and satellite equipment. These lease agreements include extension and termination options. These options are negotiated by management to provide flexibility in managing the leased-asset portfolio and align with the



Company's business needs. Management exercises significant judgement in determining whether these extension and termination options are reasonably certain to be exercised.

The following are the amounts recognized in the Company's statement of income in 2021 and 2020:

	2021	2020
Expenses relating to short-term leases (included under		
"Facilities-related expense" in production cost)	₽62,304	₽74,893
Depreciation expense of right-of-use asset	15,091	40,163
Interest expense on lease liability	2,980	11,376
Expenses relating to short-term leases (included under		
"Facilities-related expense" in general and		
administrative expenses)	2,258	54,586
Total amount recognized in the statement of		
comprehensive income	₽82,633	₽181,018

The rollforward analysis of lease liability is as follows:

	2021	2020
Balance at beginning of year	₽43,056	₽171,798
Additions	10,177	317
Interest expense	2,980	11,376
Interest paid	(2,980)	(11,376)
Termination	_	(77,600)
Payments	(15,927)	(51,459)
Balance at end of year	37,306	43,056
Less current portion	13,609	12,479
	₽23,697	₽30,577

Shown below is the maturity of the undiscounted lease payments:

	2021	2020
Within one year	₽13,462	₽15,525
After 1 year but not more than 5 years	28,820	34,338
	₽42,282	₽49,863

As Lessor. The Company has entered into commercial property leases on its building, consisting of the Company's surplus office buildings. These non-cancelable leases have remaining non-cancelable lease terms of 3 to 5 years. All leases include a clause to enable upward revision of the rental charge on a predetermined rate.

Future minimum rentals receivable under non-cancelable operating leases are as follow:

	2021	2020
Within one year	₽5,424	₽5,308
After one year but not more than five years	3,874	281
	₽9,298	₽5,589



29. Financial Risk Management Objectives and Policies

The Company's principal financial instruments comprise cash and cash equivalents, financial assets at FVOCI and interest-bearing loans and borrowings. The main purpose of these financial instruments is to raise funds for the Company's operations. The Company has various other financial assets and liabilities such as trade receivables and trade payables, which arise directly from its operations.

It is, and has been throughout the year under review, the Company's policy that no trading in financial instruments shall be undertaken.

The main risks arising from the Company's financial instruments are foreign currency risk, credit risk and liquidity risk. The BOD reviews and agrees on the policies for managing each of these risks and they are summarized below:

Cash Flow Interest Rate Risk

The Company's exposure to the risk for changes in market interest rates relates primarily to the Company's debt obligations with floating interest rates.

To manage this mix in a cost-efficient manner, it is the Company's policy to enter into interest rate swaps whenever the need arises. As at December 31, 2021 and 2020, there are no freestanding derivative contracts.

Interest on financial instruments classified as floating rate is repriced at intervals of three months. Interest on financial instruments classified as fixed rate is fixed until the maturity of the instrument. The other financial instruments of the Company that are not included in the above tables are noninterest-bearing and are therefore not subject to interest rate risk.

Foreign Currency Risk

It is the Company's policy to enter into cross currency swaps whenever the need arises to manage foreign currency risk and eliminate the variability of cash flows due to changes in the fair value of the foreign-currency denominated debt with maturity of more than one year.

As of December 31, 2021 and 2020, there are no freestanding derivative contracts and all the Company's long-term loan obligations are generally in Philippine currency.

The Company, however, has transactional currency exposures. Such exposure arises when the transaction is denominated in currencies other than the functional currency of the operating unit or the counterparty.

The tables in the next page present the Company's significant foreign currency-denominated financial assets and liabilities and their Philippine peso equivalents as of December 31, 2021 and 2020.



			2021		
					Philippine Peso
	USD	EUR	GBP	AUD	Equivalent
Financial assets:					
Cash and cash equivalents	9,030	-	-	_	460,530
Trade and other receivables	9,193	163	77	1	483,647
	18,223	163	77	1	944,177
Financial liabilities:					-
Trade and other payables	(341,559)	(1,314)	(482)	(413)	(17,544,273)
Obligations for program rights	(770)	-	-	-	(39,270)
	(342,329)	(1,314)	(482)	(413)	(17,583,543)
Net foreign currency-denominated	` ' '		` /	` ` ` ` ` `	
financial liabilities	(324,106)	(1,151)	(405)	(412)	(16,639,366)
			2020		
					Philippine Peso
	USD	EUR	GBP	AUD	Equivalent
Financial assets:					
Cash and cash equivalents	5,250	_	_	_	252,127
Trade and other receivables	4,860	131	67	1	245,480
	10,110	131	67	1	497,607
Financial liabilities:					
Trade and other payables	(218,868)	(363)	(378)	(388)	(10,570,742)
Obligations for program rights			`^	`	_
	(218,868)	(363)	(378)	(388)	(10,570,742)
Net foreign currency-denominated	` ' '	`	`	` '	
financial assets liabilities	(208.758)	(232)	(311)	(387)	(10.073.135)

In translating the foreign currency-denominated monetary assets and liabilities into Philippine peso amounts, the Company used the following exchange rates:

Currency	Exchange Rates		
	2021	2020	
USD	51.00	48.02	
EUR	57.99	58.83	
GBP	69.02	64.86	
AUD	37.04	36.53	

The following table demonstrates the sensitivity to a reasonably possible change in foreign exchange rates, with all other variables held constant, of the Company's income before income tax. There is no other impact on the Company's equity other than those already affecting net income.

	2021		2020	
	Increase		Increase	
	(Decrease)		(Decrease)	
	in ₽ to Foreign	Effect on	in ₱ to Foreign	Effect on
	Currency	Income Before	Currency	Income Before
	Exchange Rate	Income Tax	Exchange Rate	Income Tax
USD	0.80%	(₱132,235)	0.10%	(₱9,372)
	(0.30%)	49,588	(0.55%)	53,479
EUR	0.70%	(467)	0.76%	(104)
	(0.80%)	534	(0.43%)	59
GBP	1.10%	(307)	0.77%	(155)
	(0.60%)	168	(0.95%)	193
AUD	0.90%	(137)	1.41%	(200)
	(0.80%)	122	(1.13%)	160



The change in currency rate is based on the Company's best estimate of expected change considering historical trends and experiences. Positive change in currency rate reflects a weaker peso against foreign currency.

The Company computes for the percentages of changes in exchange rates for the foreign currency-denominated accounts by comparing the year-end closing rates or existing foreign currency exchange rates with the forward foreign currency exchange rates three months before and after financial reporting date. The Company assumes the trend for the six months period to be its exposure on foreign currency fluctuations.

Credit Risk

The Company is exposed to credit risk from operational and certain of its financing activities. On the Company's credit risk arising from operating activities, the Company only extends credit to recognized and accredited third parties. The Company implements a pay before broadcast policy to new customers. In addition, receivable balances are monitored on an ongoing basis. Such determination takes into consideration the age of the receivable and the current solvency of the individual accounts.

With regard to the Company's financing activities, as a general rule, the Company transacts these activities with counterparties that have a long credit history in the market and an outstanding relationship with the Company. The policy of the Company is to have the BOD accredit these banks and/or financial institutions before any of these financing activities take place.

With respect to credit risk arising from the financial assets of the Company, exposure to credit risk arises from default of the counterparty.

There is no requirement for collateral over trade receivables since the Company trades only with recognized and accredited counterparties.

The maximum exposure to credit risk is partly represented by the carrying amounts of the financial assets that are reported in the Parent Company statements of financial position.

Credit Risk Exposures. The table below shows the maximum exposure to on- and off-balance sheet credit risk exposures of the Company, without considering the effects of collateral, credit enhancements and other credit risk mitigation techniques as of December 31:

	2021	2020
Financial assets at amortized cost:		_
Cash and cash equivalents (excluding		
cash on hand)	₽ 112,712	₽605,791
Trade and other receivables (excluding advances		
subject to liquidation)	18,902,750	19,398,412
Deposits	117,752	130,621
Financial assets at FVOCI	37,754	35,104
	₽119,170,968	₽20,169,928

Credit Quality per Class of Financial Asset. The credit quality of financial assets is being managed by the Company using internal credit ratings. The tables in the next page show the credit quality by class of financial assets based on the Company's credit rating system as of December 31.



Neither Past Due nor Impaired Past Due but Moderate Low not Impaired Impaired Total Financial assets at amortized cost Cash and cash equivalents: ₽112,712 ₽112,712 Cash in banks Trade and other receivables: Trade receivables 846,390 275,986 4,858 950,389 41,883 2,119,506 Nontrade receivables* 140,093 99,163 807,694 1,566,476 85,919 433,607 Due from related parties 5,567,567 9,649,201 15,216,768 Deposits 117,752 117,752 Financial assets at FVOCI 37,754 37,754

₽5,942,716

₽90,777

₱1,758,083 ₱10,124,691

₽19,170,968

₽1,254,701

^{*}Excluding advances subject to liquidation

				2020		
	Neither	Neither Past Due nor Impaired				
	High	Moderate	Low	not Impaired	Impaired	Total
Financial assets at amortized cost:						
Cash and cash equivalents:						
Cash in banks	₽399,267	₽-	₽-	₽-	₽-	₽399,267
Cash equivalents	206,524	_	_	_	_	206,524
Short-term investments	_	_	_	_	_	_
Trade and other receivables:						
Trade receivables	300,772	96,725	2,336	1,832,509	47,805	2,280,147
Nontrade receivables*	43,712	24,788	26,809	775,158	437,625	1,308,092
Due from related parties	_	6,160,972	_	_	9,649,201	15,810,173
Deposits	130,621	_	_	_	_	130,621
Financial assets at FVOCI	35,104	_	_	_	_	35,104
<u> </u>	₽1.116.000	₽6.282.485	₽29.145	₽2.607.667	₽10.134.631	₽20.169.928

^{*}Excluding advances subject to liquidation

The credit quality of the financial assets was determined as follows:

High Credit Quality

This includes deposits or placements to counterparties with good credit rating or bank standing. For receivables, this covers, as of financial reporting date, accounts of good paying customers, with good credit standing and with no history of account treatment for a defined period.

Moderate Credit Quality

For receivables, this covers accounts of standard paying customers, those whose payments are within the credit term, and new customers for which sufficient credit history has not been established.

Low Credit Quality

For receivables, this covers accounts of slow paying customers and those whose payments are received upon demand at financial reporting date.

Trade Receivables

These represent amounts collectible from advertising agencies, advertisers or trade customers mainly arising from the sale of airtime business.

Nontrade Receivables

These represent claims, arising from sources other than the sale of airtime that are reasonably expected to be realized in cash.



The following table below shows the aging analysis of past due but not impaired receivables per class that the Company held as of December 31. A financial asset is past due when a counterparty has failed to make a payment when contractually due.

			20	21		
	Neither	Neither Past Due but				
	Past	not Imp	not Impaired			
	Due nor	Less than	30 Days	_		
	Impaired	30 Days	and Over	Impaired	Allowance	Total
Trade receivables	₽1,127,234	₽244,107	₽706,282	₽41,883	(₽41,883)	₽2,077,623
Nontrade receivables*	325,175	17,023	790,671	433,607	(433,607)	1,132,869
Due from related parties	_	5,567,567	_	9,649,201	(9,649,201)	5,567,567
	₽1,452,409	₽5,828,697	₽1,496,953	₽10,124,691	(10,124,691)	₽8,778,059

^{*}Excluding advances subject to liquidation

	2020							
	Neither	Past D	ue but					
	Past	not Imp	paired	_				
	Due nor	Less than 30	30 Days					
	Impaired	Days	and Over	Impaired	Allowance	Total		
Trade receivables	₽399,833	₽123,327	₽1,709,182	₽47,805	(P 47,805)	₱2,232,342		
Nontrade receivables*	95,309	112,452	662,706	437,625	(437,625)	870,467		
Due from related parties	_	6,160,972	_	9,649,201	(9,649,201)	6,160,972		
	₽495,142	₽6,396,751	₽2,371,888	₱10,134,631	(P 10,134,631)	₽9,263,781		

^{*}Excluding advances subject to liquidation

Set out below is the information about the credit risk exposure on the Company's trade, nontrade receivables and due from related parties using a provision matrix

As of December 31, 2021:

Trade receivables:

	Days Past Due					
	Current	0-30 Days	31-60 Days	61-90 Days	Over 90 Days	Total
Expected credit loss rate Estimated total gross carrying amount at	0.32%	2.22%	5.79%	10.10%	7.71%	1.98%
default	₽1,357,829	₽380,665	₽66,259	₽43,277	₽271,476	₽2,119,506
Expected credit loss	4,304	8,437	3,834	4,370	20,937	41,883
	₽1,353,525	₽372,228	₽62,424	₽38,908	₽250,539	₽2,077,623

Nontrade receivables and due from related parties*

	Days Past Due					
	Current	0-30 Days	31-60 Days	61-90 Days	Over 90 Days	Total
Expected credit loss rate Estimated total gross carrying amount at	0.32%	2.22%	5.79%	10.10%	7.71%	1.98%
default	₽13,328	₽36,879	₽7,691	₽10,674	₽16,714,672	₽16,783,244
Expected credit loss	134	402	149	348	10,081,774	10,082,808
	₽13,194	₽36,477	₽7,542	₽10,325	₽ 6,632,897	₽6,700,436

^{*}Excluding advances subject to liquidation



As of December 31, 2020:

Trade receivables:

	Current	0-30 Days	31-60 Days	61-90 Days	Over 90 Days	Total
Expected credit loss rate	0.13%	0.62%	2.99%	7.71%	2.88%	2.10%
Estimated total gross carrying amount at						
default	₽ 689,268	₽21,060	₽26,950	₽33,336	₽1,509,533	₹2,280,147
Expected credit loss	896	131	806	2,570	43,402	47,805
	₽688,372	₽20,929	₽26,144	₽30,766	₽1,466,131	₽2,232,342

Nontrade receivables and due from related parties*

	Current	0-30 Days	31-60 Days	61-90 Days	Over 90 Days	Total
Expected Credit Loss rate	0.60%	1.62%	2.52%	5.34%	61.95%	61.18%
Estimated total gross carrying amount at						
default	₽133,121	₽43,618	₽9,340	₽25,464	₽16,276,721	₽16,488,265
Expected credit loss	802	707	235	1,360	10,083,723	10,086,826
	₽132,319	₽42,912	₽9,105	₽24,104	₽6,192,999	₽6,401,439

^{*}Excluding advances subject to liquidation

Based on the cash flow projection, past due receivables are expected to be collected within 2022.

Liquidity Risk

The Company seeks to manage its funds through cash planning on a weekly basis. This undertaking specifically considers the maturity of both the financial investments and financial assets and projected operational disbursements. As part of its liquidity risk management, the Company regularly evaluates its projected and actual cash flows. As a general rule, cash balance should not go below roughly two months of operational exigencies amidst occasional fluctuation of cash inflows.

It is the Company's objective to maintain a balance between continuity of funding and flexibility through the use of bank credit and investment facilities. As such, the Company continuously assesses conditions in the financial markets for opportunities to pursue fund raising activities such as the \$\frac{9}{2}6\$ billion bond issuance in 2014 and refinancing of loans in 2016. Currently, the debt maturity profile of the Company ranges from 0.20 to 9 years. Also, the Company places funds in the money market only when there are surpluses from the Company's requirements. Placements are strictly made based on cash planning assumptions and as much as possible, covers only a short period of time. The Company was not able to comply with certain provisions of the loan agreements as of December 31, 2020 which resulted in the current classification of its interest-bearing loans payable. As of December 31, 2021, the Parent Company has obtained consent and approval from the existing lenders to waive the provisions of the loan agreement requiring the financial covenants up to December 31, 2022. Discussions on how the Company addressed this and the related liquidity risk are in Notes 3 and 16.



The tables below summarize the maturity profile of the Company's financial assets and liabilities based on contractual undiscounted payments.

	2021						
	Within One Year	1 year but less than 2 years	2 years but less than 3 years	3 years to 4 years	More than Four Years	Total	
Cash and cash equivalents	₽158,142	₽-	₽-	₽-	₽-	₽158,142	
Short-term investments		_	_	_	_		
Trade receivables	2,077,623	_	_	_	_	2,077,623	
Nontrade receivables	1,132,869	_	_	_	_	1,132,869	
Due from related parties	5,567,567	_	_	_	-	5,567,567	
	₽8,936,201	₽-	₽-	₽-	₽-	₽8,936,201	
Trade and other payables* Interest-bearing loans and	₽9,457,397	₽-	₽-	₽-	₽-	₽9,457,397	
borrowings**	954,371	235,032	235,020	5,726,315	8,558,890	15,709,628	
Lease liabilities**	13,462	12,972	9,042	6,806	_	42,282	
Obligations for program rights	136,996	165,437	_	_	_	302,433	
	₽10,559,226	₽413,441	₽244,062	₽5,733,121	₽8,558,890	₽ 25,508,740	

^{*}Excluding customers' deposits, accrued taxes and other payables to government agencies

^{**}Including interest

	2020						
	Within One Year	1 year but less than 2 years	2 years but less than 3 years	3 years to 4 years	More than Four Years	Total	
Cash and cash equivalents	₽703,016	₽-	₽-	₽-	₽-	₽703,016	
Short-term investments	_	_	_	_	_	_	
Trade receivables	2,232,342	_	_	_	_	2,232,342	
Nontrade receivables	870,467	_	_	_	_	870,467	
Due from related parties	6,160,972	_	_	_	_	6,160,972	
	₽9,966,797	₽-	₽-	₽-	₽-	₽9,966,797	
Trade and other payables* Interest-bearing loans and	₽8,071,950	₽-	₽-	₽-	₽-	₽8,071,950	
borrowings**	17,253,158	_	_	_	_	17,253,158	
Lease liabilities**	15,525	14,517	10,254	6,051	3,517	49,864	
Obligations for program rights	245,834	367,349	_	_	_	613,183	
	₽25,586,467	₽381,866	₽10,254	₽6,051	₽3,517	₽25,988,155	

^{*}Excluding customers' deposits, accrued taxes and other payables to government agencies

Capital Management

The Company's capital structure pertains to the mix of long-term sources of funds. When the Company expands, it needs capital, and that capital can come from debt or equity.

The primary objective of the Company's capital management is to ensure that it maintains healthy capital ratios and strong credit ratings while viably supporting its business to maximize shareholder value. No changes were made in capital management objectives, policies or processes in 2021 and 2020.

The Company's approach focuses on efficiently allocating internally generated cash for operational requirements and investments to grow the existing business as well as to deliver on its commitment of a regular dividend payout at a maximum of 50% of the previous year's net income. Shortages if any and acquisitions or investments in new business are funded by the incurrence of additional debt largely capped by existing loan covenants on financial ratios.



^{**}Including interest

As evidenced by the quarterly financial certificates that the Company issued to its lenders, all financial ratios are within the required limits all throughout 2021 and 2020, except for the 4th Quarter of 2020 debt service coverage ratio for which the Company has obtained consent and approval from the existing lenders to waive the provisions of the loan agreement requiring the financial covenants for the said period (see Notes 16 and 34).

2021 Financial Ratios	Required	1st Quarter	2nd Quarter	3rd Quarter	4th Quarter
Loan agreement: Debt to equity Debt service coverage ratio	Less than or equal to 2.50	2.68	3.01	3.18	3.35
	Greater than or equal to 1.20	(2.87)	(3.01)	(1.17)	1.85
2020 Financial Ratios	Required	1st Quarter	2nd Quarter	3rd Quarter	4th Quarter
Loan agreement: Debt to equity Debt service coverage ratio	Less than or equal to 2.50	1.58	1.76	1.77	2.44
	Greater than or equal to 1.10	7.76	8.07	3.70	0.91

30. Financial Assets and Financial Liabilities

The following tables set forth the carrying amounts and estimated fair values of Parent Company financial assets and liabilities recognized as at December 31, 2021 and 2020. There are no material unrecognized financial assets and liabilities as at December 31, 2021 and 2020.

			2021		
	Carrying Amount	Fair Value	Level 1	Level 2	Level 3
Financial Asset					_
Financial assets at FVOCI	₽37,754	₽37,754	₽-	₽37,754	₽-
Financial Liabilities					
Other financial liabilities at amortized cost:					
Interest-bearing loans and borrowings	₽15,628,343	₽16,953,603	₽-	₽-	₽16,953,603
Obligations for program rights	283,473	289,826	_	289,826	· -
	₽15,911,816	₽17,243,429	₽-	₽289,826	₽16,953,603
			2020		
	Carrying				
	Amount	Fair Value	Level 1	Level 2	Level 3
Financial Asset					
Financial assets at FVOCI	₽35,104	₽35,104	₽-	₽35,104	₽-
Financial Liabilities					
Other financial liabilities at amortized cost:					
Interest-bearing loans and borrowings	₽16,033,608	₽18,652,234	₽–	₽-	₱18,652,234
Obligations for program rights	594,223	613,183	_	613,183	-
o originations for program rights	₽16,627,831	₱19,265,417	₽–	₽ 613,183	₱18,652,234

Fair Value of Financial Instruments

The following methods and assumptions were used to estimate the fair value of each class of financial instrument for which it is practicable to estimate such value:

Cash and Cash Equivalents, Trade and Other Receivables and Trade and Other Payables. Due to the short-term nature of transactions, the fair values of these instruments approximate the carrying amounts as of financial reporting date.

Deposits. These were presented at cost since the timing and amounts of future cash flows cannot be reasonably and reliably estimated. As of December 31, 2021 and 2020, deposits amounted to ₱124.4 million and ₱137.3 million, respectively.



Financial assets at FVOCI. The fair values of publicly-traded instruments were determined by reference to market bid quotes as at financial reporting date. The fair values of the non-listed equity investments have been estimated using a discounted cash flow model. The valuation requires management to make certain assumptions about the model inputs, including forecast cash flows, the discount rate, credit risk and volatility. The probabilities of the various estimates within the range can be reasonably assessed and are used in management's estimate of fair value for these non-listed equity investments.

Interest-bearing Loans and Borrowings. Fair value was computed based on the following:

	Fair Value Assumptions
Term loans	Estimated fair value is based on the discounted value of future
	cash flows using the applicable risk-free rates for similar types of
	loans adjusted for credit risk. The interest rates used to discount
	the future cash flows have ranged from 6.9% to 7.1%.

Obligations for Program Rights. Estimated fair value is based on the discounted value of future cash flows using the applicable risk-free rates for similar types of loans adjusted for credit risk.

There were no transfers between levels in the fair value hierarchy as of December 31, 2021 and 2020.

Offsetting of Financial Assets and Liabilities

There is no offsetting of financial assets and liabilities as of December 31, 2021 and 2020.

31. Notes to Parent Company Statements of Cash Flows

Noncash investing activities pertain to as follows:

- Acquisition of program rights on account amounting ₱242 million in 2020 (nil in 2021).
- Acquisition of right-of-use assets from renewed lease contract amounting ₱10 million in 2021 (nil in 2020).

Changes in liabilities arising from financing activities:

	January 1,		Noncash	December 31,
	2021	Cash flows	changes	2021
Long-term debt	₽16,033,608	(₽442,088)	₽36,823	₽15,628,343
Accrued interest (see Note 14)	159,055	(919,381)	921,403	161,077
Dividends payable (see Note 14)	43,481	_	_	43,481
Lease liabilities	43,056	(18,907)	13,157	37,306
Total liabilities from financing				
activities	₽ 16,279,200	(₽1,380,376)	₽971,383	₽15,870,207
	January 1,		Noncash	December 31,
	2020	Cash flows	changes	2020
Long-term debt	₽20,229,622	(P 4,211,815)	₽15,801	₽16,033,608
Accrued interest (see Note 14)	192,845	(1,067,779)	1,033,989	159,055
Dividends payable (see Note 14)	304,192	(1,000)	(259,711)	43,481
Lease liabilities	171,798	(51,459)	(77,283)	43,056
Total liabilities from financing				_
activities	₽20,898,457	(₱5,332,053)	₽712,796	₽16,279,200



Noncash changes include effect of accrual of dividends and interests and amortization of debt issue costs.

32. Contingent Liabilities and Other Matters

The Company is also subject to periodic examinations by tax authorities and has other legal cases in the ordinary course of business, which are pending in courts or under protest. In consultation with its legal counsel, management believes that the outcome of these examinations and cases are not material to affect the Company's financial position and financial performance.

Disclosure of additional details beyond the present disclosures may seriously prejudice the Company's position. Thus, as allowed by PAS 37, *Provisions, Contingent Liabilities and Contingent Assets*, only general descriptions were provided.

33. Operating Segment Information

The Parent Company's identified reportable segments are consistent with the segment information presented in the Group's consolidated financial statements. The following segment information is consistent with the segments reported to the Executive Committee, which is the Group's Chief Operating Decision Maker (CODM). The Executive Committee monitors operating results of its business segments separately for the purpose of making decisions about resource allocation and performance assessment. Segment performance is evaluated based on operating profit or loss and is measured consistently with operating profit and loss presented in the consolidated financial statements.

The segment information provided in the succeeding section are based on consolidated balances; adjustments are presented to reconcile the information with the balances reported in the Parent Company financial statements.

Business Segments

For management purposes, the Company is organized into two business activities – Content Production and Distribution and Cable and Broadband. This segmentation is the basis upon which the Company reports its primary segment information.

- Content production and distribution comprise entertainment, news and current affairs, global operations, film and music production, cable channels, publishing, content distribution through digital platforms, and live events and concerts. This consists of local and global content creation and distribution through television and radio broadcasting.
- Cable and Broadband includes cable television and broadband services in Metro Manila and in certain provincial areas in the Philippines.

Geographical Segments

The Company operates in three major geographical areas namely, the Philippines, United States and Other Countries. In the Philippines, its home country, the Company is involved in content production and distribution and pay TV. In the United States and in other locations (which include Middle East, Europe, Australia, Canada and Japan), the Company operates its cable and satellite operations to bring its produced content outside the Philippines.

The Company does not have revenue from transactions with a single external customer amounting to 10% or more of the Company's revenues.



Inter-segment Transactions

Segment revenue, segment expenses and operating results include transfers among business segments and among geographical segments. The transfers are accounted for at competitive market prices charged to unrelated customers for similar services. Such transfers are eliminated upon consolidation.

The Executive Committee, the Company's chief operating decision maker, monitors operating results of its business segments separately for the purpose of making decisions about resource allocation and performance assessment. Segment performance is evaluated based on operating profit or loss and is measured consistently with operating profit and loss in the consolidated financial statements.

On a consolidated basis, the Company's performance is evaluated based on consolidated net income for the year, earnings before interest, taxes and depreciation and amortization (EBITDA) and EBITDA margin. EBITDA margin pertains to EBITDA divided by gross revenues.

EBITDA and EBITDA margin are non-PFRSs measures.

The following table shows the reconciliation of the consolidated EBITDA to consolidated net income:

	Years Ended December 31					
	2021	2020	2019			
Consolidated EBITDA	₽552,637	(₱6,240,828)	₽9,153,763			
Depreciation and amortization	(3,425,454)	(3,591,768)	(3,717,944)			
Amortization of intangible assets**	(1,167,705)	(1,340,496)	(1,451,179)			
Impairment loss	(1,000,713)	(1,305,294)	(3,364,907)			
Finance costs*	(436,222)	(1,201,260)	(1,530,032)			
Interest income	(201,441)	201,101	560,421			
Provision for income tax	8,515	(52,271)	(2,295,269)			
Consolidated net income	(₽5,670,383)	(₱13,530,816)	(₱2,645,147)			

^{*}Excluding bank service charges



^{**}Excluding amortization of movie in-process and filmed entertainment and story, video and publication and record master

Business Segment Data
The following tables present revenue and income information and certain asset and liability information regarding business segments for the years ended December 31:

	Content Production and Distribution		Cable and Broadband		Reconciliations/Adjustments		Parent Company Balances	
	2021	2020	2021	2020	2021	2020	2021	2020
Revenue								
External sales	₽9,808,028	₽12,257,547	₽8,482,817	₽9,603,622	(¥12,114,365)	(P 14,338,336)	₽6,176,480	₽7,522,833
Inter-segment sales	1,460,748	2,511,745	· · · -		(1,431,678)	(2,491,521)	29,070	20,224
Revenue deductions	(465,641)	(768,178)	_	_	459,604	652,679	(6,037)	(115,499)
Total revenue	₽10,803,135	₽14,001,114	₽8,482,817	₽9,603,622	(P 13,086,439)	(P 16,177,178)	₽6,199,513	₽7,427,558
Results								
Operating results	(P 6,574,611)	(\P14,927,002)	₽194.403	₽39,785	₽860,258	₱3,125,611	(P 5,519,950)	(\P11,761,606)
Finance costs	(979,098)	(1,193,658)	(236,561)	(271,609)	275,609	399,315	(940,050)	(1,065,952)
Foreign exchange gains (losses) - net	(218,474)	(278,531)	(12,648)	(87,211)	(408,661)	833,826	(639,783)	468,084
Interest income	63,028	221,252	3,444	31,541	(5,072)	(59,810)	61,400	192,983
Impairment losses	201,441	1,305,294	_	-	(336,785)	(1,424,007)	(135,344)	(118,713)
Equity in net losses of associates and joint ventures	(9,607)	(1,776,100)	_	_	9,607	1,776,100	· · · ·	
Other income – net	890,170	451,087	390,090	307,368	(590,283)	(237,473)	689,977	520,982
Income tax	46,828	(46,309)	(483,050)	(5,962)	670,716	(105,293)	234,494	(157,564)
Net income	(6,580,323)	(16,243,967)	(₱144,322)	₽13,912	₽475,389	₽4,308,269	(₱6,249,256)	(P 11,921,786)
Assets and Liabilities								
Operating assets	₽29,612,345	₽35,457,299	₽23,850,193	₽24,478,669	(¥32,188,014)	(₱35,011,710)	₽21,274,524	₽24,924,258
Noncurrent assets held for sale	173,490	1 55,457,277	1 23,030,175	1 24,470,007	(132,100,014)	(133,011,710)	173,490	1 24,724,230
Investments in associates and joint ventures	15,801,696	15,957,614	1,562	1,562	(1,707,608)	(1,816,357)	14,095,650	14,142,819
Deferred tax assets – net	539,178	433,848	558,772	1,315,992	(1,062,337)	(1,749,840)	35,613	- 1,1,2,017
Total assets	₽46,126,709	₽51,848,761	₽24,410,527	₽25,796,223	(P 34,957,959)	(₱38,577,907)	₽35,579,277	₽39,067,077
Total dissers	1 10,120,709	131,010,701	121,110,027	123,770,223	(101,757,757)	(130,377,307)	100,017,211	137,007,077
Operating liabilities	₽15,090,327	₽14,881,646	₽6,742,944	₽6,710,426	(P 4,568,445)	(₱7,742,608)	₽17,264,826	₱13,849,465
Contract liabilities	123,837	64,392	642,105	692,484	(706,819)	(741,478)	59,123	15,398
Interest-bearing loans and borrowings	15,628,343	16,033,608	4,897,514	5,996,202	(4,897,514)	(5,996,202)	15,628,343	16,033,608
Deferred tax liability	249,762	474,371	_	_	_	_	249,762	474,371
Lease liabilities	76,999	173,468	561,162	777,616	(600,855)	(908,028)	37,306	43,056
Total liabilities	₽31,169,268	₽31,627,485	₽12,843,725	₽14,176,728	(₱10,773,633)	(₱15,388,316)	₽33,239,360	₱30,415,898
Other Segment Information								
Capital expenditures:								
Property and equipment	₽404,892	₽1,101,867	₽3,132,446	₱3,233,871	(P 3,468,191)	(₱3,778,239)	₽69,147	₽557,499
Intangible assets	183,992	967.086	160,914	51,935	(147,237)	(715,388)	197,669	303,633
Depreciation and amortization	2,702,764	5,189,742	2,065,325	1,979,908	(2,859,998)	(4,869,736)	1,908,091	2,299,914
Noncash expenses other than	=,. ==,,	-,,	-,,	-, ,- 00	(=,===,==0)	(.,,)	-,,	-,,
depreciation and amortization	348,769	372,862	119,854	786,670	(455,749)	(1,143,731)	12,874	15,801



Geographical Segment Data
The following tables present revenue and expenditure and certain asset information regarding geographical segments for the years ended December 31:

	I	Philippines	Ur	nited States		Others	Reconciliation	ns/Adjustments	Parent Con	npany Balances
	2021	2020	2021	2020	2021	2020	2021	2020	2021	2020
Revenue										
External sales	₽14,827,461	₽17,961,491	₽2,347,178	₽2,340,949	₽1,116,206	₽1,558,729	(₱12,114,365)	(P 14,338,336)	₽6,176,480	₽7,522,833
Inter-segment sales	1,460,748	2,511,745	-	_		_	(1,431,678)	(2,491,521)	29,070	20,224
Revenue deductions	(465,641)	(768, 178)	_	_		-	459,604	652,679	(6,037)	(115,499)
Total revenue	₽15,822,568	₱19,705,058	₽2,347,178	₽2,340,949	₽1,116,206	₽1,558,729	(₱13,086,439)	(₱16,177,178)	₽6,199,513	₽7,427,558
Assets										
Operating assets	₽ 46,707,139	₽54,268,951	₽2,098,564	₽1,511,933	₽4,621,363	₽4,101,334	(\P32,188,014)	(\$P35,011,710)	₽21,239,052	₱24,870,508
Noncurrent assets held for sale	173,490	· · · -	_	-	· · · -				173,490	
Contract assets	35,472	53,750	-	_		_		_	35,472	53,750
Investments in associates and joint ventures	15,803,258	15,959,176		-		-	(1,707,608)	(1,816,357)	14,095,650	14,142,819
Deferred tax assets - net	939,361	1,585,052	144,789	143,880	13,800	20,908	(1,062,337)	(1,749,840)	35,613	_
Total assets	₽63,658,720	₽70,281,877	₽2,243,353	₽1,655,813	₽4,635,163	₽4,122,242	(P 34,957,959)	(₱38,577,907)	₽35,579,277	₽39,067,077
Liabilities										
	₽17.855.687	₽17,505,656	₽942,048	₽451,536	₽3,035,536	₽3,634,881	(DC 540 207)	(P 7,742,608)	₽15,292,884	₽13,849,465
Operating liabilities Contract liabilities	765,942	756,876	¥942,048	*	¥3,035,530 _		(¥6,540,387) 1,265,123	(741,478)	2,031,065	15,398
Interest-bearing loans and borrowings	20,525,857	22,029,810	_	_	_	_	(4,897,514)	(5,996,202)	15,628,343	16,033,608
Deferred tax liability	249,762	474,371	_	_	_	_	(4,057,314)	(3,990,202)	249,762	474,371
Lease liabilities	632,608	943,944	3,497	6,995	2,056	145	(600,855)	(908,028)	37,306	43,056
Total liabilities	₽40,029,856	₽41,710,657	₽945,545	₽458,531	₽3,037,592	₽3,635,026	(₱10,773,633)	(₱15,388,315)	₽33,239,360	₽30,415,898
Total naunities	170,027,030	1-11,/10,03/	F773,373	1730,331	F3,037,372	F3,033,020	(F10,773,033)	(F13,366,313)	F33,237,300	1-30,413,676
Other Segment Information										
Capital expenditures:										
Property and equipment	₽3,503,325	₽4,331,634	₽23,671	₽3,430	₽10,342	₽674	(P 3,468,191)	(₱3,778,239)	₽ 69,147	₽557,499
Intangible assets	344,906	1,019,021	´ -		´ -	_	(147,237)	(715,388)	197,669	303,633



34. EPS Computation

Basic EPS amounts are calculated by dividing the net income (loss) of the Company for the period attributable to common shareholders by the weighted average number of common shares outstanding (net of treasury shares and PDRs) during the period.

The following table presents information necessary to calculate EPS:

	Years Ended December 31		
	2021	2020	
Net loss	(₽6,249,256)	(₱11,921,786)	
Dividends on preferred shares	(4,000)	(4,000)	
Net income attributable to common equity			
holders of the Company (a)	(₽6,253,256)	(₽11,925,786)	
Weighted average number of shares outstanding (b)	822,972	822,972	
Basic/diluted EPS (a/b)	(₽7.598)	(₱14.491)	

The Company has no dilutive potential common shares outstanding, therefore basic EPS is the same as diluted EPS.

35. Other Matters and Events after Reporting Period

COVID-19 Outbreak

The COVID-19 not only affected the health of people but also had severe effects to the economy and various businesses. The pandemic has affected the Company in terms of economic and social aspects and work from home set up brought about by the government-imposed lockdown and alert levels in the country.

Refer to Notes 1 and Note 3 for additional discussions of how management considered the impact of COVID-19 to certain financial statement accounts.

Events after Reporting Period

On January 20, 2022, the Board approved the sale of its treasury shares and PDRs held by ABS-CBN, to interested qualified institutional buyers. On January 21, 2022, a block sale of 21,322,561 ABS-CBN common shares and 11,507,379 PDRs was completed at a price of P15.23 for each common share and for each PDR. The purchaser for the common shares and PDRs was ABS-CBN's principal shareholder, Lopez, Inc. at a total purchase price of \$\mathbb{P}500\$ million.

36. Supplementary Information Required Under Revenue Regulations (RR) No. 15-2010

Below is the additional information required by RR No. 15-2010. This information is presented for purposes of filing with the Bureau of Internal Revenue (BIR) and is not a required part of the basic financial statements. All values are rounded to the nearest peso.

VAT

The Company's sales are subject to output VAT while its importations and purchases from other VAT-registered individuals or corporations are subject to input VAT. The VAT rate is 12.0%.



a. Net sales/receipts and output VAT declared in the Company's VAT returns in 2021:

	Net Sales/Receipts	Output VAT
Taxable sales:		
Airtime revenue	₽3,955,200,608	₽474,624,073
Other revenue	2,048,617,446	245,834,214
	6,003,818,054	720,458,287
Zero-rated sales:		_
Airtime revenue	145,754,650	_
Other revenue	2,537,316,227	_
	2,683,070,877	_
	₽8,686,888,931	₽720,458,287

The Company's airtime revenue and other revenue are based on actual collections received, hence, may not be the same as the amount reported in the Parent Company statement of income.

The Company has zero-rated sales pursuant to Section 108 (B) of the National Internal Revenue Code.

The Output VAT paid in cash in 2021 amounted to ₱100 million.

b. Input VAT in 2021:

Balance at January 1	₽205,902,846
Current year's domestic purchases/payments or importations for:	
Capital goods subject to amortization	884,857
Services lodged under cost of goods sold	203,054,237
Services lodged under other accounts	273,827,000
Input VAT closed to/applied against Output VAT and other	
adjustments	(670,760,264)
Balance at December 31	₽12,908,676

Taxes and Licenses

Taxes and licenses, local and national, include real estate taxes, licenses and permit fees in 2021.

Included in production costs and general and administrative expenses:

Local business and franchise taxes	₽134,949,007
Licenses, registration fees and others	70,688,972
Fringe benefit taxes	34,934,013
Real estate taxes	33,805,854
	₽274,377,846

Withholding Taxes in 2021

Withholding taxes on compensation and benefits	₱407,911,269
Expanded withholding taxes	241,672,655
Final withholding taxes	22,467,963
	₽672,051,887



<u>Tax Assessments</u>
The Company has an ongoing tax assessment. The Company filed a protest against the tax assessment and submitted to the BIR reconciliation statements and supporting documents.

Tax Cases

The Company has no outstanding tax cases in any other court or bodies outside of the BIR as of December 31, 2021.

